



Nice Gate&Door

Catalogue 2019/20

Why Nice

Hi-Speed range

Systems for swing gates

Systems for sliding gates

115

Barrier gate operator systems

135

Systems for garage and industrial doors

169

Control systems

211

Accessories

Control units

256

Installation diagrams

272

Compatibility guide for automation systems

276

Product code alphabetical index



Marina Bay Sands Hotel


Singapore

Control systems for interior blind and curtain automation.

Münchner Stadtbibliothek

Laim, Munich, Germany

Automation of external roller blinds and awnings.





Residential Complex

Aosta, Italy

Automation of swing gates and garage doors.

Nice, we make the extraordinary ordinary

Our aim is to let people live in a world without barriers, that makes the Nice Group the ideal partner to implement all types of project: residential, commercial, hotels and other public spaces such as schools, hospitals and medical centres. Unique solutions combining technology, innovation, quality and design, able to make even the smallest of gestures extraordinary.

Systems for the automation and control of gates, garage doors, road barriers, blinds, shutters, lighting and alarm systems are now integrated and can be managed by smart and intuitive interfaces: practical, functional and elegant solutions for an extraordinary way to live every space to its fullest potential.

Designers, architects, engineers and contractors can find in The Nice Group their privileged partner, which provides comprehensive support throughout the realisation of any project, from design to installation.

Nice means the simplest integration, the most elegant design and the most advanced electronics.

www.niceforyou.com



Why Nice

Innovation

Nice is investing in innovation, experimenting pioneering technologies like the Mixed Reality, to simplify professionals' everyday work. Guided interactive procedures, virtual manipulation of objects and remote assistance simplify installation and maintenance.



Safety

A wide range of accessories with a minimalist, modern and discrete design, featuring BlueBUS or all-wireless technology to guarantee the maximum safety in residential, industrial and public contexts.

Versatility

Nice Tag System, miniaturized transmitters and control units: disappearing inside the standard wall plates, they're ideal for restorations and upgrades of existing systems, to control home automations without the need to replace the existing system or performing masonry work.



Fewer worries and more safety with Yubii

Yubii is the new Nice ecosystem that lets automations communicate not only with each other, but also with you through bidirectional remote controls.

Yubii resolves your every doubt

The new remote controls provide you with information on the status of your automations by LEDs, sounds or slight vibrations, so you can know at any moment if the garage and gates are open or closed, or if the blinds and rolling shutters are raised or lowered.

Yubii keeps you informed

With the new remote controls, lights, sounds or vibrations let you know immediately if the automation has received your command correctly, so you don't need to get up and check for yourself.

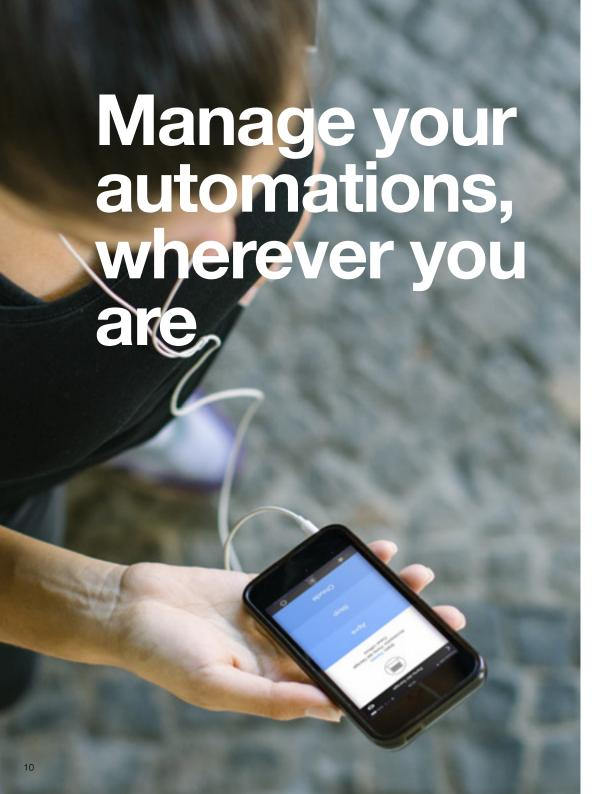
Yubii helps you live better

Having your home under control at all times has never been easier and more convenient, because all the answers to your doubts are at your fingertips, or rather, in the bidirectional remote controls and the MyNice Welcome App.

Yubii.niceforyou.com







The MyNice Welcome App lets you control the movement and status of your automations by smartphone, even remotely.

Nice makes your life easier because ...

Through the small Core hub, you can manage all your automations, including blinds, awnings, rolling shutters, garage doors, gates, lights, and make them interact, creating **personalised scenarios** and setting actions for set times and days.

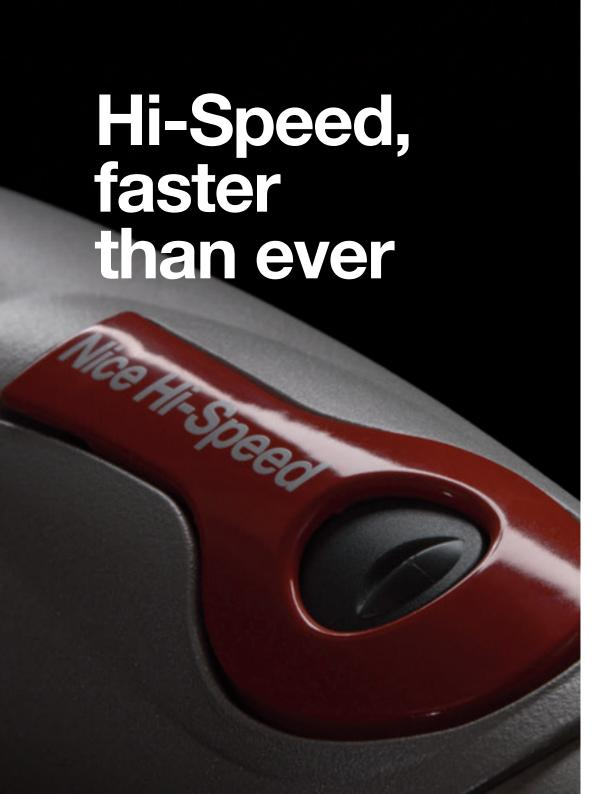
Thanks to integration between the **MyNice sensors** and the **Core** interface, you can also receive notifications on your smartphone and **keep up-to-date on what is happening at home**. For example, if the sensors detect the risk of flooding or the start of a fire, the water or electricity supply will be shut off immediately.

On page 172 you can find all information on Core and the MyNice Welcome App.

The MyNice Welcome App also lets you control Nice automations for gates and garage doors through the IT4WiFi interface.

The IT4WiFi is compatible with the HomeKit, so you can also control your garage door through **Apple's Home App** and create personalised scenarios with the other HomeKit devices connected, exploiting the **geolocation** functions and **voice commands via Siri**.

Find out all about the IT4WiFi on page 174.



High-speed 24 V motors for the automation of sliding and swing gates and garage doors.

The perfect answer where rapid manoeuvres are required, ensuring the shortest standing time and the maximum safety. A complete range responding to all installation needs.

Thanks to the advanced control units and the sensors for sensitive edges making the obstacle detection technology even more precise, **Hi-Speed systems are synonym to reliability, security and comfort.**

Nice Centre R&D and labs

Nice is always on the lookout for innovative solutions which don't exist. Yet.

Nice has made significant investments to guarantee maximum quality standards, going beyond mere compliance with directives and regulations, to focus on continuous product improvement through high-tech procedures and experimentation, together with an innovative approach to open integration.


Every day in our laboratories we test our products painstakingly and precisely using cutting-edge technical procedures and the most innovative instruments in order to guarantee safety, quality, reliability and durability over time.

The Nice quality system complies with the internationally recognised ISO 9001, standard, while our laboratory conforms to the strict quality requirements of EN 17025 for test laboratories.

Nice CE certified products comply with European Directives and the leading internationally recognized standards.

Nice laboratories have been certified by outside certification bodies, attesting to their technical expertise and conformity to carry out testing to meet the needs of the numerous products manufactured by the Nice group:

- LCIE (France)
- IMQ (Italy)
- CTC Advanced (Germany)
- Intertek (Sweden)
- UL (USA)







Guarantee

Nice control devices and automations for gates, garage doors, industrial doors and barriers are controlled and tested to give you a long-term guarantee: 3 years from the production date indicated on each product.

Better service, closer to you

Nice provides you, the professional, with a complete range of solutions designed to enhance your offer to the customer and to simplify installation and programming of all automation systems, from the simplest to the most sophisticated.

Technology, reliability and service.



Tools

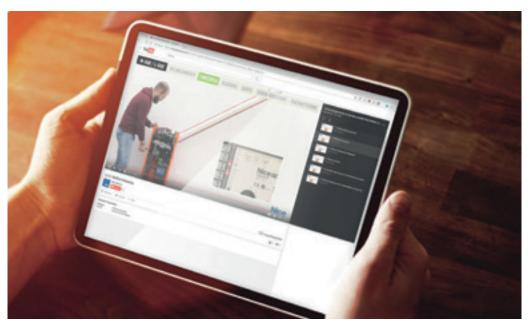
Nice presents the **Pro-View**, the new programming tool that simplifies configuration and maintenance and lets you programme the automations remotely.





Training

Nice offers a packed programme of **training courses on products, sales techniques, installation and programming**, to provide a complete professional training.



After-sales service

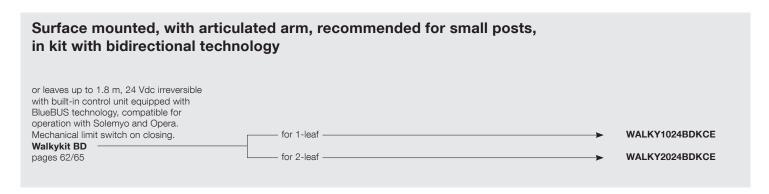
Nice guarantees **efficient and prompt service**, **even online**, **on the Niceforyou.com website**, with contents dedicated both to the professional and to the end user.

- Section dedicated to **installation and programming tutorial videos**, with the **answers to the most frequently asked questions**.
- Section where you can download instruction manuals, quick guides, catalogues and brochures.
- A form you can use to ask for the **updated software or firmware** of any programmer or control unit.



Guide to reading the catalogue

- 1. If you know the name of the product you can quickly find it out in the index on page 3;
- **2.** If you know the part number but not the product name, go to pages 276/285 for the alphabetical list of part numbers;
- **3.** If you don't know the product name or part number, look up the desired application in the index; the first few pages in each section feature a **simple selection guide** that helps identify the model of motor with the most suitable characteristics for your automation needs.



If you are looking to customise your automation system, refer to the installation diagrams on pages 256/271 and to the compatibility table on pages 272/275 to choose the most suitable electronics for each motor.









Hi-Speed systems

For swing gates, sliding gates and garage doors

For swing gates, surface mounted

- 20. Toona HS
- 22. Wingo HS
- 24. Titan HS

For swing gates, surface mounted, with articulated arm

26. Hyke HS

For swing gates, underground installation

- 28. M-Fab HS
- 30. L-Fab HS

For residential and industrial sliding gates

- 32. Robus HS
- 34. Run HS

For garage doors

36. Spykit 650 HS BD





Toona HS

For rapid operation of swing gates with leafs of up to 5 m or 400 kg (TO5024HS) and up to 6 m or **1450 Kg** (TO6024HS)

Ideal for residential and industrial applications.

surface mounted, with magnetic encoder.



Quick manoeuvres: 90° opening in about 16* seconds with TO5024HS and about 30* seconds with TO6024HS.

24 Vdc, electromechanical gear motor,

uminium shells with polyester paint finish; more resistant to atmospheric agents. Internal moving parts completely in steel, light alloys and

Reliable: the magnetic encoder ensures the safeguard

of set values over time and precise obstacle detection.

Silent: patented layout of internal parts and lead nut in

Sturdy: thanks to the housing, made up of two tough al-

technopolymers.

Generously sized and practical connection compartment: rapid and easy access from above to internal parts located in the upper section of the motor.

Simple installation and maintenance: with built-in

Wholly compatible with the Moby series: same dimensions and fixing brackets.

Moonclever MC824H control unit:


- simple programming, by means of a single key;
- · automatic memorization of limit switches on opening and closing with self-learning function;
- · automatic fault diagnostics;
- · programming of pause time;
- · pedestrian pass door;
- deceleration on opening and closing;
- obstacle detection with dual technology;
- operation in event of power failure by means of optional rechargeable batteries (PS324);
- provision for connection of latest generation resistive sensitive edges.
- Considering standard installation, excluding acceleration and deceleration.

Nice **BiDirectional products** indicate the status of the automations and confirm correct reception of the command.

Discover the complete range of BiDirectional products on page 176.

Yubii is the new Nice ecosystem that connects all the automations in the home.

Discover all the benefits of the Yubii system on page 170.





CORE Nice Wi-Fi-Radio Gateway.

Pc./Pack 1



IBT4N

Interface for connecting the O-View programming unit.

Pc./Pack 1



IT4WIFI

Smart Wi-fi interface to manage gates and garage doors by smart-phone (*).

Pc./Pack 1



PS324

24 V battery with integrated battery charger.

Pc./Pack 1



PLA10

Vertical 12 V electric lock (required for gates longer than 3 m).

Pc./Pack 1



PLA11

Horizontal 12 V electric lock (required for gates longer than 3 m).

Pc./Pack 1



TS

Signboard.

Pc./Pack 1



SOLEMYO KIT

The solar power to automate gates, garage doors or barrier gates.

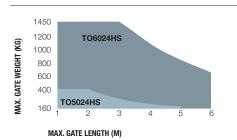
See page 229.

TECHNICAL SPECIFICATIONS

Code	Description	Pack/Pallet
T05024HS	Irreversible, 24 Vdc, fast, with magnetic encoder, mechanical stop on opening and closing	20
T06024HS	Irreversible, 24 Vdc, fast, with magnetic encoder, mechanical stop on opening and closing	20

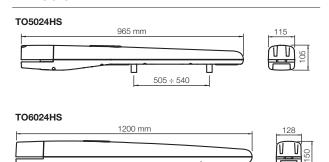
Code	T05024HS	T06024HS
ELECTRICAL DATA		
Power supply (Vdc)	24	
Absorption (A)	5	
Power (W)	12	0
PERFORMANCE DATA		
Speed (m/s)	>> 0,025 <<	>> 0,016 <<
Force (N)	1800	2200
Work cycle (cycles/hour)	95	41
DIMENSIONAL AND GENERAL DATA		
Protection level (IP)	44	
Working temp. (°C Min/Max)	-20 ÷	+50
Dimensions (mm)	965x115x105 h	1200x128x150 h
Weight (kg)	7,5	15

UTILISATION LIMITS



The shape, the height of the gate and the weather conditions can considerably reduce the values shown in the graph to the side. $\frac{1}{2} \int_{-\infty}^{\infty} \frac{1}{2} \left(\frac{1}{2} \int_{-\infty}^{\infty} \frac{1}{2$

DIMENSIONS



584

Use in windy areas 230 Vac models.

COMPATIBILITY TABLE WITH CONTROL SYSTEMS AND ACCESSORIES

		CO	ntrol	unit/	recei	ver			1	rans	mitte	r						ph	otoce	ells					flas	hing	light
Code	MC200 / Built-in*	MC800 / OXI / OXIBD / OXILR	DPRO500 / OXI / OXIBD / OXILR	DPR0924 / 0XI / 0XIBD / 0XILR	MC424L / Built-in* / OXI / OXIBD / OXILR	MC824H / OXI / OXIBD / OXILR	MC824HR / OXI / OXIBD / OXILR	ERA INTI	ERA ONE	ERA ONE BD	ERA ONE LR	ERA FLOR	NICEWAY	EPS	EPM	EPL	EPSB	EPMB	EPLB	ЕРМОМ	F210	FT210	F210B	FT210B	ELAC	ELDC	WLT
T05024HS						•		•	•	•	•	•	•				•	•	•	•			•			•	•
T06024HS						•		•	•	•	•	•	•				•	•	•	•			•			•	•

^{*} Radio receiver incompatible with Opera system

^{*} Not compatible with the Solemyo kit and PS324

Nice BiDi Yubii SOLEMYO OPERA BLUEBUS

Wingo HS

For hi-speed automation of swing gates with leaves up to 3 m or 200 Kg

Ideal for residential applications.

24 Vdc, electromechanical gear motor, surface mounted, with magnetic encoder.



Reliable: the magnetic encoder ensures the safeguard of set values over time and precise obstacle detection.

Silent: patented layout of internal parts, fewer moving parts.

Easy to install: after the gear motor has been assembled, all electrical connections are made from above.

Pre-assembled travel stops on opening.


Moonclever MC824H control unit:

- simple programming, by means of a single key;
- automatic memorization of limit switches on opening and closing with self-learning function;
- · automatic fault diagnostics;
- programming of pause time;
- pedestrian pass door;
- · deceleration on opening and closing;
- obstacle detection with dual technology;
- operation in event of power failure by means of optional rechargeable batteries (PS324);
- provision for connection of latest generation resistive sensitive edges.
- Considering standard installation, excluding acceleration and deceleration.

Nice **BiDirectional products** indicate the status of the automations and confirm correct reception of the command.

Discover the complete range of BiDirectional products on page 176.

Yubii is the new Nice ecosystem that connects all the automations in the home. Discover all the benefits of the Yubii system on page 170.





CORE Nice Wi-Fi-Radio Gateway.

Pc./Pack 1



IBT4N

Interface for connecting the O-View programming unit.

Pc./Pack 1



IT4WIFI

Smart Wi-fi interface to manage gates and garage doors by smartphone (*).

Pc./Pack 1



PS324

24 V battery with integrated battery charger.

Pc./Pack 1



PLA14 Screw-adjustable rear bracket.

Pc./Pack 2



PLA15 Screw-adjustable front bracket.

Pc./Pack 2



Vertical 12 V electric lock.

Pc./Pack 1



PLA11

TECHNICAL SPECIFICATIONS

Code	Description	Pack/Pallet
WG3524HS	Irreversible, 24 Vdc, fast, with magnetic encoder, mechanical stop on opening and closing	20

Code	WG3524HS	
ELECTRICAL DATA		
Power supply (Vdc)	24	
Absorption (A)	5	
Power (W)	120	
PERFORMANCE DATA		
Speed (m/s)	>> 0,04 <<	
Force (N)	1500	
Work cycle (cycles/hour)	30	
DIMENSIONAL AND GENERAL DATA		
Protection level (IP)	44	
Working temp. (°C Min/Max)	-20 ÷ +50	
Dimensions (mm)	920x98x95 h	
Weight (kg)	6	

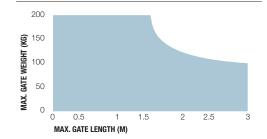
PLA₁₀




Horizontal 12 V electric lock.

Pc./Pack 1

UTILISATION LIMITS



DIMENSIONS





SOLEMYO KIT The solar power to automate gates, garage doors or barrier gates.

See page 229.

COMPATIBILITY TABLE WITH CONTROL SYSTEMS AND ACCESSORIES

		CO	ntrol	unit/	recei	ver			1	rans	mitte	r						ph	otoce	ells					flas	hing l	ight
Code	MC200 / Built-in*	MC800 / 0XI / 0XIBD / 0XILR	DPR0500 / OXI / OXIBD / OXILR	DPR0924 / OXI / OXIBD / OXILR	MC424L / Built-in* / OXI / OXIBD / OXILR	MC824H / OXI / OXIBD / OXILR	MC824HR / OXI / OXIBD / OXILR	ERA INTI	ERA ONE	ERA ONE BD	ERA ONE LR	ERA FLOR	NICEWAY	EPS	ЕРМ	EPL	EPSB	EPMB	EPLB	EPMOW	F210	FT210	F210B	FT210B	ELAC	ELDC	WLT
WG3524HS						•		•	•	•	•	•	•				•	•	•	•			•			•	•

^{*} Radio receiver incompatible with Opera system

^{*} Not compatible with the Solemyo kit and PS324







Titan HS

For rapid operation of swing gates with leafs of up to 3.7 m (TTN3724HS, TTN3724RHS), 6 m (TTN6024HS, TTN6024RHS) or 450 Kg

> Easy access to internal parts in upper section of the motor Practical key release

24 Vdc, electromechanical gear motor, surface mounted, with magnetic encoder.



Quick manoeuvres: 90° opening in about 12* seconds with TTN3724HS and TTN3724RHS or 19* seconds with TTN6024HS and TTN6024RHS. Reliable: the magnetic encoder ensures the safeguard of set values over time and precise obstacle detection.

Easy to install: electrical connections easily accessible from above, thanks to the dedicated access. Fixing brackets are supplied with the motor.

Versatile: the motor can also be installed in the bottom part of the gate leaf, at a distance of at least 110 mm from the ground.

Practical and safe: easy convenient key release located in the top part of the motor, allowing the gate leaves to be opened and closed manually in the event of a blackout.

Models TTN3724HS and TTN6024HS are compatible with the Moonclever MC824H control unit, while models TTN3724RHS and TTN6024RHS are compatible with the MC824HR control unit **:

- simple programming, by means of a single key;
- · automatic memorization of limit switches on opening and closing with self-learning function;
- · automatic fault diagnostics;
- programming of pause time;
- pedestrian pass door;
- deceleration on opening and closing;
- obstacle detection with dual technology:
- operation in event of power failure by means of optional rechargeable batteries (PS324);
- provision for connection of latest generation resistive sensitive edges.
- * Considering standard installation, excluding acceleration and deceleration.
- ** Not compatible with the Solemyo solar power kit.

Nice **BiDirectional products** indicate the status of the automations and confirm correct reception of the command.

Discover the complete range of BiDirectional products on page 176.

Yubii is the new Nice ecosystem that connects all the automations in the home.

Discover all the benefits of the Yubii system on page



CORENice Wi-Fi-Radio Gateway.

Pc./Pack 1



IBT4N

Interface for connecting the O-View programming unit.

Pc./Pack 1



IT4WIFI

Smart Wi-fi interface to manage gates and garage doors by smartphone (*).

Pc./Pack 1



PS324

24 V battery with integrated battery charger.

Pc./Pack 1



PLA₁₀

Vertical 12 V electric lock (required for gates longer than 3 m).

Pc./Pack 1



PLA11

Horizontal 12 V electric lock (required for gates longer than 3 m).

Pc./Pack 1



TS

Signboard.

Pc./Pack 1



SOLEMYO KIT

The solar power to automate gates, garage doors or barrier gates (not compatible with the MC824HR control unit).

See page 229.

* Not compatible with the Solemyo kit and PS324

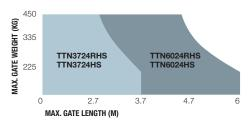
TECHNICAL SPECIFICATIONS

Code	Description	Pack/Pallet
TTN3724HS	Non-reversible, 24 Vdc, fast, with magnetic encoder, for swing gates with leafs of up to 3.7 m or 450 kg	32
TTN3724RHS	Reversible, 24 Vdc, fast, with magnetic encoder, for swing gates with leafs of up to 3.7 m or 450 kg	32
TTN6024HS	Non-reversible, 24 Vdc, fast, with magnetic encoder, for swing gates with leaves of up to 6 m or 450 kg	32
TTN6024RHS	Reversible, 24 Vdc, fast, with magnetic encoder, for swing gates with leaves of up to 6 m or 450 kg	32

Code	TTN3724HS	TTN6024HS	TTN3724RHS	TTN6024RHS
ELECTRICAL DATA	·			
Power supply (Vdc)		2	24	
Absorption (A)	6	7	6	7
Power (W)	1	50	1	70
PERFORMANCE DATA				
Speed (m/s)	>> 0,032 <<	>> 0,027 <<	>> 0,032 <<	>> 0,027 <<
Force (N)		19	900	
Work cycle (cycles/hour)		continuo	ous cycle	
DIMENSIONAL AND GENERAL DATA				
Protection level (IP)		5	54	
Working temp. (°C Min/Max)		-20 -	÷ +55	
Dimensions (mm)	910x105x170 h	1080x105x170 h	910x105x170 h	1080x105x170 h
Weight (kg)	8	9	8	9
L max / L min / travel (mm)	1370 / 860 / 510	1710 / 1030 / 680	1370 / 860 / 510	1710 / 1030 / 680
WxH (mm)		105.	x170	

UTILISATION LIMITS

DIMENSIONS



The shape, the height of the gate and the weather conditions can considerably reduce the values shown in the graph to the side.

COMPATIBILITY TABLE WITH CONTROL SYSTEMS AND ACCESSORIES

		CO	ntrol	unit/	recei	ver			1	trans	mitte	r						ph	otoc	ells					flas	hing l	light
Code	MC200 / Built-in*	MC800 / OXI / OXIBD / OXILR	DPRO500 / OXI / OXIBD / OXILR	DPR0924 / 0XI / 0XIBD / 0XILR	MC424L / Built-in* / OXI / OXIBD / OXILR	MC824H / OXI / OXIBD / OXILR	MC824HR / OXI / OXIBD / OXILR	ERA INTI	ERA ONE	ERA ONE BD	ERA ONE LR	ERA FLOR	NICEWAY	EPS	EPM	EPL	EPSB	EPMB	EPLB	EPMOW	F210	FT210	F210B	FT210B	ELAC	ELDC	WLT
TTN3724HS						•		•	•	•	•	•	•				•	•	•	•			•			•	•
TTN3724RHS							•	•	•	•	•	•	•				•	•	•	•			•			•	•
TTN6024HS						•		•	•	•	•	•	•				•	•	•	•			•			•	•
TTN6024RHS							•	•	•	•	•	•	•				•	•	•	•			•			•	•

^{*} Radio receiver incompatible with Opera system









Hyke HS

For hi-speed automation of swing gates with leaves up to 3 m or 270 Kg

Ideal for residential applications even with large columns.

24 Vdc electromechanical gear motor with articulated arm, surface mounted, with magnetic encoder.



Ideal for intensive use and quick manoeuvres: 90° opening in about 10* seconds.

Ultra-powerful and reliable: thanks to the torque of 500 Nm and encoder technology, for millimetric precision

Safe movement: dual technology obstacle detection.

Sturdy: thanks to the housing in aluminium with polyester paint finish, resistant to atmospheric agents.

Two irreversible 24 Vdc versions with limit switches on opening and closing: with built-in control unit (HK7024) and without control unit (HK7224).

Practical and quick installation: the articulated arm is adjustable in length for maximum flexibility.

Simple and precise limit switch adjustment: mechanical stops and micrometric adjustment screws.

No black out: with the optional batteries (PS124) housed inside the gear motor.

Built-in control unit (HK7024):

- simple programming, by means of a single key;
- automatic memorization of limit switches on opening and closing with self-learning function;
- · automatic fault diagnostics;
- · programming of pause time;
- · pedestrian pass door;
- · deceleration on opening and closing;
- obstacle detection with dual technology;
- provision for connection of latest generation resistive sensitive edges.
- Considering standard installation, excluding acceleration and deceleration.

Nice **BiDirectional products** indicate the status of the automations and confirm correct reception of the command.

Discover the complete range of BiDirectional products on page 176.

Yubii is the new Nice ecosystem that connects all the automations in the home.

Discover all the benefits of the Yubii system on page





CORENice Wi-Fi-Radio
Gateway.

Pc./Pack 1



IT4WIFI

Smart Wi-fi interface to manage gates and garage doors by smart-phone (*).

Pc./Pack 1



HKA2

Spare control unit, for HK7024HS.

Pc./Pack 1



PS124

24 V battery with integrated battery charger.

Pc./Pack 1



PLA10Vertical 12 V electric lock.

Pc./Pack 1



PLA11

Horizontal 12 V electric lock.

Pc./Pack 1



KIO

Key-operated selector switch for low voltage contacts, with release mechanism for metal cord.

Pc./Pack 1



KA1

6 m cable release kit for KIO.

Pc./Pack 1



TSSignboard

Pc./Pack 1

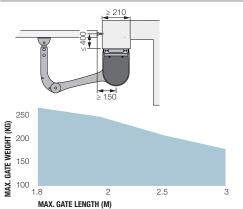


SOLEMYO KIT

The solar power to automate gates, garage doors or barrier gates.

See page 229.

UTILISATION LIMITS



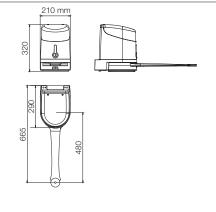
The shape, the height of the gate and the weather conditions can considerably reduce the values shown in the graph to the side.

TECHNICAL SPECIFICATIONS

Code	Description	Pack/Pallet
HK7024HS	Irreversible 24 Vdc, fast, with magnetic encoder, complete with articulated arm and built-in control unit	12
HK7224HS	Irreversible 24 Vdc, fast, complete with articulated arm without control unit	12

Code	HK7024HS	HK7224HS
ELECTRICAL DATA		
Power supply (Vac 50/60 Hz)	230	-
Power supply (Vdc)	-	24
Absorption (A)	1,5	6
Power (W)	300	140
PERFORMANCE DATA		
Speed (rpm)	>> 2	<<
Torque (Nm)	50	0
Work cycle (cycles/hour)	40)
DIMENSIONAL AND GENERAL DATA	-	
Protection level (IP)	54	1
Working temp. (°C Min/Max)	-20 ÷	+50
Dimensions (mm)	290x210	x320 h
Weight (kg)	10,5	9,5

DIMENSIONS



COMPATIBILITY TABLE WITH CONTROL SYSTEMS AND ACCESSORIES

		rece	eiver			1	rans	mitte	r						ph	otoce	lls					flasi	hing	light
Code	Built-in*	IXO	OXIBD	OXILR	ERA INTI	ERA ONE	ERA ONE BD	ERA ONE LR	ERA FLOR	NICEWAY	EPS	EPM	EPL	EPSB	EPMB	EPLB	EPMOW	F210	FT210	F210B	FT210B	ELAC	ELDC	WLT
HK7024HS		•	•	•	•	•	•	•	•	•				•	•	•	•			•			•	•

^{*} Radio receiver incompatible with Opera system

^{*} Not compatible with the Solemyo kit and PS124











Underground installation, ideal for residential applications.

24 Vdc electromechanical gear motor, with magnetic encoder.



Ideal for intensive use and quick manoeuvres: 90° opening in about 8* seconds.

M-Fab HS

For hi-speed automation of swing gates with leaves up to 3 m or 300 Kg



Foundation boxes externally chamfered, Fab Box with mechanical stop on opening:

- in stainless steel (MFABBOXI), ideal for use in extreme conditions:
- with the cataphoresis paint finish (MFABBOX), highly resistant to corrosion.

Reliable and resistant: motors made up of solid internal parts in metal. New IP67 waterproof die cast aluminium.

Total freedom of choice: release from inside and outside, two key-operated models or freely compatible lever version and easily activated with just one hand.

Simple installation: mechanical stop system on closure. Standard opening max. 110°, optional opening

Totally compatible with the previous Metro series.

Moonclever MC824H control unit:

- simple programming, by means of a single key;
- · automatic memorization of limit switches on opening and closing with self-learning function;
- · automatic fault diagnostics;
- · programming of pause time;
- · pedestrian pass door;
- deceleration on opening and closing;
- obstacle detection with dual technology;
- operation in event of power failure by means of optional rechargeable batteries (PS324);
- provision for connection of latest generation resistive sensitive edges.
- Considering standard installation, excluding acceleration and deceleration.

Nice **BiDirectional products** indicate the status of the automations and confirm correct reception of the command.

Discover the complete range of BiDirectional products on page 176.

Yubii is the new Nice ecosystem that connects all the automations in the home.

Discover all the benefits of the Yubii system on page 170.



CORENice Wi-Fi-Radio Gateway.

Pc./Pack 1



IT4WIFI

Smart Wi-fi interface to manage gates and garage doors by smart-phone (*).

Pc./Pack 1



PS324

24 V battery with integrated battery charger.

Pc./Pack 1



MEA2

Key unlock system.

Pc./Pack 1



MEA3

Lever-type key unlock system to use when system is installed on surfaces such as sand or earth.

Pc./Pack 1



MEA5

Lever-type unlock key.

Pc./Pack 4



MEA6

Limit switch bracket, for installations where box embedding in concrete is not possible.

Pc./Pack 4



MEA1

Accessory for opening up to 360° for gates max. 2.5 m in length.

Pc./Pack 4



PLA10Vertical 12 V electric lock.

Pc./Pack 1



PLA11Horizontal 12 V electric lock.

Pc./Pack 1



TS Signboard.

Pc./Pack 1



SOLEMYO KIT

The solar power to automate gates, garage doors or barrier gates.

See page 229.

TECHNICAL SPECIFICATIONS

Code	Description	Pack/Pallet
MFAB3024HS	Irreversible 24 Vdc, fast, with magnetic encoder, complete with connecting lever and mechanical stop for the closing manoeuvre	18

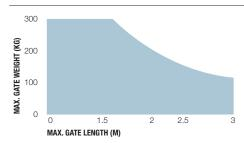
Code	Description	Pack/Pallet
MFABBOXI	Externally chamfered foundation box in stainless steel with mechanical stop on opening	20
MFABBOX	Externally chamfered foundation box with cataphoresis finish with mechanical stop on opening	20

Note: key release mechanism, freely compatible with selection of models MEA2 and MEA3 motor.

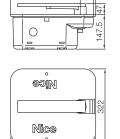
Code	MFAB3024HS	
ELECTRICAL DATA		
Power supply (Vdc)	24	
Absorption (A)	6	
Power (W)	170	
PERFORMANCE DATA		
Speed (rpm)	>> 2,6 <<	
Torque (Nm)	180	
Work cycle (cycles/hour)	80	
DIMENSIONAL AND GENERAL DATA		
Protection level (IP)	67	
Working temp. (°C Min/Max)	-20 ÷ +50	
Dimensions (mm)	390x322x194 h	
Weight (kg)	11	

DIMENSIONS

UTILISATION LIMITS



The shape, the height of the gate and the weather conditions can considerably reduce the values shown in the graph to the side.



390 mm

COMPATIBILITY TABLE WITH CONTROL SYSTEMS AND ACCESSORIES

		CO	ntrol	unit/	recei	ver			1	rans	mitte	r						ph	otoce	ells					flas	hing l	ight
Code	MC200 / Built-in*	MC800 / 0XI / 0XIBD / 0XILR	DPR0500 / OXI / OXIBD / OXILR	DPR0924 / OXI / OXIBD / OXILR	MC424L / Built-in* / OXI / OXIBD / OXILR	MC824H / OXI / OXIBD / OXILR	MC824HR / OXI / OXIBD / OXILR	ERA INTI	ERA ONE	ERA ONE BD	ERA ONE LR	ERA FLOR	NICEWAY	EPS	ЕРМ	EPL	EPSB	EPMB	EPLB	EPIMOW	F210	FT210	F210B	FT210B	ELAC	ELDC	WLT
MFAB3024HS						•		•	•	•	•	•	•				•	•	•	•			•			•	•

^{*} Radio receiver incompatible with Opera system

* Not compatible with the Solemyo kit and PS324

L-Fab HS

For hi-speed automation of swing gates with leaves up to 4 m or 400 Kg



Underground installation.

24 Vdc electromechanical gearmotor with magnetic encoder and mechanical stops.



Ideal for intensive use and quick manoeuvres: 90° opening in about 6* seconds.

Foundation boxes with mechanical stop on open-

- in stainless steel (LFABBOX4I), ideal for use in extreme conditions:
- with the cataphoresis paint finish (LFABBOX4), highly resistant to corrosion.

Total freedom of choice: release from inside or outside, lever operated models, freely combinable and easy to operate with just one hand.

Simple installation: mechanical stop system on closure. Standard opening max. 110°, optional opening

Ideal for intensive use, LFAB4024HS model is compatible with the control unit Moonclever MC824H, with BlueBUS technology, Solemyo and Opera systems:

- simple programming, by means of a single key;
- · automatic memorization of limit switches on opening and closing with self-learning function;
- · automatic fault diagnostics;
- · programming of pause time;
- pedestrian pass door;
- deceleration on opening and closing;
- obstacle detection with dual technology;
- operation in event of power failure by means of optional rechargeable batteries (PS324);
- provision for connection of latest generation resistive sensitive edges.
- Considering standard installation, excluding acceleration and deceleration.

Nice **BiDirectional products** indicate the status of the automations and confirm correct reception of the command.

Discover the complete range of BiDirectional products on page 176.

Yubii is the new Nice ecosystem that connects all the automations in the home.

Discover all the benefits of the Yubii system on page 170.



CORE Nice Wi-Fi-Radio Gateway.

Pc./Pack 1



IT4WIFI

Smart Wi-fi interface to manage gates and garage doors by smartphone (*).

Pc./Pack 1



24 V battery with integrated battery charger.

Pc./Pack 1

PS324



BMA3

Lever-type key unlock system.

Pc./Pack 1



MEA5

Lever-type unlock key. Pc./Pack 4

Pc./Pack 1

BMA1



Accessory for opening up to 360° for gates max. 3.5 m in length.



PLA₁₀

Vertical 12 V electric lock (required for gates longer than 3 m).

Pc./Pack 1



PLA11

Horizontal 12 V electric lock (required for gates longer than 3 m).

Pc./Pack 1



TS

Signboard.

Pc./Pack 1



SOLEMYO KIT

The solar power to automate gates, garage doors or barrier gates.

See page 229.

TECHNICAL SPECIFICATIONS

Code	Description	Pack/Pallet
LFAB4024HS	Non-reversible, 24 Vdc, fast, with magnetic encoder and mechanical limit switch in closing	18
Code	Description	Pack/Pallet
LFABBOX4	Foundation box with cataphoresis paint finish for LFAB4000, LFAB4024, LFAB4024HS with built-in mechanical stop on opening. Complete with leaf coupling lever	18
LFABBOX4I	Stainless steel foundation box for LFAB4000, LFAB4024, LFAB4024HS with built-in mechanical stop on opening. Complete with leaf coupling lever	18

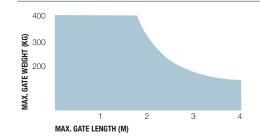
Code	LFAB4024HS	
ELECTRICAL DATA		
Power supply (Vdc)	24	
Absorption (A)	7	
Power (W)	170	
PERFORMANCE DATA		
Speed (rpm)	>> 3 <<	
Torque (Nm)	200	
Work cycle (cycles/hour)	50**	
DIMENSIONAL AND GENERAL DATA		
Protection level (IP)	67	
Working temp. (°C Min/Max)	-20 ÷ +55	
Dimensions (mm)	375x225x110 h*	
Weight (kg)	12,5	
Code	LFARBOX4	

^{*} With foundation box. ** The indicated value has to be halved if the opening is up to 180° - by using the BMA1 accessory.

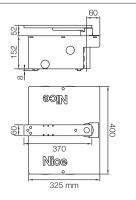
UTILISATION LIMITS

Weight (kg)

DIMENSIONS



The shape, the height of the gate and the weather conditions can considerably reduce the values shown in the graph to the side.



14,4

COMPATIBILITY TABLE WITH CONTROL SYSTEMS AND ACCESSORIES

		CO	ntrol	unit/	recei	ver			1	trans	mitte	r						ph	otoce	ells					flas	hing l	light
Code	MC200 / Built-in*	MC800 / OXI / OXIBD / OXILR	DPRO500 / OXI / OXIBD / OXILR	DPR0924 / 0XI / 0XIBD / 0XILR	MC424L / Built-in* / OXI / OXIBD / OXILR	MC824H / OXI / OXIBD / OXILR	MC824HR / OXI / OXIBD / OXILR	ERA INTI	ERA ONE	ERA ONE BD	ERA ONE LR	ERA FLOR	NICEWAY	EPS	EPM	EPL	EPSB	EPMB	EPLB	EPMOW	F210	FT210	F210B	FT210B	ELAC	ELDC	WLT
LFAB4024HS						•		•	•	•	•	•	•				•	•	•	•			•			•	•

^{*} Radio receiver incompatible with Opera system

^{*} Not compatible with the Solemyo kit and PS324







Robus HS

For hi-speed automation of sliding gates weighing up to 250 Kg (RB250HS) and up to 500 kg (RB500HS)

For residential and industrial applications.

24 Vdc electromechanical gear motor.



Ideal for intensive use: opening a 4 m gate takes around 10* seconds with RB250HS and around 9* seconds with RB500HS.

User-friendly: thanks to the Nice BlueBUS technology, the control unit can be connected to up to 7 couples of photocells, control, security and signalling devices, using two wires only.

Practical: control unit and buffer batteries PS124 (optional) connected by practical guided plug-in connector, housed in the gearmotor.

Advanced: the temperature sensor adapts the motor power to the climatic conditions and at the same time thermal cut-out; a master/slave selection automatically synchronises two motors. This means it is possible to automate 2-leaf sliding gates set opposite each other.

A master/slave selection automatically synchronises two motors. This means it is possible to automate 2-leaf sliding gates set opposite each other.

Intelligent: thanks to the obstacle detection system and automatic programming of the working times. Self-diagnosis by means of a flashing light. 8 programming levels.

Safe: acceleration and deceleration can be adjusted at the beginning and at the end of each opening and closing manoeuvre.

Sturdy: base and release in pressure die cast with easy to open handle.

Silent: gear motor on bearings.

* Considering standard installation, excluding acceleration and deceleration.

Nice BiDirectional products indicate the status of the automations and confirm correct reception of the command.

Discover the complete range of BiDirectional products on page 176.

Yubii is the new Nice ecosystem that connects all the automations in the home.

Discover all the benefits of the Yubii system on page





Pressure die-cast aluminium base and release, with epoxy painting





CORE Nice Wi-Fi-Radio Gateway.

Pc./Pack 1



IBT4N

Interface for connecting the O-View programming unit.

Pc./Pack 1



Smart Wi-fi interface to manage gates and garage doors by smartphone (*).

Pc./Pack 1


IT4WIFI



RBA3/HS

Spare control unit for RB250HS and RB-500HS.

Pc./Pack 1



Irreversible, 24 Vdc, fast, with incorporated control unit, with electromechanical limit switch, for gates up to 250 kg

Irreversible, 24 Vdc, fast, with incorporated control unit, with electromechanical limit switch, for gates up to 500 kg

RB250HS



PS124

24 V battery with integrated battery charger.

Pc./Pack 1



RBA1

Inductive limit switch.

Pc./Pack 1



ROA6

M4 25x20x1000 mm slotted nylon rack with metal insert. For gates weighing up to 500 kg.

Pc./Pack 10



ROA7

M4 rack, zinc coated. 22x22x1000 mm.

Pc./Pack 10



ROA8

M4 rack, 30x8x1000 mm, zinc coated with spacers and screws.

Pc./Pack 10



TS Signboard.

Pc./Pack 1



SOLEMYO KIT

The solar power to automate gates, garage doors or barrier gates.

See page 229.

DIMENSIONS

TECHNICAL SPECIFICATIONS

Description

Code

Code

RB250HS

RB500HS

ELECTRICAL DATA Power supply (Vac 50/60 Hz)

PERFORMANCE DATA

Work cycle (cycles/hour)

Protection level (IP) Working temp. (°C Min/Max)

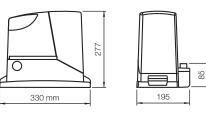
Dimensions (mm) Weight (kg)

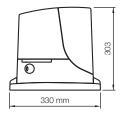
Absorption (A)

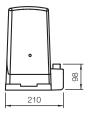
Power (W)

Speed (m/s)

Force (N)







11

Pack/Pallet

14

14

RB500HS

RB250

RB500

COMPATIBILITY TABLE WITH CONTROL SYSTEMS AND ACCESSORIES

		rece	eiver			1	trans	mitte	r							phot	ocells	•					flas	hing	light
Code	Built-in*	IX0	OXIBD	OXILR	ERA INTI	ERA ONE	ERA ONE BD	ERA ONE LR	ERA FLOR	NICEWAY	EPS	EPM	EPL.	EPSB	EPMB	EPLB	EPMOW	EPMOR	F210	FT210	F210B	FT210B	ELAC	ELDC	WLT
RB250HS		•	•	•	•	•	•	•	•	•				•	•	•	•	•			•	•		•	•
RB500HS		•	•	•	•	•	•	•	•	•				•	•	•	•	•			•	•		•	•

^{*} Radio receiver incompatible with Opera system

^{*} Not compatible with the Solemyo kit and PS124



Run HS

For hi-speed automation of sliding gates weighing up to 400 Kg (RUN400HS) and up to 1200 kg (RUN1200HS)



For residential and industrial applications.

24 Vdc electromechanical gear motor.



Rapid manoeuvres, with opening and closing: Opening a 4 m gate takes around 6* seconds with RUN400HS, while opening a 7 m gate takes around 18* seconds with RUN1200HS.

The fastest: ideal for industrial applications, designed for intensive use.

User-friendly: thanks to the Nice BlueBUS technology, the control unit can be connected to up to 7 couples of photocells, control, security and signalling devices, using

Practical: the control unit and PS524 battery charger (to which two B12-B batteries should be added) can be connected by means of a simple connector and can be housed directly inside the motor.

Advanced: the temperature sensor adapts the motor power to the climatic conditions and at the same time thermal cut-out: a master/slave selection automatically synchronises two motors. This means it is possible to automate 2-leaf sliding gates set opposite each other.

Intelligent: thanks to the obstacle detection system and automatic programming of the working times. Self-diagnosis by means of a flashing light. 8 programming levels.

Safe: acceleration and deceleration can be adjusted at the beginning and at the end of each opening and closing manoeuvre.

Sturdy: base and release in pressure die cast with easy to open handle.

Silent: gear motor on bearings.

* Considering standard installation, excluding acceleration and deceleration.

Nice BiDirectional products indicate the status of the automations and confirm correct reception of the command.

Discover the complete range of BiDirectional products on page 176.

Yubii is the new Nice ecosystem that connects all the automations in the home.

Discover all the benefits of the Yubii system on page



CORE Nice Wi-Fi-Radio Gateway.

Pc./Pack 1



IT4WIFI

Smart Wi-fi interface to manage gates and garage doors by smartphone (*).

Pc./Pack 1



RUA6

Spare control unit for RUN400HS and RUN-1200HS.

Pc./Pack 1



12 V, 6 Ah batteries.



PS524

Charge card for 7 Ah batteries.

Pc./Pack 1



RBA1

Inductive limit switch.

Pc./Pack 1



ROA7

M4 rack, zinc coated, 22x22x1000 mm.

Pc./Pack 10



ROA8

M4 rack, 30x8x1000 mm, zinc coated with



B12-B

Pc./Pack 1





spacers and screws.

Pc./Pack 10



TECHNICAL SPECIFICATIONS

Description

Code

Code

RUN400HS

RUN1200HS

ELECTRICAL DATA

Absorption (A)

Power (W)

Speed (m/s)

Force (N)

Power supply (Vac 50/60 Hz)

PERFORMANCE DATA

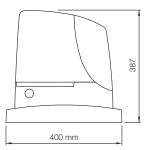
Work cycle (cycles/hour)

Protection level (IP) Working temp. (°C Min/Max)

Dimensions (mm)

Weight (kg)

DIMENSIONAL AND GENERAL DATA



230

2

415

60

44

 $-20 \div +50$

400x255x387 h 24.5



Pack/Pallet

12

12

RUN1200HS

>> 0,37 <<

790



ROA81

M6 rack, 30x30x1000 mm, zinc coated, to be coupled with RUA12.

Pc./Pack 10

RUA12

12-teeth pinion, module 6. to be coupled with rack ROA81. The Run automation is supplied with a module 4 pinion to be used with the standard racks ROA7 and ROA8.



Signboard.

Pc./Pack 1

Pc./Pack 1

* Incompatible with PS524

COMPATIBILITY TABLE WITH CONTROL SYSTEMS AND ACCESSORIES

		rece	eiver			1	trans	mitte	r			photocells													flashing light			
Code	Built-in*	IXO	OXIBD	OXILR	ERA INTI	ERA ONE	ERA ONE BD	ERA ONE LR	ERA FLOR	NICEWAY	EPS	ЕРМ	EPL	EPSB	EPMB	EPLB	EPMOW	EPMOR	F210	FT210	F210B	FT210B	ELAC	ELDC	WLT			
RUN400HS		•	•	•	•	•	•	•	•	•				•	•	•	•	•			•	•		•	•			
RUN1200HS		•	•	•	•	•	•	•	•	•				•	•	•	•	•			•	•		•	•			

Irreversible, 24 Vdc, fast, with incorporated control unit, with electromechanical limit switch, for gates up to 400 kg

Irreversible, 24 Vdc, fast, with incorporated control unit, with electromechanical limit switch, for gates up to 1200

RUN400HS

>> 0,7 <<

409

DIMENSIONS

^{*} Radio receiver incompatible with Opera system

Spykit 650 HS BD

For sectional doors up to 10.5 m² and up-and-over doors (projecting and non-projecting) up to 11.5 m²



24 Vdc irreversible electromechanical gear motor for residential use, transmission with rack on the rail.

To be combined with SPYRAIL321, SPYRAIL162 and SPYRAIL081 rails.



Quick manoeuvres: the garage door opens in about 8,5* seconds

Functional and stylish: the motor is the only component that moves on the rail, there are no chains or other noisy mechanisms. Ideal for any architectural context.

Handy: Separate control unit: more practical and convenient for programming and maintenance. Built-in LED courtesy light. Three practical keys to control the automation.

Quick to install: modular rail with assembly accessories. Limit switches easy to position along the rail with no need to stand and work on the ceiling. No chains or other noisy mechanisms to install.

Simple to install with the BlueBus system: requiring just two wires for connection between the control unit and the pairs of photocells and other accessories featuring BlueBus technology.

Easy to program: simple and fast basic programming, using the Quick Setup procedure. Simplified advanced programming, using O-View.

ON/OFF release system: pulling the release knob once releases the motor; pulling it a second time blocks the motor again, in any position along the rail.

Inexpensive to run and environmentally-friendly: when connected to the mains in standby mode, the control unit consumes just 0.5 W. When connected to the battery or the Solemyo kit, power consumption in standby mode is reduced to 0.1 W.

No black out: operation is guaranteed even when mains power is not available, thanks to the optional PS324 backup battery.

Safe: obstacle detection, motor power monitoring during travel, diagnostic messages via flashing light and courtesy light.

Adjustable acceleration and deceleration at the start and end of each manoeuvre.

Ready for installation of the latest generation 8.2 kOhm resistive sensitive edges.

Optimised logistics: for practical management and transport, the rails are available in different sizes: single 3.2 m long rail, or supplied in two 1.6 m sectionsplus a 0.8 m extension.

* Considering a typical installation with a 2 m high garage door, excluding acceleration and deceleration.

Nice **BiDirectional products** indicate the status of the automations and confirm correct reception of the command.

Discover the complete range of BiDirectional products on page 176.

Yubii is the new Nice ecosystem that connects all the automations in the home.

Discover all the benefits of the Yubii system on page 170



The kit contains:

SPY650HS

1 gearmotor, 650 N.



SPYBOXHS

1 Control unit with LED courtesy light and OXIBD bidirectional radio receiver with connector included.



ON3EBD

1 Transmitter 433.92 MHz, 3 channels, bidirectional





CORE Nice Wi-Fi-Radio Gateway.



SPYLIGHT

LED accessory module for Spyrail (max 2 per Spyrail).

Pc./Pack 1



IBT4N

Interface for connecting the O-View programming unit.

Pc./Pack 1



IT4WIFI

Smart Wi-fi interface to manage gates and garage doors by smartphone (*).

Pc./Pack 1



PS324

24 V battery with integrated battery charger. Requires accessory TNA9 for wall mounting.

Pc./Pack 1



TNA9

Additional connection cable and supports for wall-mounting of PS324 battery.

Pc./Pack 1



SPA5

Oscillating arm sliding on bearings with optimised structure for projecting up-and-over doors.

Pc./Pack 1



SPA11

Kit with additional ceiling fixing bracket for Spyrail.

Pc./Pack 1



SPA6

Large 585 mm long connecting arm.

Pc./Pack 1



KI1 Outside release kit with

metal pull-cord and lock and key.

Pc./Pack 1



SPA2

Kit for unlocking from the outside with cable.

Pc./Pack 1



TS

Signboard.

Pc./Pack 1

SOLEMYO KIT

The solar power to automate gates, garage doors or barrier gates. See page 229.

TECHNICAL SPECIFICATIONS

Code	Description	Pack/Pallet
SPY650HSBDKCE	Kit to automate sectional and up-and-over doors, 650 N, with SPYBOXHS control unit, OXIBD receiver with	48
3F 1030H3BDRGL	connector included, 1 ON3FBD transmitter included, Guides not included	40

Code	SPY650HSBDKC
ELECTRICAL DATA	
Power supply (Vac 50/60 Hz)	230 ± 10%
Absorption (A)	1,6
Maximum power (W)	300
Power in standby (W)	0,5
PERFORMANCE DATA	
Maximum speed (m/s)	>> 0,24 <<
Maximum force (N)	650
Nominal force (N)	200
Work cycle (cycles/hour)	30
Working cycle (cycles/day)	300
DIMENSIONAL AND GENERAL DATA	
Protection level (IP)	IP41
Working temp. (°C Min/Max)	-20 ÷ +55
Pack dimensions (mm)	380x380x125
Weight (kg)	3,2

RAIL TECHNICAL SPECIFICATIONS

Code	Description	Pack/ Pallet
SPYRAIL321	1 x 3.2 m rail with assembly accessories	48
SPYRAIL162	2 x 1.6 m rails with assembly accessories	48
SPYRAIL081	0.8 m extension with assembly accessories (to add to the other rails so as to reach a length of 4 m)	48

Code	SPYRAIL321	SPYRAIL162	SPYRAIL081*				
Туре	3.2 m (one section)	3.2 m (2 pcs length 1.6 m)	0.8 m (rails to reach length 4 m)				
Installed rail length (mm)	32	70	4075				
Useful travel (mm)	27	10	3515				
Weight (kg)	7,5	8,35	3,3				
Pack dimensions (mm)	3230x110x50	1760x110x50	960x110x50				
Accessories pack dimensions (mm)		400x400x90					

^{*} To be used in combination with SPYRAIL321 e SPYRAIL162 rails

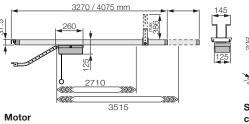
UTILISATION LIMITS

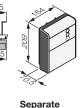
Using the maximum travel

	Non-pro up-and door (wit	d-over	with s		Sect	ional			
	Н	L	Н	L	Н	L			
3.2 m guide	2,3 m	4 m	2,8 m	4 m	2,5 m	4,2 m			
4 m guide	3,1 m	3 m	3,5 m	3,3 m	3,3 m 3,2 m				

DIMENSIONS







control unit

COMPATIBILITY TABLE WITH CONTROL SYSTEMS AND ACCESSORIES

		rece	eiver			1	trans	mitte	r						photo	cells	;				flashing light			
Code	Built-in*	IXO	OXIBD	OXILR	ERA INTI	ERA ONE	ERA ONE BD	ERA ONE LR	ERA FLOR	NICEWAY	EPS	ЕРМ	T.B.F	EPSB	EPMB	EPLB	EPMOW	EPMOR	F210B	FT210B	ELAC	ELDC	WLT	
SPYBOXHS	•	•	•	•	•	•	•	•	•	•				•	•	•	•	•	•	•		•	•	

^{*} Radio receiver incompatible with Opera system

^{*} Not compatible with the Solemyo kit and PS324





Systems for swing gates

Surface mounted

- 44. Toona 4
- 46. Toona 5
- 48. Toona 7
- 50. Toonakit BD
- 52. Wingo4kit BD
- 54. Wingokit 4024 BD
- 56. Wingo5kit BD
- 58. Wingokit 5024 BD
- 60. Oltre 1824

Surface mounted, with articulated arm

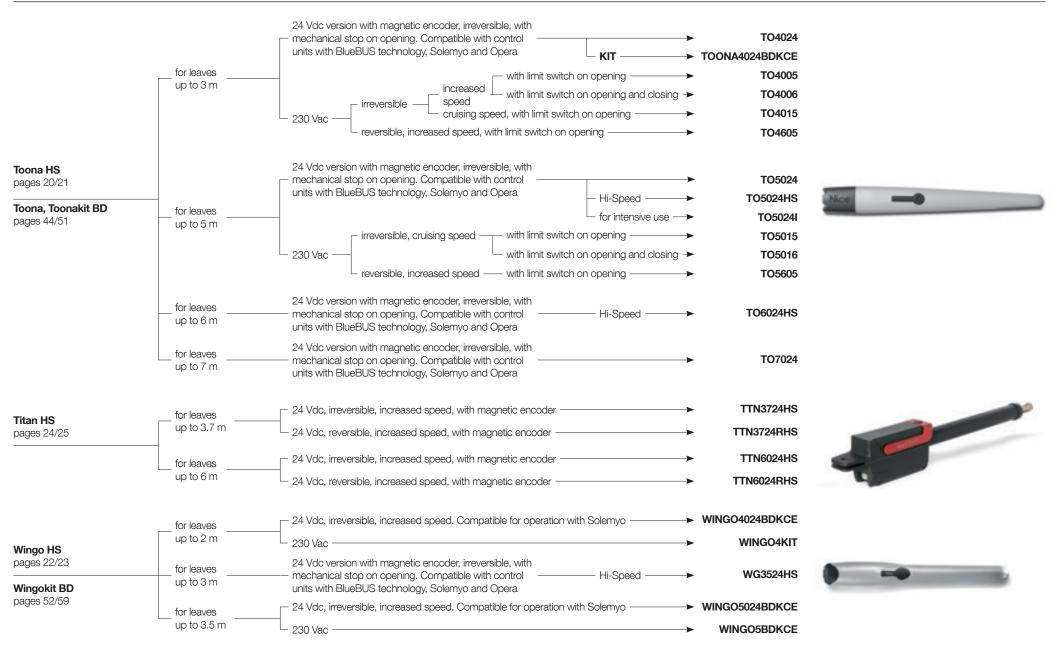
- 62. Walkykit 1024 BD
- 64. Walkykit 2024 BD
- 66. Hopp
- 68. Hoppkit BD
- 70. Hyke
- 72. Hykekit BD
- 74. Hyppo 7000

Underground installation

- 76. S-Fab
- 78. S-Fabkit 2024 BD
- 80. S-Fabkit 2124 BD
- 82. M-Fab
- 84. L-Fab
- 86. Big-Fab

Selection guide

Surface mounted, also available in kit with bidirectional technology



Installed also inside a compact post

For swing gates weighing up to 100 kg and with a leaf length of up to 1.8 m. 24 Vdc irreversible electromechanical gear motor. Dedicated control unit with BlueBUS technology, Solemyo and Opera.

Oltre

pages 60/61

OLTRE 1824



Surface mounted, with articulated arm, recommended for small posts, in kit with bidirectional technology

For leaves up to 1.8 m, 24 Vdc irreversible with built-in control unit equipped with BlueBUS technology, compatible for operation with Solemyo and Opera. Mechanical limit switch on closing.

limit switch on closing.

Walkytit BD

pages 62/65

For 1-leaf

For 2-leaf

WALKY1024BDKCE

WALKY2024BDKCE



Surface mounted, articulated arm, also for large size posts and lightweight structures, also available in kit with bidirectional technology

For leaves up to 2.4 m, 24 Vdc, irreversible.

Control units compatible with Solemyo.

With limit switch on openin.

Hopp
Hoppkit BD
pages 66/69

integrated control unit, with BlueBUS
technology, Solemyo and Opera

without control unit

HO7124

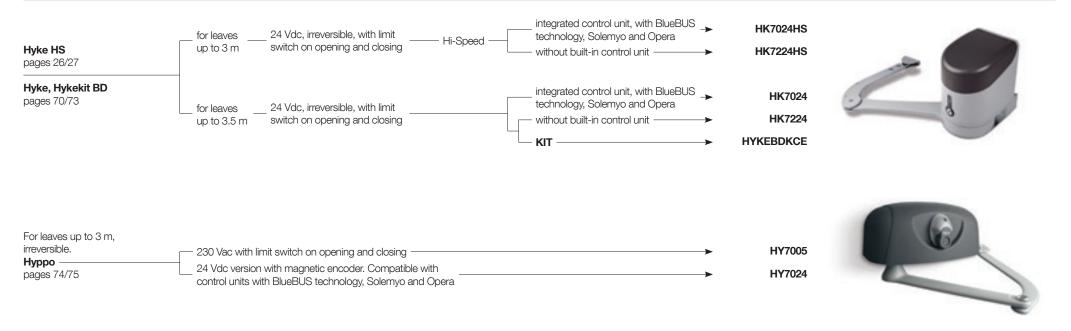
KIT

HOPPBDKCE



Selection guide

Surface mounted, articulated arm, for large size posts, also available in kit with bidirectional technology

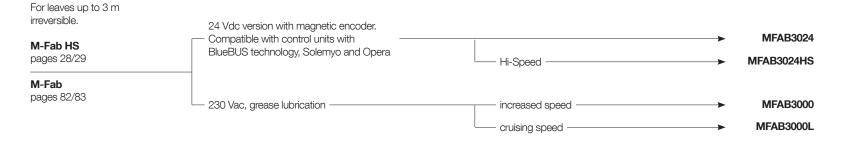


Underground installation, also available in kit with bidirectional technology





Underground installation





For leaves up to 4 m irreversible.

24 Vdc version with magnetic encoder.

Compatible with control units with BlueBUS technology, Solemyo and Opera

L-Fab
pages 84/85

Hi-Speed → LFAB4024HS

LFAB4024



For leaves up to 5 m, irreversible, 24 Vdc version with magnetic encoder. Compatible with control units with BlueBUS technology, Solemyo and Opera.

Big-Fab → BFAB5024 pages 86/87



Toona 4

For swing gates with leaves up to 3 m

230V

Ideal for residential applications.

Electromechanical gear motor, surface mounted. Also available in 24 Vdc version, with magnetic encoder.

Reliability and durability over time: thanks to the housing, made up of two tough aluminium shells with polyester paint finish; more resistant to atmospheric agents.

Internal moving parts completely in steel, light alloys and technopolymers.

Silent: patented layout of internal parts and lead nut in bronze.

Generously sized and practical connection compartment: rapid and easy access from above to internal parts located in the upper section of the motor.

Simple installation and maintenance: with built-in capacitor.

Recommended control units: MC800, Moonclever MC824H for TO4024.

24 Vdc version with magnetic encoder. Perfect for intensive use, compatible with the control unit Moonclever MC824H:


- simple programming, by means of a single key;
- automatic memorization of limit switches on opening and closing with self-learning function;
- · automatic fault diagnostics;
- · programming of pause time;
- pedestrian pass door;
- · deceleration on opening and closing;
- obstacle detection with dual technology;
- · operation in event of power failure by means of optional rechargeable batteries (PS324);
- provision for connection of latest generation resistive sensitive edges.

Nice BiDirectional products indicate the status of the automations and confirm correct reception of the command.

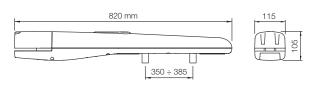
Discover the complete range of BiDirectional products on page 176.

Yubii is the new Nice ecosystem that connects all the automations in the home.

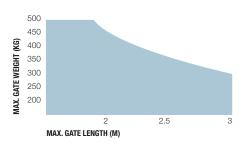
Discover all the benefits of the Yubii system on page 170.



DIMENSIONS



UTILISATION LIMITS



The shape, the height of the gate and the weather conditions can considerably reduce the values shown in the graph to the side. Use in windy areas 230 Vac models.



CORENice Wi-Fi-Radio
Gateway.



IBT4N

Interface for connecting the O-View programming unit.

Pc./Pack 1



IT4WIFI

Smart Wi-fi interface to manage gates and garage doors by smart-phone (*).

Pc./Pack 1



PLA6

Rear bracket 250 mm long.

Pc./Pack 1



PLA14 Screw-adjustable rear bracket.

Pc./Pack 2



PLA15 Screw-adjustable front bracket.

Pc./Pack 2



PLA10 Vertical 12 V electric

lock. Pc./Pack 1



PLA11

Horizontal 12 V electric lock.

Pc./Pack 1

ACCESSORY FOR 24 V VERSION



PLA13Mechanical travel stops for closing and opening manoeuvres.

Pc./Pack 4



TS Signboard.

Pc./Pack 1



PS32424 V battery with integrated battery charger.

Pc./Pack 1



SOLEMYO KIT
The solar power to

automate gates, garage doors or barrier gates.

See page 229.

TECHNICAL SPECIFICATIONS

Code	Description	Pack/Pallet
T04024	Irreversible, 24 Vdc, with magnetic encoder, mechanical stop on opening	20
T04005	Irreversible, 230 Vac, increased speed, with limit switch on opening	20
T04006	Irreversible, 230 Vac, increased speed, with limit switch on opening and closing	20
T04015	Irreversible, 230 Vac, cruising speed, with limit switch on opening	20
T04605	Reversible, 230 Vac, increased speed, with limit switch on opening	20

Code	T04024	T04005	T04006	T04015	T04605
ELECTRICAL DATA	•				
Power supply (Vac 50 Hz)*	-		23	30	
Power supply (Vdc)	24		-	-	
Absorption (A)	5		1,5		1,3
Power (W)	120		340		300
PERFORMANCE DATA	•				
Speed (m/s)		0,016		0,013	0,016
Force (N)			1800		
Work cycle (cycles/hour)	95**	58	3	54	50
DIMENSIONAL AND GENERAL DATA	•				
Protection level (IP)			44		
Working temp. (°C Min/Max)			-20 ÷ +50		
Dimensions (mm)			820x115x105 h		
Weight (kg)			6		

^{* 60} Hz version available on request.

COMPATIBILITY TABLE WITH CONTROL SYSTEMS AND ACCESSORIES

		CO	ntrol	unit/	recei	ver			1	rans	mitte	r						ph	otoce	ells					flashing light			
Code	MC200 / Built-in*	MC800 / OXI / OXIBD / OXILR	DPRO500 / OXI / OXIBD / OXILR	DPR0924 / 0XI / 0XIBD / 0XILR	MC424L / Built-in* / OXI / OXIBD / OXILR	MC824H / OXI / OXIBD / OXILR	MC824HR / OXI / OXIBD / OXILR	ERA INTI	ERA ONE	ERA ONE BD	ERA ONE LR	ERA FLOR	NICEWAY	EPS	EPM	EPL.	EPSB	EPMB	EPLB	ЕРМОМ	F210	FT210	F210B	FT210B	ELAC	ELDC	WLT	
T04024						•		•	•	•	•	•	•				•	•	•	•			•			•	•	
T04005		•						•	•	•	•	•	•	•	•	•					•	•			•			
T04006		•						•	•	•	•	•	•	•	•	•					•	•			•			
T04015		•						•	•	•	•	•	•	•	•	•					•	•			•			
T04605		•						•	•	•	•	•	•	•	•	•					•	•			•			

^{*} Radio receiver incompatible with Opera system

^{**} With optimal installation.

 $^{^{\}ast}$ Not compatible with the Solemyo kit and PS324

Nice

Toona 5

For swing gates with leaves up to 5 m



BLUEBUS

230V

Ideal for residential and industrial applications.

Electromechanical gear motor, surface mounted. Also available in 24 Vdc version. with magnetic encoder.

Reliability and durability over time: thanks to the housing, made up of two tough aluminium shells with polyester paint finish; more resistant to atmospheric

Internal moving parts completely in steel, light alloys and technopolymers.

TO5024I ideal for intensive work load, thanks to the torque of 2200 Nm, can work on continuous duty on large sized gates.

Silent: patented layout of internal parts and lead nut in bronze.

Generously sized and practical connection compartment: rapid and easy access from above to internal parts located in the upper section of the motor.

Simple installation and maintenance: with built-in capacitor.

Recommended control units: MC800, Moonclever MC824H for TO5024 and TO5024I.

24 Vdc version with magnetic encoder. Perfect for intensive use, compatible with the control unit Moonclever MC824H:


- simple programming, by means of a single key;
- · automatic memorization of limit switches on opening and closing with self-learning function;
- · automatic fault diagnostics;
- · programming of pause time;
- pedestrian pass door;
- deceleration on opening and closing;
- obstacle detection with dual technology;
- operation in event of power failure by means of optional rechargeable batteries (PS324);
- provision for connection of latest generation resistive sensitive edges.

Nice **BiDirectional products** indicate the status of the automations and confirm correct reception of the command.

Discover the complete range of BiDirectional products on page 176.

Yubii is the new Nice ecosystem that connects all the automations in the home.

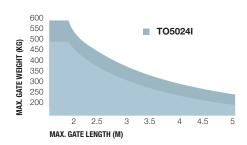
Discover all the benefits of the Yubii system on page 170.



DIMENSIONS

UTILISATION LIMITS

965 mm $505 \div 540$



The shape, the height of the gate and the weather conditions can considerably reduce the values shown in the graph to the side. Use in windy areas 230 Vac models.





CORE Nice Wi-Fi-Radio Gateway.



IBT4N

Interface for connecting the O-View programming unit.

Pc./Pack 1



IT4WIFI

Smart Wi-fi interface to manage gates and garage doors by smartphone (*).

Pc./Pack 1



PLA6

Rear bracket 250 mm long.

Pc./Pack 1



PLA8Screw-adjustable front

bracket.

Pc./Pack 1



PLA₁₀

Vertical 12 V electric lock (required for gates longer than 3 m).

Pc./Pack 1



PLA11

Horizontal 12 V electric lock (required for gates longer than 3 m).

Pc./Pack 1



PLA13

Mechanical travel stops for closing and opening manoeuvres.

Pc./Pack 4

ACCESSORY FOR 24 V VERSION



TS

Signboard.

Pc./Pack 1



PS324

24 V battery with integrated battery charger.

Pc./Pack 1



SOLEMYO KIT

The solar power to automate gates, garage doors or barrier gates.

See page 229.

TECHNICAL SPECIFICATIONS

Code	Description	Pack/Pallet
T05024	Irreversible, 24 Vdc, with magnetic encoder, mechanical stop on opening	20
T05024I	Irreversible, 24 Vdc, with magnetic encoder, mechanical stop on opening; for intensive use	20
T05015	Irreversible, 230 Vac, cruising speed, with limit switch on opening	20
T05016	Irreversible, 230 Vac, cruising speed, with limit switch on opening and closing	20
T05605	Reversible, 230 Vac, increased speed, with limit switch on opening	20

Code	T05024	T05024I	T05015	T05016	T05605			
ELECTRICAL DATA	•							
Power supply (Vac 50 Hz)*		-		230				
Power supply (Vdc)	2	4		-				
Absorption (A)		5	1	,5	1,3			
Power (W)	12	20	34	40	300			
PERFORMANCE DATA								
Speed (m/s)	0,016		0,013		0,016			
Force (N)	1800	2200		1800)0			
Work cycle (cycles/hour)	95**	75	***	54	50			
DIMENSIONAL AND GENERAL DATA								
Protection level (IP)			44					
Working temp. (°C Min/Max)			-20 ÷ +50					
Dimensions (mm)			965x115x105 h					
Weight (kg)			7					

^{* 60} Hz version available on request.

COMPATIBILITY TABLE WITH CONTROL SYSTEMS AND ACCESSORIES

		CO	ntrol	unit/	recei	ver			t	ransı	mitte	r						ph	otoce	ells					flashing light			
Code	MC200 / Built-in*	MC800 / OXI / OXIBD / OXILR	DPR0500 / 0XI / 0XIBD / 0XILR	DPR0924 / 0XI / 0XIBD / 0XILR	MC424L / Built-in* / OXI / OXIBD / OXILR	MC824H / OXI / OXIBD / OXILR	MC824HR / OXI / OXIBD / OXILR	ERA INTI	ERA ONE	ERA ONE BD	ERA ONE LR	ERA FLOR	NICEWAY	EPS	EPM	EPL	EPSB	EPMB	EPLB	EPMOW	F210	FT210	F210B	FT210B	ELAC	ELDC	WLT	
T05024						•		•	•	•	•	•	•				•	•	•	•			•			•	•	
T05024I						•		•	•	•	•	•	•				•	•	•	•			•			•	•	
T05015		•						•	•	•	•	•	•	•	•	•					•	•			•			
T05016		•						•	•	•	•	•	•	•	•	•					•	•			•			
T05605		•						•	•	•	•	•	•	•	•	•					•	•			•			

^{*} Radio receiver incompatible with Opera system

^{**} With optimal installation.

^{***} The reduction in number of manoeuvres with respect to the version T05024 depends solely on the lower manoeuvre speed.

 $^{^{\}ast}$ Not compatible with the Solemyo kit and PS324

Toona 7

For swing gates with leaves up to 7 m

Ideal for industrial applications, designed for intensive use.

Electromechanical gear motor, surface mounted, powered at 24 Vdc, with magnetic encoder.

Reliability and durability over time: thanks to the housing, made up of two tough aluminium shells with polyester paint finish; more resistant to atmospheric

Internal moving parts completely in steel, light alloys and technopolymers.

Silent: patented layout of internal parts and lead nut in bronze.

Generously sized and practical connection compartment: rapid and easy access from above to internal parts located in the upper section of the motor.

Moonclever MC824H control unit:


- simple programming, by means of a single key;
- · automatic memorization of limit switches on opening and closing with self-learning function;
- · automatic fault diagnostics;
- · programming of pause time;
- · pedestrian pass door;
- · deceleration on opening and closing;
- obstacle detection with dual technology;
- operation in event of power failure by means of optional rechargeable batteries (PS324);
- provision for connection of latest generation resistive sensitive edges.

Nice BiDirectional products indicate the status of the automations and confirm correct reception of the command.

Discover the complete range of BiDirectional products on page 176.

Yubii is the new Nice ecosystem that connects all the automations in the home.

Discover all the benefits of the Yubii system on page







CORENice Wi-Fi-Radio
Gateway.



IBT4N

Interface for connecting the O-View programming unit.

Pc./Pack 1



IT4WIFI

Smart Wi-fi interface to manage gates and garage doors by smart-phone (*).

Pc./Pack 1



PS324

24 V battery with integrated battery charger.

Pc./Pack 1



PLA10

Vertical 12 V electric lock (required for gates longer than 3 m).

Pc./Pack 1



PLA11

Horizontal 12 V electric lock (required for gates longer than 3 m).

Pc./Pack 1



TS

Signboard.

Pc./Pack 1



SOLEMYO KIT

The solar power to automate gates, garage doors or barrier gates.

See page 229.

TECHNICAL SPECIFICATIONS

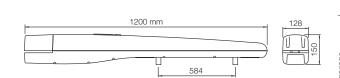
_	Code	Description	Pack/Pallet
	T07024	Irreversible, 24 Vdc, fast, with magnetic encoder, mechanical stop on opening and closing	20

Code	T07024	
ELECTRICAL DATA		
Power supply (Vdc)	24	
Absorption (A)	5	
Power (W)	120	
PERFORMANCE DATA		
Speed (m/s)	0,013	
Force (N)	2700	
Work cycle (cycles/hour)	41	
DIMENSIONAL AND GENERAL DATA		
Protection level (IP)	44	
Working temp. (°C Min/Max)	-20 ÷ +50	
Dimensions (mm)	1200x128x150 h	
Weight (kg)	15	

UTILISATION LIMITS

1700 1500 900 700 3 4 5 6 7

DIMENSIONS



The shape, the height of the gate and the weather conditions can considerably reduce the values shown in the graph to the side.

COMPATIBILITY TABLE WITH CONTROL SYSTEMS AND ACCESSORIES

		CO	ntrol	unit/	recei	ver			1	rans	mitte	r						ph	otoce	ells					flas	hing l	ight
Code	MC200 / Built-in*	MC800 / OXI / OXIBD / OXILR	DPR0500 / OXI / OXIBD / OXILR	DPR0924 / 0XI / 0XIBD / 0XILR	MC424L / Built-in* / OXI / OXIBD / OXILR	MC824H / OXI / OXIBD / OXILR	MC824HR / OXI / OXIBD / OXILR	ERA INTI	ERA ONE	ERA ONE BD	ERA ONE LR	ERA FLOR	NICEWAY	EPS	EPM	EPL	EPSB	EPMB	EPLB	EPMOW	F210	FT210	F210B	FT210B	ELAC	ELDC	WLT
T07024						•		•	•	•	•	•	•				•	•	•	•			•			•	•

^{*} Radio receiver incompatible with Opera system

 $^{^{\}ast}$ Not compatible with the Solemyo kit and PS324

Toonakit BD

For swing gates with leaves up to 3 m

Ideal for residential applications.

24 Vdc, electromechanical gear motor, surface mounted, with magnetic encoder.

Reliability and durability over time: thanks to the housing, made up of two tough aluminium shells with polyester paint finish; more resistant to atmospheric agents.

Internal moving parts completely in steel, light alloys and

Silent: patented layout of internal parts and lead nut in bronze.

Generously sized and practical connection compartment: rapid and easy access from above to internal parts located in the upper section of the motor.

Ease of installation and maintenance.

Moonclever MC824H control unit:

- simple programming, by means of a single key;
- automatic memorization of limit switches on opening and closing with self-learning function;
- · automatic fault diagnostics;
- · programming of pause time;
- · pedestrian pass door;
- · deceleration on opening and closing;
- obstacle detection with dual technology;
- operation in event of power failure by means of optional rechargeable batteries (PS324);
- provision for connection of latest generation resistive sensitive edges.

Nice **BiDirectional products** indicate the status of the automations and confirm correct reception of the command.

Discover the complete range of BiDirectional products on page 176.

Yubii is the new Nice ecosystem that connects all the automations in the home.

Discover all the benefits of the Yubii system on page





The kit contains:

TO4024

2 Electromechanical irreversible gear motors, surface mounted. With mechanical stop on opening.

ON3EBD

2 Transmitters 433.92 MHz, 3 channels, bidirectional

MC824H

1 Control unit with OXIBD bidirectional radio receiver with connector included.

EPMB

1 Couple of external photocells designed for connection by Nice BlueBUS.

ELDC

1 LED flashing light with integrated aerial.

TS



















CORE Nice Wi-Fi-Radio Gateway.



IBT4N

Interface for connecting the O-View programming unit.

Pc./Pack 1



IT4WIFI

Smart Wi-fi interface to manage gates and garage doors by smartphone (*).

Pc./Pack 1



PS324

24 V battery with integrated battery charger.

Pc./Pack 1



PLA6 Rear bracket 250 mm long.

Pc./Pack 1



PLA14

Screw-adjustable rear bracket.

Pc./Pack 2



PLA15 Screw-adjustable front

bracket.

Pc./Pack 2



PLA₁₀

Vertical 12 V electric lock.



Pc./Pack 1



PLA11 Horizontal 12 V electric lock.

Pc./Pack 1



PLA13 Mechanical travel stops

for closing and opening manoeuvres.

Pc./Pack 4



Signboard.

TS

Pc./Pack 1

automate gates, garage doors or barrier gates.

See page 229.

SOLEMYO KIT

The solar power to

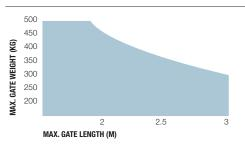
TECHNICAL SPECIFICATIONS

Code Des	escription	Pack/Pallet	
TOONA4024BDKCE Kit	t for automating swing gates with a leaf length of up to 3 m, 24 Vdc, surface mounted, with bidirectional	12	

Code	T04024	
ELECTRICAL DATA		
Power supply (Vdc)	24	
Absorption (A)	5	
Power (W)	120	
PERFORMANCE DATA		
Speed (m/s)	0,016	
Force (N)	1800	
Work cycle (cycles/hour)	95*	
DIMENSIONAL AND GENERAL DATA		
Protection level (IP)	44	
Working temp. (°C Min/Max)	-20 ÷ +50	
Dimensions (mm)	820x115x105 h	
Weight (kg)	6	

^{*} With optimal installation.

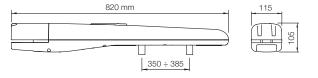
UTILISATION LIMITS



The shape, the height of the gate and the weather conditions can considerably reduce the values shown in the graph to the side.

Use in windy areas 230 Vac models.

DIMENSIONS



^{*} Not compatible with the Solemyo kit and PS324

Easy to install: after the gear motor has been assembled, all electrical connections are made from above.

Built-in capacitor.

User-friendly release with personalised Nice key and standard lock included.

Pre-assembled, travel stops on opening.

MC800 control unit:

- simple programming, by means of a single key;
- automatic memorization of limit switches on opening and closing with self-learning function;
- · automatic fault diagnostics;
- · programming of pause time;
- pedestrian pass door;
- provision for connection of latest generation resistive sensitive edges;
- programmable maintenance warning.

Nice **BiDirectional products** indicate the status of the automations and confirm correct reception of the command.

Discover the complete range of BiDirectional products on page 176.

Yubii is the new Nice ecosystem that connects all the automations in the home.

Discover all the benefits of the Yubii system on page





The kit contains:

WG4000

2 Surface-mounted electromechanical gear motors, with Nice key release and mechanical stop on opening.

Wingo4kit BD

For swing gates with leaves up to 2 m

ON3EBD

2 Transmitters 433.92 MHz, 3 channels, bidirectional

MC800

1 Control unit with OXIBD bidirectional radio receiver with connector included.

EPM

1 Pair of photocells for outdoor installation

ELAC

1 LED flashing light with integrated aerial.

TS













CORE Nice Wi-Fi-Radio Gateway.





IBT4N Interface for connecting the O-View programming unit.



IT4WIFI

phone.

Pc./Pack 1

Smart Wi-fi interface

PLA14 Screw-adjustable rear to manage gates and bracket. garage doors by smart-



Pc./Pack 2

PLA15 Screw-adjustable front bracket.

Pc./Pack 2

TECHNICAL SPECIFICATIONS

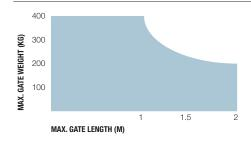
Code	Description	Pack/Pallet	
WINGO4BDKCE	Kit for automating swing gates with a leaf length of up to 2 m, surface mounted, with bidirectional technology	12	

N.B. The content of the package may vary: consult the retailer.

Code	WG4000	
ELECTRICAL DATA		
Power supply (Vac 50 Hz)*	230	
Absorption (A)	1,5	
Power (W)	200	
PERFORMANCE DATA		
Speed (m/s)	0,016	
Force (N)	1500	
Work cycle (cycles/hour)	30	
DIMENSIONAL AND GENERAL DATA		
Protection level (IP)	44	
Working temp. (°C Min/Max)	-20 ÷ +50	
Dimensions (mm)	770x98x95 h	
Weight (kg)	6	

^{* 60} Hz version available on request.

UTILISATION LIMITS



DIMENSIONS



Wingokit 4024 BD

For swing gates with leaves up to 2 m

Surface mounted 24 Vdc electromechanical gear motor.

Reliable and silent: patented layout of internal parts, fewer moving parts.

Easy to install: after the gear motor has been assembled, all electrical connections are made from above.

User-friendly release with personalised Nice key and standard lock included.

Pre-assembled, travel stops on opening.

Moonclever MC424L control unit:

- · built-in radio receiver:
- simple programming, by means of a single key;
- clutch with anti-crush safety feature;
- automatic memorization of limit switches on opening and closing with self-learning function;
- programming of pause time;
- pedestrian pass door;
- deceleration on opening and closing;
- obstacle detection system;
- can be linked to the 8.2 KOhm resistive sensitive
- · continues to work even during power failures using optional (PS124) batteries that fit inside the control unit.

Nice **BiDirectional products** indicate the status of the automations and confirm correct reception of the command.

Discover the complete range of BiDirectional products on page 176.

Yubii is the new Nice ecosystem that connects all the automations in the home.

Discover all the benefits of the Yubii system on page





The kit contains:

WG4024

2 Surface-mounted electromechanical gear motors, with Nice key release and mechanical stop on opening.

ON3EBD

2 Transmitters 433.92 MHz, 3 channels, bidirectional

MC424L

1 Control unit with built-in radio receiver and OXIBD bidirectional radio receiver with connector included.

EPM

1 Pair of photocells for outdoor installation

ELDC


1 LED flashing light with integrated aerial.

TS















Pack/Pallet

12



CORE Nice Wi-Fi-Radio Gateway.

Pc./Pack 1



IBT4N

Interface for connecting the O-View programming unit.

Pc./Pack 1



IT4WIFI

Smart Wi-fi interface to manage gates and garage doors by smart-phone (*).

Pc./Pack 1



PS124

24 V battery with integrated battery charger.

Pc./Pack 1



PLA14Screw-adjustable rear bracket.

Pc./Pack 2



PLA15 Screw-adjustable front bracket.

Pc./Pack 2



PLA10Vertical 12 V electric lock.

Pc./Pack 1



PLA11 Horizontal 12 V electric lock.

Pc./Pack 1

N.B. The content of the package may vary: consult the retailer.

Description

TECHNICAL SPECIFICATIONS

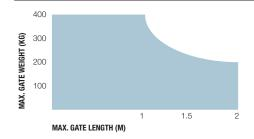
Code

WINGO4024BDKCE

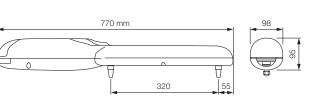
Cada	W04004
Code	WG4024
ELECTRICAL DATA	
Power supply (Vdc)	24
Absorption (A)	3,5
Power (W)	85
PERFORMANCE DATA	
Speed (m/s)	0,018
Force (N)	1500
Work cycle (cycles/hour)	30
DIMENSIONAL AND GENERAL DATA	
Protection level (IP)	44
Working temp. (°C Min/Max)	-20 ÷ +50
Dimensions (mm)	770x98x95 h
Weight (kg)	6

Kit for automating swing gates with a leaf length of up to 2 m, 24 Vdc, surface mounted, with bidirectional

UTILISATION LIMITS



DIMENSIONS





SOLEMYO KITThe solar power to automate gates, garage doors or barrier gates.

See page 229.

^{*} Not compatible with the Solemyo kit and PS124

Nice

Electromechanical gear motor, surface mounted.

Reliable and silent: patented layout of internal parts, fewer moving parts.

Easy to install: after the gear motor has been assembled, all electrical connections are made from above.

Built-in capacitor.

User-friendly release with personalised Nice key and standard lock included.

Pre-assembled, travel stops on opening.

MC800 control unit:

- simple programming, by means of a single key;
- automatic memorization of limit switches on opening and closing with self-learning function;
- · automatic fault diagnostics;
- · programming of pause time;
- pedestrian pass door;
- provision for connection of latest generation resistive sensitive edges;
- programmable maintenance warning.

Nice **BiDirectional products** indicate the status of the automations and confirm correct reception of the command.

Discover the complete range of BiDirectional products on page 176.

Yubii is the new Nice ecosystem that connects all the automations in the home.

Discover all the benefits of the Yubii system on page





The kit contains:

WG5000

2 Surface-mounted electromechanical gear motors, with Nice key release and mechanical stop on opening.

Wingo5kit BD

For swing gates with leaves up to 3.5 m

ON3EBD

2 Transmitters 433.92 MHz, 3 channels, bidirectional

MC800

1 Control unit with OXIBD bidirectional radio receiver with connector included.

EPM

1 Pair of photocells for outdoor installation


ELAC

1 LED flashing light with integrated aerial.

TS















CORENice Wi-Fi-Radio
Gateway.



IBT4N

Interface for connecting the O-View programming unit.

Pc./Pack 1



IT4WIFI

Smart Wi-fi interface to manage gates and garage doors by smartphone.

Pc./Pack 1



PLA6

Rear bracket 250 mm long.

Pc./Pack 1



PLA8Screw-adjustable front bracket.

Pc./Pack 1



PLA₁₀

Vertical 12 V electric lock (required for gates longer than 3 m).

Pc./Pack 1



PLA11

Horizontal 12 V electric lock (required for gates longer than 3 m).

Pc./Pack 1

TECHNICAL SPECIFICATIONS

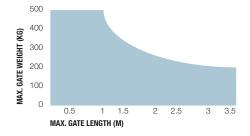
Code	Description	Pack/Pallet	Т
WING05BDKCE	Kit for automating swing gates with a leaf length of up to 3.5 m, surface mounted, with bidirectional technology	12	

N.B. The content of the package may vary: consult the retailer.

Code	WG5000	
ELECTRICAL DATA		
Power supply (Vac 50 Hz)*	230	
Absorption (A)	1,5	
Power (W)	200	
PERFORMANCE DATA		
Speed (m/s)	0,013	
Force (N)	1700	
Work cycle (cycles/hour)	30	
DIMENSIONAL AND GENERAL DATA		
Protection level (IP)	44	
Working temp. (°C Min/Max)	-20 ÷ +50	
Dimensions (mm)	920x98x95 h	
Weight (kg)	6	

^{* 60} Hz version available on request.

UTILISATION LIMITS



DIMENSIONS



Wingokit 5024 BD

For swing gates with leaves up to 3.5 m

Surface mounted 24 Vdc electromechanical gear motor.

Reliable and silent: patented layout of internal parts, fewer moving parts.

Easy to install: after the gear motor has been assembled, all electrical connections are made from above.

User-friendly release with personalised Nice key and standard lock included.

Pre-assembled, travel stops on opening.

Moonclever MC424L control unit:

- · built-in radio receiver;
- simple programming, by means of a single key;
- clutch with anti-crush safety feature;
- automatic memorization of limit switches on opening and closing with self-learning function;
- programming of pause time;
- · pedestrian pass door;
- · deceleration on opening and closing;
- obstacle detection system;
- can be linked to the 8.2 KOhm resistive sensitive edge;
- continues to work even during power failures using optional (PS124) batteries that fit inside the control unit.

Nice **BiDirectional products** indicate the status of the automations and confirm correct reception of the command.

Discover the complete range of BiDirectional products on page 176.

Yubii is the new Nice ecosystem that connects all the automations in the home.

Discover all the benefits of the Yubii system on page 170





The kit contains:

WG5024

2 Surface-mounted electromechanical gear motors, with Nice key release and mechanical stop on opening.

ON3EBD

2 Transmitters 433.92 MHz, 3 channels, bidirectional

MC424L

1 Control unit with built-in radio receiver and OXIBD bidirectional radio receiver with connector included.

EPM

1 Pair of photocells for outdoor installation

ELDC

1 LED flashing light with integrated aerial.

TS

















CORE Nice Wi-Fi-Radio Gateway.



IBT4N

Interface for connecting the O-View programming unit.

Pc./Pack 1



IT4WIFI

Smart Wi-fi interface to manage gates and garage doors by smartphone (*).

Pc./Pack 1



PS124

24 V battery with integrated battery charger.

Pc./Pack 1



PLA6 Rear bracket 250 mm long.

Pc./Pack 1



PLA8 Screw-adjustable front

bracket. Pc./Pack 1



PLA₁₀

Vertical 12 V electric lock (required for gates longer than 3 m).

Pc./Pack 1



PLA11

lock (required for gates longer than 3 m).

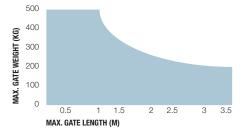


Horizontal 12 V electric

Pc./Pack 1

DIMENSIONS

Kit for automating swing gates with a leaf length of up to 3.5 m, 24 Vdc, surface mounted, with bidirectional



TECHNICAL SPECIFICATIONS

Description

N.B. The content of the package may vary: consult the retailer.

Code

Code

WING05024BDKCE

ELECTRICAL DATA

Power supply (Vdc)

PERFORMANCE DATA

Work cycle (cycles/hour) DIMENSIONAL AND GENERAL DATA

Working temp. (°C Min/Max)

UTILISATION LIMITS

Protection level (IP)

Dimensions (mm)

Weight (kg)

Absorption (A)

Power (W)

Speed (m/s)

Force (N)



WG5024

24

3,5

85

0,016

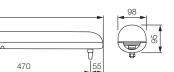
1500

30

44

 $-20 \div +50$ 920x98x95 h

6



Pack/Pallet

12



SOLEMYO KIT The solar power to automate gates, garage doors or barrier gates.

See page 229.

^{*} Not compatible with the Solemyo kit and PS124

Nice



Oltre 1824

For swing gates with leaves up to 1.8 m and 100 kg

Concealed motor for swing gates.

24 Vdc irreversible electromechanical gear motor.

Minimum visual impact: the motor is small enough to be easily installed inside the profiles of the gate leaf or in very slim posts (with a minimum diameter of 55 mm).

Easy to install: the bottom-up installation simplifies fixing of the motor inside the post.

Resistant: die-cast aluminium structure, IP67, resists the most severe weather conditions.

Quick and reliable: complete opening (90°) of the leaf in about 10 seconds. Oltre has been tested for use at 60 cycles/hour, making it suitable for all contexts with

Safe: easy-to-use external manual release: the gate can always be opened manually, without having to take it

Dedicated Moonclever MC824L control unit:

- easy to programme;
- · automatic memorization of limit switches on opening and closing with self-learning function;
- · automatic fault diagnostics;
- · programming of pause time;
- · pedestrian pass door;
- · deceleration on opening and closing;
- obstacle detection with dual technology;
- operation in event of power failure by means of optional rechargeable batteries (PS324);
- provision for connection of resistive sensitive edges.

Nice **BiDirectional products** indicate the status of the automations and confirm correct reception of the command.

Discover the complete range of BiDirectional products on page 176.

Yubii is the new Nice ecosystem that connects all the automations in the home.

Discover all the benefits of the Yubii system on page 170.



PS324

Pc./Pack 1



CORENice Wi-Fi-Radio
Gateway.

Pc./Pack 1



IT4WIFI

Smart Wi-fi interface to manage gates and garage doors by smart-phone (*).

Pc./Pack 1



PLA10

24 V battery with integrated battery charger. Vertical 12 V electric lock.

Pc./Pack 1



PLA11 Horizontal 12 V electric lock.

Pc./Pack 1



TSSignboard.

Pc./Pack 1



SOLEMYO KIT

The solar power to automate gates, garage doors or barrier gates.

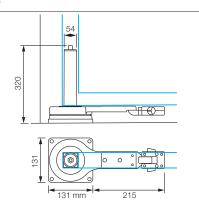
See page 229.

TECHNICAL SPECIFICATIONS

Code	Description	Pack/Pallet
OLTRE1824	24 Vdc irreversible for installation on post or leaf profile, with release lever	20

Code	OLTRE1824	
ELECTRICAL DATA		
Power supply (Vdc)	24	
Absorption (A)	1	
Power (W)	25	
PERFORMANCE DATA		
Speed (rpm)	1,5	
Torque (Nm)	150	
Work cycle (cycles/hour)	60	
DIMENSIONAL AND GENERAL DATA		
Protection level (IP)	67	
Working temp. (°C Min/Max)	-20 ÷ +50	
Dimensions (mm)	305x145x346 h	
Weight (kg)	5,5	

DIMENSIONS



COMPATIBILITY TABLE WITH CONTROL SYSTEMS AND ACCESSORIES

			cont	rol ur	it/re	ceive	r				trans	mitte	r						ph	otoce	ells					flas	hing	light
code	MC200 / Built-in*	MC800 / OXI /	DPRO500 / OXI / OXIBD / OXILR	DPR0924 / 0XI / 0XIBD / 0XILR	MC424L / Built-in* / OXI / OXIBD / OXILR	MC824H / OXI / OXIBD / OXILR	MC824HR / OXI / OXIBD / OXILR	MC824L / OXI / OXIBD / OXILR	ERA INTI	ERA ONE	ERA ONE BD	ERA ONE LR	ERA FLOR	NICEWAY	EPS	EPM	EPL	EPSB	EPMB	EPLB	EPMOW	F210	FT210	F210B	FT210B	ELAC	ELDC	WLT
LTRE1824								•	•	•	•	•	•	•				•	•	•	•			•			•	•

^{*} Radio receiver incompatible with Opera system

* Not compatible with the Solemyo kit and PS324

Nice

BiDi

Yubii

SOLEMYO



BLUEBUS

BUS 2

Walkykit 1024 BD

For swing gates with leaves up to 1.8 m



Especially suited to gates in wood or PVC.

Irreversible electromechanical gear motor at 24 Vdc, with articulated arm.

Ultra compact: ideal for pedestrian gates, recommended for small posts (width 8 cm).

Safe: thanks to the irreversible motor and anti-shear arm with built-in mechanical stop on closure (with installation of entire arm).

Practical: the articulated arm enables installation in specific conditions, such as in the presence of small walls or obstacles adjacent to the post.

Quick: no waiting in front of the gate, just 7 seconds to open or close (in optimal installation conditions, with reduced arm and 90° opening).

Convenient: incorporable flashing Led indicator, with courtesy light function (WLT, optional); rapid motor release for manual movement of the gate.

Built-in control unit:

- · simple programming;
- automatic memorization of limit switches on opening and closing with self-learning function;
- automatic fault diagnostics;
- · programming of pause time;
- pedestrian pass door;
- · deceleration on opening and closing;
- provision for connection of latest generation resistive sensitive edges.

No black out: with the optional batteries (PS424) housed inside the gear motor.

Nice **BiDirectional products** indicate the status of the automations and confirm correct reception of the command.

Discover the complete range of BiDirectional products on page 176.

Yubii is the new Nice ecosystem that connects all the automations in the home.

Discover all the benefits of the Yubii system on page 170.



The kit contains:

WL1024C

1 Electromechanical gearmotor, surface mounted, with built-in control unit and OXIBD bidirectional radio receiver with connector included.



ON3EBD

2 Transmitters 433.92 MHz, 3 channels, bidirectional

TS







CORENice Wi-Fi-Radio
Gateway.



Smart Wi-fi interface to manage gates and garage doors by smart-phone (*).

Pc./Pack 1

IT4WIFI



PS424Buffer battery.

Pc./Pack 1



PLA10Vertical 12 V electric lock.

Pc./Pack 1



PLA11 Horizontal 12 V electric lock.

Pc./Pack 1



WLT

WLA1

WL1024C.

Pc./Pack 1

Spare control unit, for

Multi-function LED indicator. See page 227.

Pc./Pack 1



SOLEMYO KITThe solar power to automate gates, garage doors or barrier gates.

See page 229.

TECHNICAL SPECIFICATIONS

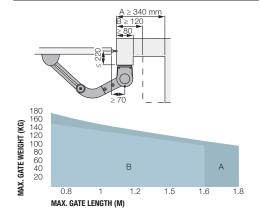
Code	Description	Pack/Pallet
WALKY1024BDKCE	Kit for swing gates with a leaf length of up to 1.8 m, 24 Vdc, with articulated arm, surface mounted, with bidirectional technology	18

N.B. The content of the package may vary: consult the retailer.

Code	WL1024C	
ELECTRICAL DATA		
Power supply (Vac 50/60 Hz)	230	
Absorption (A)	0,8	
Power (W)	120	
PERFORMANCE DATA		
Speed (rpm)	1,5 - 2,2	
Torque (Nm)	120	
Work cycle (cycles/hour)	50	
DIMENSIONAL AND GENERAL DATA		
Protection level (IP)	44	
Working temp. (°C Min/Max)	-20 ÷ +50	
Dimensions (mm)	90x125x385 h	
Weight (kg)	4,8	

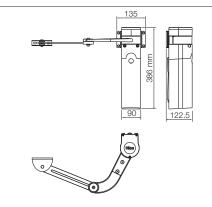
UTILISATION LIMITS

DIMENSIONS



A Entire arm - B Reduced arm

The shape, the height of the gate and the weather conditions can considerably reduce the values shown in the graph to the side.



^{*} Not compatible with the Solemyo kit and PS424

Walkykit 2024 BD

For swing gates with leaves up to 1.8 m



Especially suited to gates in wood or PVC.

Irreversible electromechanical gear motor at 24 Vdc, with articulated arm.

Ultra compact: ideal for pedestrian gates, recommended for small posts (width 8 cm).

Safe: thanks to the irreversible motor and anti-shear arm with built-in mechanical stop on closure (with installation of entire arm).

Practical: the articulated arm enables installation in specific conditions, such as in the presence of small walls or obstacles adjacent to the post.

Quick: no waiting in front of the gate, just 7 seconds to open or close (in optimal installation conditions, with reduced arm and 90° opening).

Convenient: incorporable flashing Led indicator, with courtesy light function (WLT, optional); rapid motor release for manual movement of the gate.

Built-in control unit:

- simple programming;
- automatic memorization of limit switches on opening and closing with self-learning function;
- automatic fault diagnostics;
- programming of pause time;
- · pedestrian pass door;
- · deceleration on opening and closing;
- provision for connection of latest generation resistive sensitive edges.

No black out: with the optional batteries (PS424) housed inside the gear motor.

Nice **BiDirectional products** indicate the status of the automations and confirm correct reception of the command.

Discover the complete range of BiDirectional products on page 176.

Yubii is the new Nice ecosystem that connects all the automations in the home.

Discover all the benefits of the Yubii system on page 170.



The kit contains:

WL1024C + WL1024

2 Electromechanical gearmotors, surface mounted; WL1024C (with control unit and OXIBD bidirectional radio receiver with connector included), WL1024 (without control unit).



ON3EBD

2 Transmitters 433.92 MHz, 3 channels, bidirectional

EPMB

1 Couple of external photocells designed for connection by Nice BlueBUS.

WLT

1 Flashing light.

TS











CORENice Wi-Fi-Radio
Gateway.



Smart Wi-fi interface to manage gates and garage doors by smart-phone (*).

Pc./Pack 1

IT4WIFI



PS424

Buffer battery.

Pc./Pack 1



PLA10Vertical 12 V electric lock.

Pc./Pack 1



PLA11

Horizontal 12 V electric lock.

Pc./Pack 1



WLT

WLA1

WL1024C.

Pc./Pack 1

Spare control unit, for

Multi-function LED indicator. See page 227.

Pc./Pack 1



SOLEMYO KIT
The solar power to

automate gates, garage doors or barrier gates.

See page 229.

TECHNICAL SPECIFICATIONS

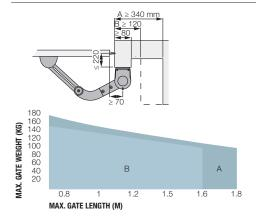
-	Code	Description	Pack/Pallet
	WALKY2024BDKCE	Kit for automating swing gates with a leaf length of up to 1.8 m, 24 Vdc, with articulated arm, surface mounted, with bidirectional technology	18

N.B. The content of the package may vary: consult the retailer.

Code	WL1024C	WL1024						
ELECTRICAL DATA								
Power supply (Vac 50/60 Hz)	230	-						
Power supply (Vdc)	-	24						
Absorption (A)	0,8	2						
Power (W)	120 30							
PERFORMANCE DATA								
Speed (rpm)	1,5 - 2,2							
Torque (Nm)	1:	20						
Work cycle (cycles/hour)	5	0						
DIMENSIONAL AND GENERAL DATA								
Protection level (IP)	4	4						
Working temp. (°C Min/Max)	-20 ÷ +50							
Dimensions (mm)	90x125	90x125x385 h						
Weight (kg)	4,8	4,3						

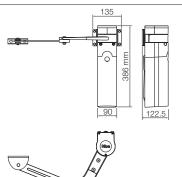
UTILISATION LIMITS

DIMENSIONS



A Entire arm - B Reduced arm

The shape, the height of the gate and the weather conditions can considerably reduce the values shown in the graph to the side.



For sliding gates

Barrier gate operator systems

For garage and industrial doors

^{*} Not compatible with the Solemyo kit and PS424

Nice










Hopp

For swing gates with leaves up to 2.4 m, ideal for large columns



Ideal for intensive use.

Irreversible electromechanical 24 Vdc gear motor with articulated arm, surface mounted.

Two irreversible 24 Vdc versions with micrometric adjustment mechanical stops on opening and closing: with built-in control unit (HO7124) and without control unit (HO7224).

Powerful thanks to the 250 Nm torque.

Resistant and compact: 180 mm in width, ideal for any kind of post. Small shockproof body with aluminium base.

Sturdy, aluminium anti-shearing arm.

Easy to install: thanks to the new fixing bracket with quick connector for the motor. No welding.

Sophisticated electronics with the built-in control unit, ust 3 keys to manage all programming operations:

- obstacle detection and possibility of connecting to 8.2 KOhm sensitive edge, fototest;
- · automatic fault diagnostics;
- · automatic memorization of limit switches on opening and closing with self-learning function;
- · possibility of configuring the stop input in self-learning mode, NO, NC and the latest generation 8.2 KOhm resistive sensitive edges;
- deceleration on opening and closing;
- simple connection of pairs of additional photocells;
- programming of pause time;
- pedestrian open and partial open;
- · clutch with anti-crush safety feature.

Energy saving with no black outs: 3 standby modes to reduce mains consumption, or battery power consumption if connected to the Solemyo kit. Operation in the event of a power failure thanks to the optional batteries (PS124).

Everything under control: thanks to compatibility for operation with Opera BUS T4, the unit O-Viewcan be used to expand the options of programming, control and diagnostics of the automation on site and remotely.

Nice **BiDirectional products** indicate the status of the automations and confirm correct reception of the command.

Discover the complete range of BiDirectional products on page 176.

Yubii is the new Nice ecosystem that connects all the automations in the home.

Discover all the benefits of the Yubii system on page 170.



CORENice Wi-Fi-Radio
Gateway.



IT4WIFI

Smart Wi-fi interface to manage gates and garage doors by smart-phone (*).

Pc./Pack 1



POA3

Spare control unit, for HO7124.

Pc./Pack 1



PS124

24 V battery with integrated battery charger.

Pc./Pack 1



PLA10Vertical 12 V electric lock.

Pc./Pack 1



PLA11

Horizontal 12 V electric lock.

Pc./Pack 1



KIO

Key-operated selector switch for low voltage contacts, with release mechanism for metal cord.

Pc./Pack 1



KA1

6 m cable release kit for KIO.

Pc./Pack 1



TSSignboard.

Pc./Pack 1



SOLEMYO KIT

The solar power to automate gates, garage doors or barrier gates.

See page 229.

UTILISATION LIMITS

250 250 225 200 200 1 1.2 1.4 1.6 1.8 2 2.2 2.4 MAX. GATE LENGTH (M)

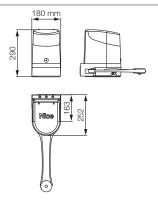
The shape, the height of the gate and the weather conditions can considerably reduce the values shown in the graph to the side.

TECHNICAL SPECIFICATIONS

Code	Description	Pack/Pallet
H07124	Irreversible 24 Vdc, complete with articulated arm and built-in control unit	12
H07224	Irreversible 24 Vdc, complete with articulated arm without control unit	12

Code	H07124	H07224
ELECTRICAL DATA		
Power supply (Vac 50/60 Hz)	230	-
Power supply (Vdc)	-	24
Absorption (A)	1,3	4
Power (W)	280	100
PERFORMANCE DATA		
Speed (rpm)	1,	,68
Torque (Nm)	2	50
Work cycle (cycles/hour)	3	35
DIMENSIONAL AND GENERAL DATA		
Protection level (IP)	5	54
Working temp. (°C Min/Max)	-20 -	÷ +50
Dimensions (mm)	252x18	30x290 h
Weight (kg)	9	6,5

DIMENSIONS



COMPATIBILITY TABLE WITH CONTROL SYSTEMS AND ACCESSORIES

		rece	eiver			transmitter					photocells										flashing light			
Code	Built-in*	IX0	OXIBD	OXILR	ERA INTI	ERA ONE	ERA ONE BD	ERA ONE LR	ERA FLOR	NICEWAY	EPS	EPM	Td3	EPSB	EPMB	EPLB	EPMOW	F210	FT210	F210B	FT210B	ELAC	DOTE	WLT
H07124		•	•	•	•	•	•	•	•	•				•	•	•	•			•			•	•

^{*} Radio receiver incompatible with Opera system

^{*} Not compatible with the Solemyo kit and PS124

Hoppkit BD

large columns

For swing gates with leaves up to 2.4 m, ideal for

Ideal for intensive use.

Irreversible electromechanical 24 Vdc gear motor with articulated arm, surface mounted.

Two irreversible 24 Vdc versions with micrometric adjustment mechanical stops on opening and closing: with built-in control unit (HO7124) and without control unit (HO7224).

Powerful thanks to the 250 Nm torque.

Resistant and compact: 180 mm in width, ideal for any kind of post. Small shockproof body with aluminium

Sturdy, aluminium anti-shearing arm.

Easy to install: thanks to the new fixing bracket with quick connector for the motor. No welding.

Sophisticated electronics with the built-in control unit, ust 3 keys to manage all programming operations:

- obstacle detection and possibility of connecting to 8.2 KOhm sensitive edge, fototest;
- · automatic fault diagnostics;

- automatic memorization of limit switches on opening and closing with self-learning function;
- · possibility of configuring the stop input in self-learning mode, NO, NC and the latest generation 8.2 KOhm resistive sensitive edges:
- deceleration on opening and closing;
- simple connection of pairs of additional photocells;
- · programming of pause time;
- pedestrian open and partial open;
- clutch with anti-crush safety feature.

Energy saving with no black outs: 3 standby modes to reduce mains consumption, or battery power consumption if connected to the Solemyo kit. Operation in the event of a power failure thanks to the optional batteries (PS124).

Everything under control: thanks to compatibility for operation with Opera BUS T4, the unit O-Viewcan be used to expand the options of programming, control and diagnostics of the automation on site and remotely.

Nice BiDirectional products indicate the status of the automations and confirm correct reception of the command.

Discover the complete range of BiDirectional products on page 176.

Yubii is the new Nice ecosystem that connects all the automations in the home.

Discover all the benefits of the Yubii system on page





The kit contains:

HO7124 + HO7224

2 Electromechanical gearmotors, surface mounted; HO7124 (with control unit and OXIBD bidirectional radio receiver with connector included), HO7224 (without control unit).



ON3EBD

2 Transmitters 433.92 MHz, 3 channels, bidirectional

EPMB

1 Couple of external photocells designed for connection by Nice BlueBUS.

ELDC

1 LED flashing light with integrated aerial.

TS













CORE Nice Wi-Fi-Radio Gateway.



IT4WIFI

Smart Wi-fi interface to manage gates and garage doors by smartphone (*).

Pc./Pack 1



PS124

Spare control unit, for 24 V battery with integrated battery charger.

Pc./Pack 1



PLA₁₀ Vertical 12 V electric lock.

Pc./Pack 1



PLA11 Horizontal 12 V electric

Pc./Pack 1

lock.



KIO

POA3

HO7124.

Pc./Pack 1

Key-operated selector switch for low voltage contacts, with release mechanism for metal cord.

Pc./Pack 1



KA1

6 m cable release kit for KIO.

Pc./Pack 1



SOLEMYO KIT The solar power to automate gates, garage

doors or barrier gates.

See page 229.

TECHNICAL SPECIFICATIONS

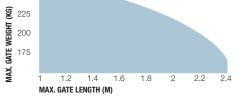
Code	Description	Pack/Pallet	
HOPPBDKCE	Kit for automating swing gates with a leaf length of up to 2.4 m, 24 Vdc, surface mounted, with bidirectional technology	12	

N.B. The content of the package may vary: consult the retailer.

Code	H07124	H07224				
ELECTRICAL DATA						
Power supply (Vac 50/60 Hz)	230	-				
Power supply (Vdc)	-	24				
Absorption (A)	1,3	4				
Power (W)	280	100				
PERFORMANCE DATA						
Speed (rpm)	1,68					
Torque (Nm)	25	50				
Work cycle (cycles/hour)	3	5				
DIMENSIONAL AND GENERAL DATA						
Protection level (IP)	5	4				
Working temp. (°C Min/Max)	-20 ÷ +50					
Dimensions (mm)	252x18i	0x290 h				
Weight (kg)	9	6,5				

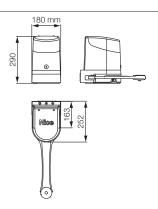
UTILISATION LIMITS

≥ 500 mm 250



The shape, the height of the gate and the weather conditions can considerably reduce the values shown in the graph to the side.

DIMENSIONS



^{*} Not compatible with the Solemyo kit and PS124

Nice

Hyke

with large posts

For swing gates with leafs of up to 3.5 m, including







Ideal for intensive use.

24 Vdc electromechanical gear motor with articulated arm, surface mounted, with magnetic encoder.

Reliability and durability over time: thanks to the housing in aluminium with polyester paint finish, resistant to atmospheric agents.

Safe: obstacle detection system and monitoring of the motor absorption during movement, self-diagnosis by means of a flashing light, courtesy LED light.

The latest generation optical and resistive 8.2 KOhm sensitive edges can also be connected.

Two irreversible 24 Vdc versions with limit switches on opening and closing: with built-in control unit (HK7024) and without control unit (HK7224).

Practical and quick installation: the articulated arm is adjustable in length for maximum flexibility.

Simple and precise limit switch adjustment: mechanical stops and micrometric adjustment screws.

Easy to operate release lever: with metal lock and personalised Nice key. With provision for cable control.

Savings, respect for the environment, and autonomy: when connected to the buffer battery or Solemyo kit, consumption on standby is just 0.1 W.

No black out: with the optional batteries (PS124) housed inside the gear motor.

Built-in control unit (HK7024):

- simple programming, by means of a single key;
- automatic memorization of limit switches on opening and closing with self-learning function;
- · automatic fault diagnostics;
- · programming of pause time;
- · pedestrian pass door;
- · deceleration on opening and closing;
- obstacle detection with dual technology;
- provision for connection of latest generation resistive sensitive edges.

Nice **BiDirectional products** indicate the status of the automations and confirm correct reception of the command.

Discover the complete range of BiDirectional products on page 176.

Yubii is the new Nice ecosystem that connects all the automations in the home.

Discover all the benefits of the Yubii system on page 170.





CORE Nice Wi-Fi-Radio Gateway.



IBT4N

Interface for connecting the O-View programming unit.

Pc./Pack 1



IT4WIFI

Smart Wi-fi interface to manage gates and garage doors by smartphone (*).

Pc./Pack 1



HKA2

Spare control unit, for HK7024.

Pc./Pack 1



PS124 24 V battery with integrated battery charger.

Pc./Pack 1



PLA₁₀

Vertical 12 V electric lock (required for gates longer than 3 m).

Pc./Pack 1



PLA11

Horizontal 12 V electric lock (required for gates longer than 3 m).

Pc./Pack 1



KIO

Key-operated selector switch for low voltage contacts, with release mechanism for metal cord.

Pc./Pack 1



KA1 6 m cable release kit for KIO.

Pc./Pack 1



Signboard.

Pc./Pack 1

See page 229.



SOLEMYO KIT

The solar power to automate gates, garage doors or barrier gates.

TECHNICAL SPECIFICATIONS

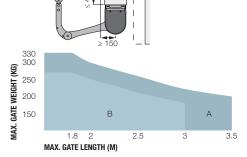
Code	Description	Pack/Pallet
HK7024	Irreversible 24 Vdc, complete with articulated arm and built-in control unit	12
HK7224	Irreversible 24 Vdc, complete with articulated arm without control unit	12

Code	HK7024	HK7224				
ELECTRICAL DATA	<u> </u>					
Power supply (Vac 50/60 Hz)	230	-				
Power supply (Vdc)	-	24				
Absorption (A)	1,5	6				
Power (W)	300	140				
PERFORMANCE DATA						
Speed (rpm)	1,5					
Torque (Nm)	50	00				
Work cycle (cycles/hour)	4	0				
DIMENSIONAL AND GENERAL DATA						
Protection level (IP)	5	4				
Working temp. (°C Min/Max)	-20 ÷	- +50				
Dimensions (mm)	290x210	0x320 h				
Weight (kg)	10,5	9,5				

210 mm

UTILISATION LIMITS

DIMENSIONS A ≥ 650 mm B ≥ 300



A Entire arm - B Reduced arm

The shape, the height of the gate and the weather conditions can considerably reduce the values shown in the graph to the side.

COMPATIBILITY TABLE WITH CONTROL SYSTEMS AND ACCESSORIES

	receiver				transmitter						photocells											flashing light		
Code	Built-in*	IXO	OXIBD	OXILR	ERA INTI	ERA ONE	ERA ONE BD	ERA ONE LR	ERA FLOR	NICEWAY	EPS	EPM	Td3	EPSB	EPMB	влаз	EPMOW	F210	FT210	F210B	FT210B	ELAC	DOTE	WLT
HK7024		•	•	•	•	•	•	•	•	•				•	•	•	•			•			•	•

^{*} Radio receiver incompatible with Opera system



^{*} Not compatible with the Solemyo kit and PS124

Hykekit BD

For swing gates with leafs of up to 3.5 m, including with large posts



Ideal for intensive use.

24 Vdc electromechanical gear motor with articulated arm, surface mounted, with magnetic encoder.

Reliability and durability over time: thanks to the housing in aluminium with polyester paint finish, resistant to atmospheric agents.

Safe: obstacle detection system and monitoring of the motor absorption during movement, self-diagnosis by means of a flashing light, courtesy LED light.

The latest generation optical and resistive 8.2 KOhm sensitive edges can also be connected.

Two irreversible 24 Vdc versions with limit switches on opening and closing: with built-in control unit (HK7024) and without control unit (HK7224).

Practical and quick installation: the articulated arm is adjustable in length for maximum flexibility.

Simple and precise limit switch adjustment: mechanical stops and micrometric adjustment screws.

Easy to operate release lever: with metal lock and personalised Nice key. With provision for cable control.

Savings, respect for the environment, and autonomy: when connected to the buffer battery or Solemyo kit, consumption on standby is just 0.1 W.

No black out: with the optional batteries (PS124) housed inside the gear motor.

Built-in control unit (HK7024):

- simple programming, by means of a single key;
- · automatic memorization of limit switches on opening and closing with self-learning function;
- · automatic fault diagnostics:
- programming of pause time;
- pedestrian pass door;
- deceleration on opening and closing;
- obstacle detection with dual technology;
- provision for connection of latest generation resistive sensitive edges.

Nice **BiDirectional products** indicate the status of the automations and confirm correct reception of the command.

Discover the complete range of BiDirectional products on page 176.

Yubii is the new Nice ecosystem that connects all the automations in the home.

Discover all the benefits of the Yubii system on page



The kit contains:

HK7024 + HK7224

2 Electromechanical gearmotors, surface mounted: HK7024 (with control unit and OXIBD bidirectional radio receiver with connector included), HK7224 (without control unit).



ON3EBD

2 Transmitters 433.92 MHz, 3 channels, bidirec-

EPMB

1 Couple of external photocells designed for connection by Nice BlueBUS.

ELDC

1 LED flashing light with integrated aerial.

TS











CORENice Wi-Fi-Radio
Gateway.



IBT4N

Interface for connecting the O-View programming unit.

Pc./Pack 1



IT4WIFI

Smart Wi-fi interface to manage gates and garage doors by smart-phone (*).

Pc./Pack 1



HKA2

Spare control unit, for HK7024.

Pc./Pack 1



PS12424 V battery with integrated battery charger.

Pc./Pack 1



PLA₁₀

Vertical 12 V electric lock (required for gates longer than 3 m).

Pc./Pack 1



PLA11

Horizontal 12 V electric lock (required for gates longer than 3 m).

Pc./Pack 1



KIO

Key-operated selector switch for low voltage contacts, with release mechanism for metal cord.

Pc./Pack 1



KA1 6 m cable release kit for KIO.

Pc./Pack 1



SOLEMYO KIT

The solar power to automate gates, garage doors or barrier gates.

See page 229.

TECHNICAL SPECIFICATIONS

Code	Description	Pack/Pallet
HYKEBDKCE	Kit for automating swing gates with a leaf length of up to 3,5 m, 24 Vdc, with articulated arm, surface mounted, with bidirectional technology	12

N.B. The content of the package may vary: consult the retailer.

Code	HK7024	HK7224
ELECTRICAL DATA		
Power supply (Vac 50/60 Hz)	230	-
Power supply (Vdc)	-	24
Absorption (A)	1,5	6
Power (W)	300	140
PERFORMANCE DATA		
Speed (rpm)	1	,5
Torque (Nm)	50	00
Work cycle (cycles/hour)	4	10
DIMENSIONAL AND GENERAL DATA		
Protection level (IP)	5	54
Working temp. (°C Min/Max)	-20 ÷	÷ +50
Dimensions (mm)	290x21	0x320 h
Weight (kg)	10,5	9,5

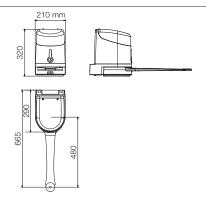
UTILISATION LIMITS

330 300 300 300 2210 250 250 200 8 1.8 2 2.5 3 3.5 MAX. GATE LENGTH (M)

A Entire arm - B Reduced arm

The shape, the height of the gate and the weather conditions can considerably reduce the values shown in the graph to the side.

DIMENSIONS



^{1 0.71} dolt 1

^{*} Not compatible with the Solemyo kit and PS124

large columns

Hyppo 7000

For swing gates with leaves up to 3 m, ideal for





BLUEBUS

230V

Electromechanical gear motor, surface mounted, also in 24 Vdc version with magnetic encoder, with articulated arm.

Single model for right and left leaves.

Two irreversible versions, with 230 Vac (HY7005) and 24 Vdc (HY7024) power supplies with magnetic encoder.

Easy and guick to install: thanks to fewer connections and nothing welded to the gates.

Pre-wired, incorporated double limit-switch both during opening and closing (HY7005).

Long-lasting: solid metal mechanics.

Compact: shockproof bodywork with no sharp corners.

Recommended control units: Moonclever MC800 for HY7005: Moonclever MC824H for HY7024.

24 Vdc version with magnetic encoder. **Perfect for** intensive use, compatible with the control unit Moonclever MC824H:

- simple programming, by means of a single key;
- · automatic memorization of limit switches on opening and closing with self-learning function;
- · automatic fault diagnostics;
- programming of pause time;
- · pedestrian pass door;
- · deceleration on opening and closing;
- obstacle detection with dual technology:
- · operation in event of power failure by means of optional rechargeable batteries (PS324);
- provision for connection of latest generation resistive sensitive edges.

Nice BiDirectional products indicate the status of the automations and confirm correct reception of the command.

Discover the complete range of BiDirectional products on page 176.

Yubii is the new Nice ecosystem that connects all the automations in the home.

Discover all the benefits of the Yubii system on page

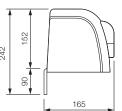


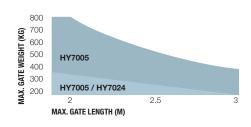
UTILISATION LIMITS

DIMENSIONS

350 mm

242 96 165

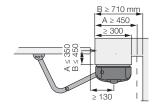




A Standard arm - B Arm with accessory

The shape, the height of the gate and the weather conditions can considerably reduce the values shown in the graph to the side.

Use in windy areas 230 Vac models.





CORE Nice Wi-Fi-Radio Gateway.



IBT4N

Interface for connecting the O-View programming unit.

Pc./Pack 1



IT4WIFI

Smart Wi-fi interface to manage gates and garage doors by smartphone (*).

Pc./Pack 1



HYA12

Longer articulated arm (see the layout).

Pc./Pack 1



PLA₁₀ Vertical 12 V electric lock.

Pc./Pack 1



PLA11

Horizontal 12 V electric lock.

Pc./Pack 1



KIO

Key-operated selector switch for low voltage contacts, with release mechanism for metal cord.



KA1

6 m cable release kit for KIO.

Pc./Pack 1

Pc./Pack 1

ACCESSORY FOR 24 V VERSION



TS Signboard.

Pc./Pack 1



PS324 24 V battery with integrated battery charger.

Pc./Pack 1



SOLEMYO KIT The solar power to

automate gates, garage doors or barrier gates.

See page 229.

TECHNICAL SPECIFICATIONS

Code	Description	Pack/Pallet
HY7024	Irreversible, 24 Vdc, with magnetic encoder, with shear-proof articulated arm, galvanized and painted	16
HY7005	Irreversible, 230 Vac, with sturdy articulated shear-proof arm, galvanized and painted, with limit switch on opening and closing	16

Code	HY7024	HY7005	
ELECTRICAL DATA	·		
Power supply (Vac 50 Hz)*	-	230	
Power supply (Vdc)	24	-	
Absorption (A)	5	1,2	
Power (W)	120	258	
PERFORMANCE DATA			
Speed (rpm)	2	1,7	
Torque (Nm)	250	400	
Work cycle (%)	80	30	
DIMENSIONAL AND GENERAL DATA			
Protection level (IP)	4	43	
Working temp. (°C Min/Max)	-20 ÷	÷ +50	
Dimensions (mm)	350x16	65x242 h	
Weight (kg)	1	13	

^{* 60} Hz version available on request.

COMPATIBILITY TABLE WITH CONTROL SYSTEMS AND ACCESSORIES

		CO	ntrol	unit/	recei	ver			1	rans	mitte	r						ph	otoce	ells					flas	hing	light
Code	MC200 / Built-in*	MC800 / OXI / OXIBD / OXILR	DPRO500 / OXI / OXIBD / OXILR	DPR0924 / 0XI / 0XIBD / 0XILR	MC424L / Built-in* / OXI / OXIBD / OXILR	MC824H / OXI / OXIBD / OXILR	MC824HR / OXI / OXIBD / OXILR	ERA INTI	ERA ONE	ERA ONE BD	ERA ONE LR	ERA FLOR	NICEWAY	EPS	EPM	EPL	EPSB	EPMB	EPLB	EPMOW	F210	FT210	F210B	FT210B	ELAC	ELDC	WLT
HY7024						•		•	•	•	•	•	•				•	•	•	•			•			•	•
HY7005		•						•	•	•	•	•	•	•	•	•					•	•			•		

^{*} Radio receiver incompatible with Opera system

^{*} Not compatible with the Solemyo kit.

BiDi

Yubii

SOLEMY



BLUEBUS

JS

S-Fab

For swing gates with leaves up to 2.3 m, underground installation, ultra compact

Foundation box with cataphoresis paint finish

Waterproof, with IP67 protection rating

Irreversible electromechanical 24 Vdc gear motor, ideal for intensive use

Sturdy and discreet: compact foundation box with a height of only 81 mm.

Steel with cataphoresis paint finish guarantees optimal resistance to corrosion, and thickness of 2.5 mm guarantees strength. All this in just 52 mm of protrusion from the ground.

Practical and quick installation: thanks to the exit lever on the gear motor attached directly on the leaf.

Opening up to 180° as standard.

Reliable and sturdy: the gear motor, in IP67 pressure die cast aluminium, suspended inside the housing to enable drainage of any deposits, ensures optimal water resistance.

Load-bearing foundation box with adjustable mechanical stops on opening and closing: the gear motor can also be installed later as required.

Practical release easy to operate from inside and outside, acting directly on the gear motor, easy to operate by means of the special key.

SFAB2024, compatible with the control unit Moonclever MC424L, and for operation with Solemyo and Opera systems:

- · built-in radio receiver;
- simple programming, by means of a single key;

- automatic memorization of limit switches on opening and closing with self-learning function;
- programming of pause time;
- · pedestrian pass door;
- deceleration on opening and closing;
- obstacle detection system;
- provision for connection of latest generation resistive sensitive edges;
- operation in event of power failure by means of optional rechargeable batteries (PS124) with compartment in control unit.

SFAB2124 with magnetic encoder, compatible with control unit Moonclever MC824H, with BlueBUS technology, and compatible for operation with Solemyo and Opera systems:

- simple programming, by means of a single key;
- automatic memorization of limit switches on opening and closing with self-learning function;
- · automatic fault diagnostics;
- with output for courtesy light and maintenance indicator:
- · speed settings on 5 levels;
- separate and configurable inputs for Step by Step, Open and Close;
- programming of pause time;
- · pedestrian pass door;
- deceleration on opening and closing;
- obstacle detection with dual technology;
- provision for connection of latest generation resistive sensitive edges;
- operation in event of power failure by means of optional rechargeable batteries (PS324).

Nice **BiDirectional products** indicate the status of the automations and confirm correct reception of the command.

Discover the complete range of BiDirectional products on page 176.

Yubii is the new Nice ecosystem that connects all the automations in the home.

Discover all the benefits of the Yubii system on page 170.

CORENice Wi-Fi-Radio
Gateway.



IBT4N

Interface for connecting the O-View programming unit.

Pc./Pack 1



IT4WIFI

Smart Wi-fi interface to manage gates and garage doors by smart-phone (*).

Pc./Pack 1



PS124

24 V battery with integrated battery charger.

Pc./Pack 1



PS32424 V battery with integrated battery charger.

Pc./Pack 1



PLA10

Vertical 12 V electric lock.

Pc./Pack 1



PLA11

Horizontal 12 V electric lock.

Pc./Pack 1



TS

Signboard.

Pc./Pack 1



SOLEMYO KIT

The solar power to automate gates, garage doors or barrier gates.

See page 229.

TECHNICAL SPECIFICATIONS

Code	Description	Pack/Pallet
SFAB2024	Irreversible, 24 Vdc	18
SFAB2124	Irreversible 24 Vdc version with magnetic encoder	18
SFABBOX	Externally foundation box, with cataphoresis paint finish. Complete with leaf coupling lever and mechanical stops on opening and closing	18

Code	SFAB2024	SFAB2124
ELECTRICAL DATA		
Power supply (Vdc)	24	
Absorption (A)	5	
Power (W)	120	
PERFORMANCE DATA		
Speed (rpm)	1,25	
Torque (Nm)	250	
Work cycle (cycles/hour)*	60	
DIMENSIONAL AND GENERAL DATA		
Protection level (IP)	67	
Working temp. (°C Min/Max)	-20 ÷ +50)
Dimensions (mm)	235x206x96.	5 h
Weight (kg)	6	

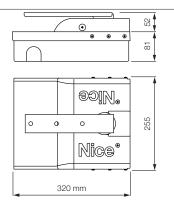
^{*} The indicated value has to be halved if the opening is up to 180°

UTILISATION LIMITS

400 WAY. GATE LENGTH (M)

The shape, the height of the gate and the weather conditions can considerably reduce the values shown in the graph to the side.

DIMENSIONS



COMPATIBILITY TABLE WITH CONTROL SYSTEMS AND ACCESSORIES

		CO	ntrol	unit/	recei	ver			1	rans	mitte	r						ph	otoce	ells					flas	hing	light
Code	MC200 / Built-in*	MC800 / 0XI / 0XIBD / 0XILR	DPRO500 / OXI / OXIBD / OXILR	DPR0924 / 0XI / 0XIBD / 0XILR	MC424L / Built-in* / OXI / OXIBD / OXILR	MC824H / OXI / OXIBD / OXILR	MC824HR / OXI / OXIBD / OXILR	ERA INTI	ERA ONE	ERA ONE BD	ERA ONE LR	ERA FLOR	NICEWAY	EPS	EPM	EPL	EPSB	EPMB	EPLB	EPMOW	F210	FT210	F210B	FT210B	ELAC	ELDC	WLT
SFAB2024					•			•	•	•	•	•	•	•	•	•					•	•				•	
SFAB2124						•		•	•	•	•	•	•				•	•	•	•			•				•

^{*} Radio receiver incompatible with Opera system

For sliding gates

Barrier gate operator systems

For garage and industrial doors

Control systems and accessories

Compatibility table and alphabetical index

^{*} Not compatible with the Solemyo kit, PS124 and PS324

S-Fabkit 2024 BD

For swing gates with leaves up to 2.3 m, underground installation, ultra compact



24 Vdc irreversible electromechanical gear motor.

Sturdy and discreet: compact foundation box with a height of only 81 mm.

Steel with cataphoresis paint finish guarantees optimal resistance to corrosion, and thickness of 2.5 mm guarantees strength. All this in just 52 mm of protrusion from the ground.

Practical and quick installation: thanks to the exit lever on the gear motor attached directly on the leaf.

Mechanical limit switches adjustable on opening and closing.

Opening up to 180° as standard.

Reliable and sturdy: the gear motor, in IP67 pressure die cast aluminium, suspended inside the housing to enable drainage of any deposits, ensures optimal water resistance.

Practical release easy to operate from inside and outside, acting directly on the gear motor, easy to operate by means of the special key.

New control unit Moonclever MC424L:

- built-in radio receiver;
- simple programming, by means of a single key;
- automatic memorization of limit switches on opening and closing with self-learning function;
- · programming of pause time;
- · pedestrian pass door;
- deceleration on opening and closing;
- obstacle detection system;
- provision for connection of latest generation resistive sensitive edges;
- operation in event of power failure by means of optional rechargeable batteries (PS124) with compartment in control unit.

Nice **BiDirectional products** indicate the status of the automations and confirm correct reception of the command.

Discover the complete range of BiDirectional products on page 176.

Yubii is the new Nice ecosystem that connects all the automations in the home.

Discover all the benefits of the Yubii system on page 170.



The kit contains:

SFAB2024

2 Gear motors.

SFABBOX

2 Foundation boxes



ON3EBD

2 Transmitters 433.92 MHz, 3 channels, bidirec-

MC424L

1 Control unit with built-in radio receiver and OXIBD bidirectional radio receiver with connector included.

EPM

1 Pair of photocells for outdoor installation

ELDC

1 LED flashing light with integrated aerial.

TS













CORE Nice Wi-Fi-Radio Gateway.



IBT4N

Interface for connecting the O-View programming unit.

Pc./Pack 1



IT4WIFI

Smart Wi-fi interface to manage gates and garage doors by smart-phone (*).

Pc./Pack 1



PS124

24 V battery with integrated battery charger.

Pc./Pack 1



PLA10Vertical 12 V electric lock.

Pc./Pack 1



PLA11Horizontal 12 V electric lock.

Pc./Pack 1



SOLEMYO KIT

The solar power to automate gates, garage doors or barrier gates.

See page 229.

TECHNICAL SPECIFICATIONS

Code	Description	Pack/Pallet
SFAB2024BDKCE	Kit for automating swing gates with a leaf length of up to 2.3 m, 24 Vdc, underground installation, with bidirectional technology	12

N.B. The content of the package may vary: consult the retailer.

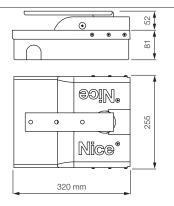
Code	SFAB2024	
ELECTRICAL DATA		
Power supply (Vdc)	24	
Absorption (A)	5	
Power (W)	120	
PERFORMANCE DATA		
Speed (rpm)	1,25	
Torque (Nm)	250	
Work cycle (cycles/hour)*	60	
DIMENSIONAL AND GENERAL DATA		
Protection level (IP)	67	
Working temp. (°C Min/Max)	-20 ÷ +50	
Dimensions (mm)	235x206x96.5 h	
Weight (kg)	6	

DIMENSIONS

UTILISATION LIMITS

400 **WY CATE MEGH (KG)**1.5 2 2.3 MAX. GATE LENGTH (M)

The shape, the height of the gate and the weather conditions can considerably reduce the values shown in the graph to the side.



^{*} The indicated value has to be halved if the opening is up to 180°

 $^{^{\}ast}$ Not compatible with the Solemyo kit and PS124

S-Fabkit 2124 BD

For swing gates with leaves up to 2.3 m,

underground installation, ultra compact

Irreversible electromechanical gear motor 24 Vdc with magnetic encoder.

Sturdy and discreet: compact foundation box with a height of only 81 mm.

Steel with cataphoresis paint finish guarantees optimal resistance to corrosion, and thickness of 2.5 mm guarantees strength. All this in just 52 mm of protrusion from the ground.

Practical and quick installation: thanks to the exit lever on the gear motor attached directly on the leaf.

Mechanical limit switches adjustable on opening and closing.

Opening up to 180° as standard.

Reliable and sturdy: the gear motor, in IP67 pressure die cast aluminium, suspended inside the housing to enable drainage of any deposits, ensures optimal water resistance.

Practical release easy to operate from inside and outside, acting directly on the gear motor, easy to operate by means of the special key.

Control unit Moonclever MC824H, with BlueBUS technology, and compatible for operation with Solemyo and Opera systems:

- easy to programme;
- · automatic memorization of limit switches on opening and closing with self-learning function;
- automatic fault diagnostics;
- · programming of pause time;
- · pedestrian pass door;
- deceleration on opening and closing;
- obstacle detection with dual technology;
- · operation in event of power failure by means of optional rechargeable batteries (PS324);
- provision for connection of latest generation resistive sensitive edges.

Nice **BiDirectional products** indicate the status of the automations and confirm correct reception of the command.

Discover the complete range of BiDirectional products on page 176.

Yubii is the new Nice ecosystem that connects all the automations in the home. Discover all the benefits of the Yubii system on page





The kit contains:

SFAB2124

2 Gear motors.

SFABBOX

2 Foundation boxes



ON3EBD

2 Transmitters 433.92 MHz. 3 channels, bidirec-

MC824H

1 Control unit with OXIBD bidirectional radio receiver with connector included.

EPMB

1 Couple of external photocells designed for connection by Nice BlueBUS.

ELDC

1 LED flashing light with integrated aerial.

TS













CORE Nice Wi-Fi-Radio Gateway.



IBT4N

Interface for connecting the O-View programming unit.

Pc./Pack 1



IT4WIFI

Smart Wi-fi interface to manage gates and garage doors by smart-phone (*).

Pc./Pack 1



PS324

24 V battery with integrated battery charger.

Pc./Pack 1



PLA10Vertical 12 V electric lock.

Pc./Pack 1



PLA11 Horizontal 12 V electric

lock.

Pc./Pack 1



SOLEMYO KIT

The solar power to automate gates, garage doors or barrier gates.

See page 229.

TECHNICAL SPECIFICATIONS

Code	Description	Pack/Pallet
SFAB212	IBDKCE Kit for automating swing gates with a leaf length of up to 2.3 m, 24 Vdc, underground installation, with bidire tional technology	ec- 12

N.B. The content of the package may vary: consult the retailer.

Code	SFAB2124	
ELECTRICAL DATA		
Power supply (Vdc)	24	
Absorption (A)	5	
Power (W)	120	
PERFORMANCE DATA		
Speed (rpm)	1,25	
Torque (Nm)	250	
Work cycle (cycles/hour)*	60	
DIMENSIONAL AND GENERAL DATA		
Protection level (IP)	67	
Working temp. (°C Min/Max)	-20 ÷ +50	
Dimensions (mm)	235x206x96.5 h	
Weight (kg)	6	

DIMENSIONS

UTILISATION LIMITS

400 WY CATE MEIGH (KG) 1.5 2 2.3 MAX. GATE LENGTH (M)

The shape, the height of the gate and the weather conditions can considerably reduce the values shown in the graph to the side.

© 0 0 15 Nice o 15 Nice o

^{*} The indicated value has to be halved if the opening is up to 180°

^{*} Not compatible with the Solemyo kit and PS324

M-Fab

installation

For swing gates with leaves up to 3 m, underground



BLUEBUS

230V

Irreversible electromechanical gear motor, also available in 24 Vdc versions with magnetic encoder.

3 types of electromechanical gear motors M-Fab. Foundation boxes externally chamfered, Fab Box, with mechanical stop on opening:

- in stainless steel (MFABBOXI), ideal for use in extreme conditions;
- with the cataphoresis paint finish (MFABBOX), highly resistant to corrosion.

Reliable and resistant: motors made up of solid internal parts in metal. New IP67 waterproof die cast aluminium.

Total freedom of choice: release from inside and outside, two key-operated models or freely compatible lever version and easily activated with just one hand.

Simple to use: mechanical stop system on closure. Standard opening max. 110°, optional opening 360°. Totally compatible with the previous Metro series.

Recommended control units: Moonclever MC800 for MFAB3000 and MFAB3000L: Moonclever MC824H for MFAB3024.

24 Vdc version with magnetic encoder.

Perfect for intensive use, compatible with the control unit Moonclever MC824H:

- simple programming, by means of a single key;
- · automatic memorization of limit switches on opening and closing with self-learning function;
- · automatic fault diagnostics;
- programming of pause time;
- pedestrian pass door;
- · deceleration on opening and closing;
- obstacle detection with dual technology:
- · operation in event of power failure by means of optional rechargeable batteries (PS324);
- provision for connection of latest generation resistive sensitive edges.

Nice **BiDirectional products** indicate the status of the automations and confirm correct reception of the command.

Discover the complete range of BiDirectional products on page 176.

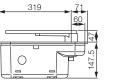
Yubii is the new Nice ecosystem that connects all the automations in the home.

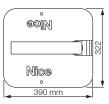
Discover all the benefits of the Yubii system on page

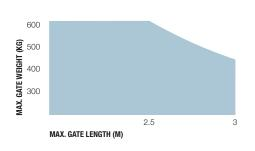


DIMENSIONS

UTILISATION LIMITS







The shape, the height of the gate and the weather conditions can considerably reduce the values shown in the graph to the side. Use in windy areas 230 Vac models.





CORE Nice Wi-Fi-Radio Gateway.



IBT4N

Interface for connecting the O-View programming unit.

Pc./Pack 1



IT4WIFI

Smart Wi-fi interface to manage gates and garage doors by smartphone (*).

Pc./Pack 1



PS324

24 V battery with integrated battery charger.

Pc./Pack 1



MEA2 Key unlock system.

Pc./Pack 1

MEA3 Lever-type key unlock system to use when system is installed on surfaces such as sand

Pc./Pack 1

or earth.



MEA5

Lever-type unlock key.

Pc./Pack 4



MEA6

Limit switch bracket, for installations where box embedding in concrete is not possible.



Pc./Pack 4



Code	Description	Pack/Pallet
MFAB3024	Irreversible, 24 Vdc, with magnetic encoder, complete with connecting lever and mechanical stop for the closing manoeuvre	18
MFAB3000	Irreversible, 230 Vac, increased speed, grease lubrication, complete with connecting lever and mechanical stop for the closing manoeuvre	18
MFAB3000L	Irreversible, 230 Vac, cruising speed, grease lubrication, complete with connecting lever and mechanical stop for the closing manoeuvre	18

Code	Description	Pack/Pallet	
MFABBOXI	Externally chamfered foundation box in stainless steel with mechanical stop on opening	20	
MFABBOX	Externally chamfered foundation box with cataphoresis finish with mechanical stop on opening	20	

Note: key release mechanism, freely compatible with selection of models MEA2 and MEA3 motor.

Code	MFAB3024	MFAB3000	MFAB3000L
ELECTRICAL DATA			
Power supply (Vac 50 Hz)*	-	2	30
Power supply (Vdc)	24		-
Absorption (A)	5	1,2	1,3
Power (W)	120	250	300
PERFORMANCE DATA			
Speed (rpm)	1,4	1,14	0,8
Torque (Nm)	250	300	250
Work cycle (cycles/hour)**	76	30	20
DIMENSIONAL AND GENERAL DATA			
Protection level (IP)		67	
Working temp. (°C Min/Max)		-20 ÷ +50	
Dimensions (mm)		390x322x194.5 h	
Weight (kg)		11	

^{* 60} Hz version available on request. **The indicated value has to be halved if the opening is up to 180°.

MEA1

Accessory for opening up to 360° for gates max. 2.5 m in length.

Pc./Pack 4



PLA₁₀ Vertical 12 V electric

Pc./Pack 1

lock.



PLA11 Horizontal 12 V electric lock.

Pc./Pack 1



TS Signboard.

Pc./Pack 1

COMPATIBILITY TABLE WITH CONTROL SYSTEMS AND ACCESSORIES

		control unit/receiver							transmitter						photocells									flashing light			
Code	MC200 / Built-in*	MC800 / OXI / OXIBD / OXILR	DPRO500 / OXI / OXIBD / OXILR	DPR0924 / 0XI / 0XIBD / 0XILR	MC424L / Built-in* / OXI / OXIBD / OXILR	MC824H / OXI / OXIBD / OXILR	MC824HR / OXI / OXIBD / OXILR	ERA INTI	ERA ONE	ERA ONE BD	ERA ONE LR	ERA FLOR	NICEWAY	EPS	EPM	EPL	EPSB	EPMB	EPLB	EPMOW	F210	FT210	F210B	FT210B	ELAC	ELDC	WLT
MFAB3024						•		•	•	•	•	•	•				•	•	•	•			•			•	•
MFAB3000		•						•	•	•	•	•	•	•	•	•					•	•			•		
MFAB3000L		•						•	•	•	•	•	•	•	•	•					•	•			•		

^{*} Radio receiver incompatible with Opera system

SOLEMYO KIT

The solar power to automate gates, garage doors or barrier gates. See page 229.

^{*} Not compatible with the Solemyo kit and PS324

L-Fab

installation

For swing gates with leaves up to 4 m, underground

230V

Irreversible electromechanical gear motor, also available in 24 Vdc versions with magnetic encoder and mechanical stop.

Foundation boxes with mechanical stop on opening:

- in stainless steel (LFABBOX4I), ideal for use in extreme conditions;
- with the cataphoresis paint finish (LFABBOX4), highly resistant to corrosion.

Total freedom of choice: release from inside and outside, two key-operated models or freely compatible lever version and easily activated with just one hand.

Simple installation: built-in mechanical stop system on closure. Standard opening max. 110°, optional opening 360°.

Ideal for intensive use, LFAB4024 model is compatible with the control unit Moonclever MC824H, with BlueBUS technology, Solemyo and Opera systems:

- simple programming, by means of a single key;
- automatic memorization of limit switches on opening and closing with self-learning function;
- · automatic fault diagnostics;
- programming of pause time;
- pedestrian pass door;
- · deceleration on opening and closing;
- obstacle detection with dual technology;
- operation in event of power failure by means of optional rechargeable batteries (PS324);
- provision for connection of latest generation resistive sensitive edges.

LFAB4000 model is compatible with the control unit Moonclever MC800.

Nice **BiDirectional products** indicate the status of the automations and confirm correct reception of the command.

Discover the complete range of BiDirectional products on page 176.

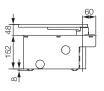
Yubii is the new Nice ecosystem that connects all the automations in the home.

Discover all the benefits of the Yubii system on page 170.

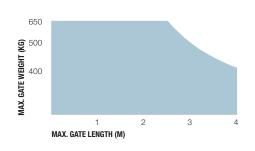


DIMENSIONS

UTILISATION LIMITS







The shape, the height of the gate and the weather conditions can considerably reduce the values shown in the graph to the side.

Use in windy areas 230 Vac models.



CORE Nice Wi-Fi-Radio Gateway.



IBT4N

Interface for connecting the O-View programming unit.

Pc./Pack 1



IT4WIFI

Smart Wi-fi interface to manage gates and garage doors by smartphone (*).

Pc./Pack 1



BMA3

Lever-type key unlock system.

Pc./Pack 1



MEA5

Lever-type unlock key. Pc./Pack 4

Pc./Pack 1

BMA1



BMA2

Accessory for opening Adaptors for a dual up to 360° for gates motor automation, max. 3.5 m in length. compatible with the majority of foundation

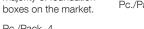


PLA₁₀

Vertical 12 V electric lock (required for gates longer than 3 m).

Pc./Pack 1

Pc./Pack 4



ACCESSORY FOR 24 V VERSION



PLA11 Horizontal 12 V electric lock (required for gates longer than 3 m).

Pc./Pack 1



Signboard.

Pc./Pack 1



PS324 24 V battery with inte-

grated battery charger.

Pc./Pack 1



SOLEMYO KIT

The solar power to automate gates, garage doors or barrier gates.

See page 229.

TECHNICAL SPECIFICATIONS

Code	Description	Pack/Pallet
LFAB4000	Irreversible, 230 Vac, with mechanical stop on closing	18
LFAB4024	Irreversible, 24 Vdc, with magnetic encoder, with mechanical stop on closing	18
Code	Description	Pack/Pallet
LFABBOX4	Electrophoretic painted foundation box with mechanical limit switch in opening. Complete with leaf attachment lever	18
LFABB0X4I	Stainless steel foundation box with mechanical limit switch in opening. Complete with leaf attachment lever	18

Note: key release mechanism, freely compatible with selection of models MEA2 and MEA3 motor.

Code	LFAB4024	LFAB4000
ELECTRICAL DATA		
Power supply (Vac 50/60 Hz)*	-	230
Power supply (Vdc)	24	-
Absorption (A)	5	1,5
Power (W)	120	340
PERFORMANCE DATA		
Speed (rpm)	1	0,8
Torque (Nm)	300	500
Work cycle (cycles/hour)**	60	20
DIMENSIONAL AND GENERAL DATA		
Protection level (IP)	6	7
Working temp. (°C Min/Max)	-20 =	- +50
Dimensions (mm)	400x32	5x152 h
Weight (kg)	12,5	14,3

^{*} With foundation box. ** The indicated value has to be halved if the opening is up to 180° - by using the BMA1 accessory.

Foundation boxes	LFABBOX4
Weight (kg)	14,4

COMPATIBILITY TABLE WITH CONTROL SYSTEMS AND ACCESSORIES

		CO	ntrol	unit/	recei	ver			1	rans	mitte	r		photocells										flashing light			
Code	MC200 / Built-in*	MC800 / OXI / OXIBD / OXILR	DPR0500 / 0XI / 0XIBD / 0XILR	DPR0924 / 0XI / 0XIBD / 0XILR	MC424L / Built-in* / OXI / OXIBD / OXILR	MC824H / OXI / OXIBD / OXILR	MC824HR / OXI / OXIBD / OXILR	ERA INTI	ERA ONE	ERA ONE BD	ERA ONE LR	ERA FLOR	NICEWAY	EPS	EPM	EPL	EPSB	EPMB	EPLB	EPMOW	F210	FT210	F210B	FT210B	ELAC	ELDC	WLT
LFAB4000		•						•	•	•	•	•	•	•	•	•					•	•			•		
LFAB4024						•		•	•	•	•	•	•				•	•	•	•			•			•	•

^{*} Radio receiver incompatible with Opera system

^{*} Not compatible with the Solemyo kit and PS324



Big-Fab

For swing gates with leaves up to 5 m, underground installation

Irreversible electromechanical gear motor, 24 Vdc with magnetic encoder and mechanical stop.

Foundation boxes with mechanical stop on opening:

- in stainless steel (BFABBOXI), ideal for use in extreme conditions;
- with the cataphoresis paint finish (BFABBOX), highly resistant to corrosion.

Total freedom of choice: release from inside and outside, two key-operated models or freely compatible lever version and easily activated with just one hand.

Simple to use: built-in mechanical stop system on closure. Standard opening max. 110°, optional opening

Ideal for intensive use, compatible with the control unit Moonclever MC824H:

- simple programming, by means of a single key;
- · automatic memorization of limit switches on opening and closing with self-learning function;
- · automatic fault diagnostics;
- · programming of pause time;
- pedestrian pass door;
- deceleration on opening and closing;
- obstacle detection with dual technology;
- operation in event of power failure by means of optional rechargeable batteries (PS324);
- provision for connection of latest generation resistive sensitive edges.

Nice **BiDirectional products** indicate the status of the automations and confirm correct reception of the command.

Discover the complete range of BiDirectional products on page 176.

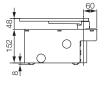
Yubii is the new Nice ecosystem that connects all the automations in the home.

Discover all the benefits of the Yubii system on page 170.

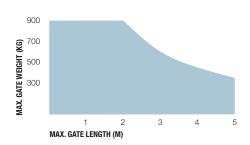


DIMENSIONS

UTILISATION LIMITS







The shape, the height of the gate and the weather conditions can considerably reduce the values shown in the graph to the side.



CORE Nice Wi-Fi-Radio Gateway.



IBT4N

Interface for connecting the O-View programming unit.

Pc./Pack 1



IT4WIFI

Smart Wi-fi interface to manage gates and garage doors by smartphone (*).

Pc./Pack 1



PS324

24 V battery with integrated battery charger.

Pc./Pack 1



BMA3 Lever-type key unlock

Pc./Pack 1

system.



MEA5 Lever-type unlock key.

Pc./Pack 4

BMA1

Accessory for opening up to 360° for gates max. 3.5 m in length.

Pc./Pack 1



BMA2

Adaptors for a dual motor automation, compatible with the majority of foundation boxes on the market.

Pc./Pack 4



PLA₁₀

Vertical 12 V electric lock (required for gates longer than 3 m).

Pc./Pack 1



PLA11

Horizontal 12 V electric lock (required for gates longer than 3 m).

Pc./Pack 1



TS

Signboard.

Pc./Pack 1

The solar power to automate gates, garage doors or barrier gates.

See page 229.

SOLEMYO KIT

TECHNICAL SPECIFICATIONS

Code	Description	Pack/Pallet
BFAB5024	Irreversible, 24 Vdc, with magnetic encoder, with mechanical stop on closing	18
Code	Description	Pack/Pallet
BFABBOX	Foundation box, with cataphoresis paint finish, with built-in mechanical stop on opening	18
BFABBOXI	Stainless steel foundation box, with built-in mechanical stop on opening	18

Note: key release mechanism, freely compatible with selection of models MEA2 and MEA3 motor.

Code	BFAB5024	
ELECTRICAL DATA		
Power supply (Vdc)	24	
Absorption (A)	7	
Power (W)	170	
PERFORMANCE DATA		
Speed (rpm)	0,8	
Torque (Nm)	400	
Work cycle (cycles/hour)**	45	
DIMENSIONAL AND GENERAL DATA		
Protection level (IP)	67	
Working temp. (°C Min/Max)	-20 ÷ +50	
Dimensions (mm)*	400x325x152 h	
Weight (kg)	13,3	

^{*} With foundation box. ** The indicated value has to be halved if the opening is up to 180° - by using the BMA1 accessory.


Foundation boxes	BFABBOX
Weight (kg)	20,3

COMPATIBILITY TABLE WITH CONTROL SYSTEMS AND ACCESSORIES

		control unit/receiver							transmitter						photocells										flashing light		
Code	MC200 / Built-in*	MC800 / 0XI / 0XIBD / 0XILR	DPR0500 / 0XI / 0XIBD / 0XILR	DPR0924 / 0XI / 0XIBD / 0XILR	MC424L / Built-in* / OXI / OXIBD / OXILR	MC824H / 0XI / 0XIBD / 0XILR	MC824HR / OXI / OXIBD / OXILR	ERA INTI	ERA ONE	ERA ONE BD	ERA ONE LR	ERA FLOR	NICEWAY	EPS	ЕРМ	Тط	EPSB	EPMB	EPLB	EPMOW	F210	FT210	F210B	FT210B	ELAC	ELDC	WLT
BFAB5024						•		•	•	•	•	•	•				•	•	•	•			•			•	•

^{*} Radio receiver incompatible with Opera system

* Not compatible with the Solemyo kit and PS324





Systems for sliding gates

For residential use, installed also inside a compact post

92. Naked Sliding 400

94. Slight

96. Slight kit BD

For residential and industrial use

98. Robus 400/600/1000

100. Robuskit 400 BD

102. Robuskit 600 BD

104. Roadkit

106. Rox kit

108. Run 1500

110. Run 1800/2500

112. Tub

Racks

113.

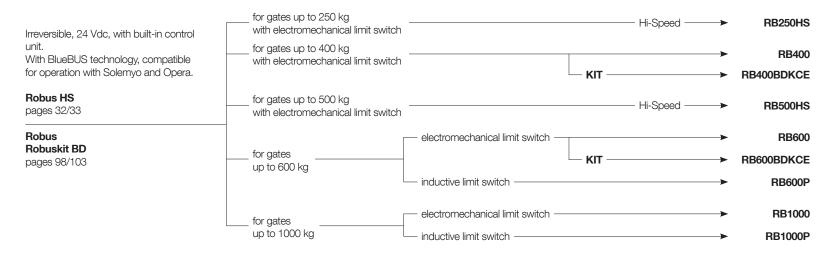
Selection guide

For residential use, installed also inside a compact post, also available in kit with bidirectional technology

Irreversible, 24 Vdc, with built-in control unit and absolute encoder. With BlueBUS technology, compatible for operation with Solemyo and Opera, installed inside a compact post. Naked Sliding 400 for gates up to 400 kg -NKSL400 pages 92/93 Irreversible, 24 Vdc, with built-in control unit and absolute encoder. With BlueBUS technology, compatible for operation with Solemvo and Opera. Slight -**SLH400** for gates up to 400 kg Slight kit BD ➤ SLH400BDKCE pages 94/97



For residential use, also available in kit with bidirectional technology





Irreversible, 24 Vdc, with built-in control unit. For gates up to 400 kg with leaf length up to 6 m. Roadkit ·

pages 104/105



RDKCE

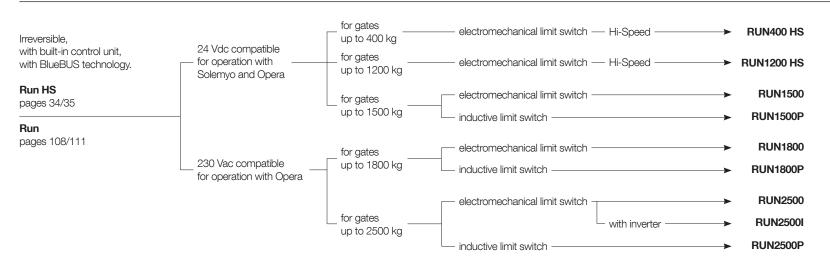
Irreversible, 230 Vac, electromechanical limit switch, control unit with built-in radio receiver. For gates up to 600 kg.

 Rox kit
 →
 ROX600KCE

 pages 106/107
 NIT
 →
 ROX600KCE



For residential and industrial use





For industrial use

Irreversible, 400 Vac,
with built-in control unit.

Tub ________ for gates up to 4000 kg _______ TUB4000

pages 112



BiDi

Yubii

SOLEMYO



BLUEBUS

Motor with built-in control unit and absolute encoder which can be installed inside

Naked Sliding 400

Nice concealed motor for sliding gates up to 400 Kg with leaf length up to 6 m

a compact post with suitable holes.

Its **extremely small size** allows the motor to be installed even in very slender posts, with interior size down to 140x140 mm.

User-friendly: thanks to the BlueBUS system, allowing the control unit to be connected to up to 7 pairs of photocells and control, security and signalling devices with just two wires.

Master/slave selection: for automatic synchronisation even of 2 motors, allowing automation of sliding gates with two opposing leaves.

Intelligent: thanks to obstacle detection and automatic working time programming. Self-diagnostics with flashing light signalling.

Safe: acceleration and deceleration can be adjusted at the beginning and at the end of each opening and closing manoeuvre.

Simple and precise limit switch adjustment: integral absolute limit switch, quick learning with just one opening or closing operation with motor released.

Practical: control unit and optional PS124 buffer batteries can be connected by means of practical guided - connector.

Flexible: unlocking can be provided on both sides of the post and/or on the outside (with the KIO and KA1 accessories). Also easy to install on existing posts.



Nice **BiDirectional products** indicate the status of the automations and confirm correct reception of the command.

Discover the complete range of BiDirectional products on page 176.

Yubii is the new Nice ecosystem that connects all the automations in the home.

Discover all the benefits of the Yubii system on page 170.





CORE Nice Wi-Fi-Radio Gateway.



IBT4N

Interface for connecting the O-View programming unit.

Pc./Pack 1



IT4WIFI

Smart Wi-fi interface to manage gates and garage doors by smartphone (*).

Pc./Pack 1



Spare control unit.

Pc./Pack 1



PS124

24 V battery with integrated battery charger.

Pc./Pack 1



M4 25x20x1000 mm slotted nylon rack with metal insert. For gates weighing up to 500 kg.

Pc./Pack 10

ROA7

M4 rack, zinc coated, 22x22x1000 mm.

......

Pc./Pack 10



ROA8

M4 rack, 30x8x1000 mm, zinc coated with spacers and screws.

Pc./Pack 10



NKA3



ROA6



6 m cable release kit for KIO.

Pc./Pack 1



TS

Signboard.

Pc./Pack 1



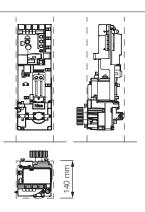
See page 229.

TECHNICAL SPECIFICATIONS

Code	Description		Pack/Pallet
NKSL400	Irreversible, 24 Vdc, with built-in control unit and at	osolute encoder allowing integration in post	16
Code		NKSL400	
ELECTRICAL I	DATA		
Power supply ((Vac 50/60 Hz)	230	
Absorption (A)		1,1	
Power (W)		250	
PERFORMANO	CE DATA		
Speed (m/s)		0,34	
Force (N)		400	
Work cycle (cyc	cles/hour)	35	
DIMENSIONAL	L AND GENERAL DATA		
Protection leve	el (IP)	44*	
Working temp.	(°C Min/Max)	-20 ÷ +50	
Dimensions (m	nm)	131x135x405 h	
Weight (kg)		6.5	

^{*} The protection degree of the automation is determined by the composition motor and column.

DIMENSIONS



Key-operated selector switch for low voltage contacts, with release mechanism for metal cord.

Pc./Pack 1

KIO



KA1



automate gates, garage doors or barrier gates.

COMPATIBILITY TABLE WITH CONTROL SYSTEMS AND ACCESSORIES

		rece	iver			1	trans	mitte	r		photocells								flashing light						
Code	Built-in*	IXO	OXIBD	OXILR	ERA INTI	ERA ONE	ERA ONE BD	ERA ONE LR	ERA FLOR	NICEWAY	EPS	EPM	EP.L	EPSB	EPMB	EPLB	EPMOW	EPMOR	F210	FT210	F210B	FT210B	ELAC	DCTB	WLT
NKSL400		•	•	•	•	•	•	•	•	•				•	•	•	•	•			•	•		•	•

^{*} Radio receiver incompatible with Opera system

* Not compatible with the Solemyo kit and PS124

BiDi

Yubii

SOLEMYO



BLUEBU

S 2

Courtesy

or flashing LED light

Slight

Nice motor for sliding gates up to 400 kg with leaf length up to 6 m

Motor with built-in control unit and absolute encoder.

Innovative ultra-compact design: the vertical configuration of the motor makes it easy to install even in narrow openings.

User-friendly: thanks to the BlueBUS system, allowing the control unit to be connected to up to 7 pairs of photocells and control, security and signalling devices with just two wires.

Built-in LED light: programmable as either a flashing or courtesy light, it warns of gate movement during opening and closing.

Master/slave selection: for automatic synchronisation even of 2 motors, allowing automation of sliding gates with two opposing leaves.

Intelligent: thanks to obstacle detection and automatic working time programming. Self-diagnostics with flashing light signalling.

Safe: acceleration and deceleration can be adjusted at the beginning and at the end of each opening and closing manoeuvre.

Built-in absolute limit stop:

- simple and precise regulation thanks to the rapid learning in a single movement with the motor released;
- no bracket or accessory to be installed on the ratchet;
- particularly suitable in snow areas.

Practical: control unit and optional PS124 buffer batteries can be connected by means of practical guided - connector.

Nice **BiDirectional products** indicate the status of the automations and confirm correct reception of the command.

Discover the complete range of BiDirectional products on page 176.

Yubii is the new Nice ecosystem that connects all the automations in the home.

Discover all the benefits of the Yubii system on page 170





CORENice Wi-Fi-Radio
Gateway.



IBT4N

Interface for connecting the O-View programming unit.

Pc./Pack 1



IT4WIFI

Smart Wi-fi interface to manage gates and garage doors by smart-phone (*).

Pc./Pack 1



NKA3

Spare control unit.

Pc./Pack 1



PS124

24 V battery with integrated battery charger.

Pc./Pack 1



ROA6

M4 25x20x1000 mm slotted nylon rack with metal insert. For gates weighing up to 500 kg.

Pc./Pack 10



ROA7

M4 rack, zinc coated, 22x22x1000 mm.

Pc./Pack 10



ROA8

M4 rack, 30x8x1000 mm, zinc coated with spacers and screws.

Pc./Pack 10



TS

Signboard.

Pc./Pack 1



SOLEMYO KIT

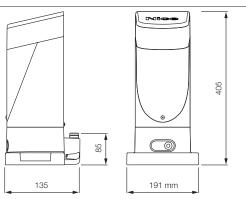
The solar power to automate gates, garage doors or barrier gates.

See page 229.

TECHNICAL SPECIFICATIONS

Code	Description	Pack/Pallet
SLH400	Irreversible, 24 Vdc, with built-in control unit and a	absolute encoder with built-in LED light 16
Code		SLH400
ELECTRICAL I	DATA	
Power supply (Vac 50/60 Hz)	230
Absorption (A)		1,1
Power (W)		250
PERFORMANO	CE DATA	
Speed (m/s)		0,34
Force (N)		400
Work cycle (cyc	cles/hour)	35
DIMENSIONAL	L AND GENERAL DATA	
Protection level	I (IP)	44
Working temp.	(°C Min/Max)	-20 ÷ +50
Dimensions (m	im)	131x135x405 h
Weight (kg)		6,5

DIMENSIONS



COMPATIBILITY TABLE WITH CONTROL SYSTEMS AND ACCESSORIES

		rece	eiver				rans	mitte	r			photocells									flashing light				
_Code	Built-in*	IXO	OXIBD	OXILR	ERA INTI	ERA ONE	ERA ONE BD	ERA ONE LR	ERA FLOR	NICEWAY	EPS	EPM	Td3	EPSB	EPMB	EPLB	EPMOW	EPMOR	F210	FT210	F210B	FT210B	ELAC	DOTE	WLT
SLH400		•	•	•	•	•	•	•	•	•				•	•	•	•	•			•	•		•	•

^{*} Radio receiver incompatible with Opera system

^{*} Not compatible with the Solemyo kit and PS124

RA BI

BLUEBUS

BUS

Slight kit BD

Nice motor for sliding gates up to 400 kg with leaf length up to 6 m



Motor with built-in control unit and absolute encoder.

Innovative ultra-compact design: the vertical configuration of the motor makes it easy to install even in narrow openings.

User-friendly: thanks to the BlueBUS system, allowing the control unit to be connected to up to 7 pairs of photocells and control, security and signalling devices with just two wires.

Built-in LED light: programmable as either a flashing or courtesy light, it warns of gate movement during opening and closing.

Master/slave selection: for automatic synchronisation even of 2 motors, allowing automation of sliding gates with two opposing leaves.

Intelligent: thanks to obstacle detection and automatic working time programming. Self-diagnostics with flashing light signalling.

Safe: acceleration and deceleration can be adjusted at the beginning and at the end of each opening and closing manoeuvre.

Built-in absolute limit stop:

- simple and precise regulation thanks to the rapid learning in a single movement with the motor released;
- no bracket or accessory to be installed on the ratchet;
- particularly suitable in snow areas.

Practical: control unit and optional PS124 buffer batteries can be connected by means of practical guided - connector.

Nice **BiDirectional products** indicate the status of the automations and confirm correct reception of the command.

Discover the complete range of BiDirectional products on page 176.

Yubii is the new Nice ecosystem that connects all the automations in the home.

Discover all the benefits of the Yubii system on page 170



The kit contains:

SLH400

1 Irreversible electromechanical gearmotor, with control unit and OXIBD bidirectional radio receiver with connector included, absolute encoder and built-in LED light



ON3EBD

2 Transmitters 433.92 MHz, 3 channels, bidirectional

EPMB

1 Couple of external photocells designed for connection by Nice BlueBUS.

ELDC

1 LED flashing light with integrated aerial.

TS











CORE Nice Wi-Fi-Radio Gateway.



IBT4N

Interface for connecting the O-View programming unit.

Pc./Pack 1



NKA3

Smart Wi-fi interface Spare control unit. to manage gates and

Pc./Pack 1



PS124 24 V battery with integrated battery charger.

Pc./Pack 1



ROA6

M4 25x20x1000 mm slotted nylon rack with metal insert. For gates weighing up to 500 kg.

Pc./Pack 10



ROA7

IT4WIFI

phone (*).

Pc./Pack 1

garage doors by smart-

M4 rack, zinc coated, 22x22x1000 mm.

Pc./Pack 10



M4 rack, 30x8x1000 mm, zinc coated with spacers and screws.

Pc./Pack 10



SOLEMYO KIT

The solar power to automate gates, garage doors or barrier gates.

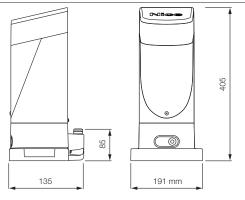
See page 229.

TECHNICAL SPECIFICATIONS

-	0 1	D 111	D 1/D 11 :
	Code	Description	Pack/Pallet
	SLH400BDKCE	Kit for automating sliding gates up to 400 kg, irreversible, 24 Vdc, with built-in control unit and absolute encoder, built-in LED light, with bidirectional technology	16

Code	SLH400	
ELECTRICAL DATA		
Power supply (Vac 50/60 Hz)	230	
Absorption (A)	1,1	
Power (W)	250	
PERFORMANCE DATA		
Speed (m/s)	0,34	
Force (N)	400	
Work cycle (cycles/hour)	35	
DIMENSIONAL AND GENERAL DATA		
Protection level (IP)	44	
Working temp. (°C Min/Max)	-20 ÷ +50	
Dimensions (mm)	131x135x405 h	
Weight (kg)	6,5	

DIMENSIONS





^{*} Not compatible with the Solemyo kit and PS124

BiDi

Yubii





BLUEBUS

24V

Robus 400/600/1000

For sliding gates weighing up to 400 kg (RB400), up to 600 kg (RB600) and up to 1000 kg (RB1000)

Versions with electromechanical limit switch (RB400/RB600/RB1000) and with inductive limit switch (RB600P/RB1000P).

User-friendly: thanks to the BlueBUS system, allowing the control unit to be connected to up to 7 pairs of photocells and control, security and signalling devices with just two wires.

Practical: control unit and optional PS124 buffer batteries can be connected by means of practical guided - connector.

Advanced: RB400, RB600 and RB1000 are equipped with a temperature sensor: adapt the motor power to the climatic conditions and at the same time thermal cutout. A master/slave selection automatically synchronises two motors. This means it is possible to automate 2-leaf sliding gates set opposite each other.

Intelligent: thanks to the obstacle detection system and automatic programming of the working times. Self-diagnosis by means of a flashing light. 8 programming levels.

Safe: acceleration and deceleration can be adjusted at the beginning and at the end of each opening and closing manoeuvre.

Sturdy: base and release in pressure die cast with easy to open handle.

Silent: gear motor on bearings.

Nice **BiDirectional products** indicate the status of the automations and confirm correct reception of the command.

Discover the complete range of BiDirectional products on page 176.

Yubii is the new Nice ecosystem that connects all the automations in the home.

Discover all the benefits of the Yubii system on page 170.





CORE Nice Wi-Fi-Radio Gateway.



IBT4N

Interface for connecting the O-View programming unit.

Pc./Pack 1



IT4WIFI

Smart Wi-fi interface to manage gates and garage doors by smartphone (*).

Pc./Pack 1



RBA3

Spare control unit for RB400, RB600/600P. RB1000/1000P and RUN1500/1500P.

Pc./Pack 1



PS124 24 V battery with integrated battery charger.

Pc./Pack 1



RBA1

Inductive limit switch.

Pc./Pack 1



ROA6

M4 25x20x1000 mm slotted nylon rack with metal insert. For gates weighing up to 500 kg.

Pc./Pack 10



ROA7

M4 rack, zinc coated, 22x22x1000 mm.

Pc./Pack 10



M4 rack, 30x8x1000 mm, zinc coated with spacers and screws.

Pc./Pack 10

ROA8



TS Signboard.

Pc./Pack 1

See page 229.





SOLEMYO KIT

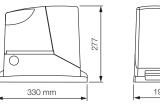
The solar power to automate gates, garage doors or barrier gates.

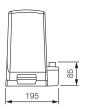
TECHNICAL SPECIFICATIONS

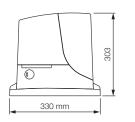
Code	Description	Pack/Pallet
RB400	Irreversible, 24 Vdc, with incorporated control unit, with electromechanical limit switch, for gates up to 400 kg	15
RB600	Irreversible, 24 Vdc, with incorporated control unit, with electromechanical limit switch, for gates up to 600 kg	15
RB600P	Irreversible, 24 Vdc, with incorporated control unit, with inductive limit switch, for gates up to 600 kg	15
RB1000	Irreversible, 24 Vdc, with incorporated control unit, with electromechanical limit switch, for gates up to 1000 kg	15
RB1000P	Irreversible, 24 Vdc, with incorporated control unit, with inductive limit switch, for gates up to 1000 kg	15

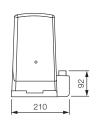
Code	RB400	RB600/600P	RB1000/1000P		
ELECTRICAL DATA					
Power supply (Vac 50/60 Hz)		230			
Absorption (A)	1,1	2,5	2,3		
Power (W)	250	515	450		
PERFORMANCE DATA					
Speed (m/s)	0,34	0,31	0,28		
Force (N)	400	600	900		
Work cycle (cycles/hour)	35	40	50		
DIMENSIONAL AND GENERAL DATA					
Protection level (IP)		44			
Working temp. (°C Min/Max)		-20 ÷ +50			
Dimensions (mm)	330x195x277 h	330x21	0x303 h		
Weight (kg)	8	11	13		

DIMENSIONS









RB400

RB600/RB1000

COMPATIBILITY TABLE WITH CONTROL SYSTEMS AND ACCESSORIES

		rece	eiver			1	trans	mitte	r		photocells									flashing light					
Code	Built-in*	OXI	OXIBD	OXILR	ERA INTI	ERA ONE	ERA ONE BD	ERA ONE LR	ERA FLOR	NICEWAY	EPS	EPM	EPL	EPSB	EPMB	EPLB	EPMOW	EPMOR	F210	FT210	F210B	FT210B	ELAC	ELDC	WLT
RB400		•	•	•	•	•	•	•	•	•				•	•	•	•	•			•	•		•	•
RB600/600P		•	•	•	•	•	•	•	•	•				•	•	•	•	•			•	•		•	•
RB1000/1000P		•	•	•	•	•	•	•	•	•				•	•	•	•	•			•	•		•	•

^{*} Radio receiver incompatible with Opera system

Robuskit 400 BD

For sliding gates weighing up to 400 kg

User-friendly: thanks to the BlueBUS system, allowing the control unit to be connected to up to 7 pairs of photocells and control, security and signalling devices with just two wires.

Practical: control unit and PS124 buffer battery (optional) can be connected by means of a simple connector and can be housed directly inside Robus.

Advanced: RB400 is equipped with a temperature sensor: adapt the motor power to the climatic conditions and at the same time thermal cut-out. A master/slave selection automatically synchronises two motors. This means it is possible to automate 2-leaf sliding gates set opposite each other.

Intelligent: thanks to the obstacle detection system and automatic programming of the working times. Self-diagnosis by means of a flashing light. 8 programming levels.

Safe: acceleration and deceleration can be adjusted at the beginning and at the end of each opening and closina manoeuvre.

Sturdy: base and release in pressure die cast with easy to open handle.

Silent: gear motor on bearings.

Nice **BiDirectional products** indicate the status of the automations and confirm correct reception of the command.

Discover the complete range of BiDirectional products on page 176.

Yubii is the new Nice ecosystem that connects all the automations in the home.

Discover all the benefits of the Yubii system on page





The kit contains:

RB400

1 Irreversible electromechanical gearmotor, with built-in control unit and OXIBD bidirectional radio receiver with connector for connection via Nice BlueBUS.



ON3EBD

2 Transmitters 433.92 MHz, 3 channels, bidirectional

EPMB

1 Couple of external photocells designed for connection by Nice BlueBUS.

ELDC

1 LED flashing light with integrated aerial.

TS













CORE Nice Wi-Fi-Radio Gateway.



IBT4N

Interface for connecting the O-View programming unit.

Pc./Pack 1



IT4WIFI

Smart Wi-fi interface to manage gates and garage doors by smartphone (*).

Pc./Pack 1



RBA3

Spare control unit for RB400, RB600/600P. RB1000/1000P and RUN1500/1500P.

Pc./Pack 1



PS124 24 V battery with inte-

grated battery charger.

Pc./Pack 1



Inductive limit switch.

Pc./Pack 1

RBA1



ROA6

M4 25x20x1000 mm slotted nylon rack with metal insert. For gates weighing up to 500 kg.

Pc./Pack 10



ROA7

M4 rack, zinc coated, 22x22x1000 mm.

.......

Pc./Pack 10



ROA8

M4 rack, 30x8x1000 mm, zinc coated with spacers and screws.

Pc./Pack 10



SOLEMYO KIT

The solar power to automate gates, garage doors or barrier gates.

See page 229.

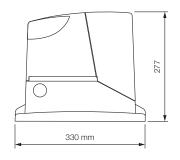
TECHNICAL SPECIFICATIONS

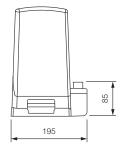
Code	Description	Pack/Pallet
RB400BDKCE	Kit for automating sliding gates up to 400 kg. 24 Vdc, built-in control unit, with bidirectional technology	14

N.B. The content of the package may vary: consult the retailer.

Code	RB400	
ELECTRICAL DATA		
Power supply (Vac 50/60 Hz)	230	
Absorption (A)	1,1	
Power (W)	250	
PERFORMANCE DATA		
Speed (m/s)	0,34	
Force (N)	400	
Work cycle (cycles/hour)	35	
DIMENSIONAL AND GENERAL DATA		
Protection level (IP)	44	
Working temp. (°C Min/Max)	-20 ÷ +50	
Dimensions (mm)	330x195x277 h	
Weight (kg)	8	

DIMENSIONS





Compatibility table and alphabetical index

^{*} Not compatible with the Solemyo kit and PS124

BiDi

Yubii

SOLEMYO



BLUEBUS

S 24

Robuskit 600 BD

For sliding gates weighing up to 600 kg

User-friendly: thanks to the BlueBUS system, allowing the control unit to be connected to up to 7 pairs of photocells and control, security and signalling devices with just two wires.

Practical: control unit and PS124 buffer battery (optional) can be connected by means of a simple connector and can be housed directly inside the motor.

Advanced: RB600 is equipped with a temperature sensor tath adapt the motor power to the climatic conditions and at the same time thermal cut-out. A master/slave selection automatically synchronises two motors. This means it is possible to automate 2-leaf sliding gates set opposite each other.

Intelligent: thanks to the obstacle detection system and automatic programming of the working times. Self-diagnosis by means of a flashing light. 8 programming levels.

Safe: acceleration and deceleration can be adjusted at the beginning and at the end of each opening and closing manoeuvre.

Sturdy: base and release in pressure die cast with easy to open handle.

Silent: gear motor on bearings.

Nice **BiDirectional products** indicate the status of the automations and confirm correct reception of the command.

Discover the complete range of BiDirectional products on page 176.

Yubii is the new Nice ecosystem that connects all the automations in the home.

Discover all the benefits of the Yubii system on page 170





The kit contains:

RB600

1 Irreversible electromechanical gearmotor, with built-in control unit and OXIBD bidirectional radio receiver with connector for connection via Nice BlueBUS.



ON3EBD

2 Transmitters 433.92 MHz, 3 channels, bidirectional

EPMB

1 Couple of external photocells designed for connection by Nice BlueBUS.

ELDC

1 LED flashing light with integrated aerial.

TS













CORE Nice Wi-Fi-Radio Gateway.



IBT4N

Interface for connecting the O-View programming unit.

Pc./Pack 1



RBA3

Spare control unit for RB400, RB600/600P, RB1000/1000P and RUN1500/1500P.

Pc./Pack 1



PS124 24 V battery with integrated battery charger.

Pc./Pack 1



RBA1 Inductive limit switch.

Pc./Pack 1



ROA7

IT4WIFI

phone (*).

Pc./Pack 1

Smart Wi-fi interface

to manage gates and

garage doors by smart-

M4 rack, zinc coated, 22x22x1000 mm.

Pc./Pack 10



ROA8

M4 rack, 30x8x1000 mm, zinc coated with spacers and screws.

Pc./Pack 10



SOLEMYO KIT

The solar power to automate gates, garage doors or barrier gates.

See page 229.

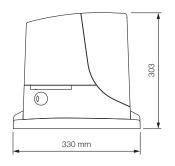
TECHNICAL SPECIFICATIONS

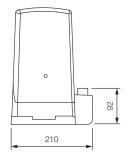
_	Code	Description	Pack/Pallet
	RB600BDKCE	Kit for automating sliding gates up to 600 kg. 24 Vdc, built-in control unit, with bidirectional technology	14

N.B. The content of the package may vary: consult the retailer.

Code	RB600	
ELECTRICAL DATA		
Power supply (Vac 50/60 Hz)	230	
Absorption (A)	2,5	
Power (W)	515	
PERFORMANCE DATA		
Speed (m/s)	0,31	
Force (N)	600	
Work cycle (cycles/hour)	40	
DIMENSIONAL AND GENERAL DATA		
Protection level (IP)	44	
Working temp. (°C Min/Max)	-20 ÷ +50	
Dimensions (mm)	330x210x303 h	
Weight (kg)	11	

DIMENSIONS





^{*} Not compatible with the Solemyo kit and PS124

OPERA

24

Roadkit

For sliding gates weighing up to 400 kg

Practical: built-in control unit, can be connected by means of a simple connector and can be housed directly inside the motor; incorporated radio card, compatible with the Nice Flo and Smilo systems: 100 transmitters can be entered!

Advanced: decelerations can be managed directly from the control unit and gate movement speed and force can be adjusted.

Intelligent: thanks to the obstacle detection system and automatic programming of the working times. Self-diagnosis by means of a flashing light.

Practical: the control unit and PS124 buffer battery (optional) can be connected by means of a simple connector and can be housed directly inside the motor.



The kit contains:

RD400

1 Non-reversible electromechanical gearmotor, 24 Vdc, with control unit and built-in receiver, designed to take the PS124 buffer battery (optional).



FLO2RE

1 Transmitter 433.92 MHz, 2 channels.

EPM

1 Pair of photocells for outdoor installation

EKS

1 Key selector switch for outdoor installation.

ELDC

1 LED flashing light with integrated aerial.

TS













IBT4N

Interface for connecting the O-View programming unit.

Pc./Pack 1



IT4WIFI

Smart Wi-fi interface to manage gates and garage doors by smartphone (*).

Pc./Pack 1



PS124

24 V battery with integrated battery charger.

Pc./Pack 1



СМ-В

Pawl with two metal release keys.

ROA6

M4 25x20x1000 mm slotted nylon rack with metal insert. For gates weighing up to 500 kg.

Pc./Pack 10



ROA7

RBA4

RDKCE.

Spare control unit for

M4 rack, zinc coated, 22x22x1000 mm.

......

Pc./Pack 10



ROA8

M4 rack, 30x8x1000 mm, zinc coated with spacers and screws.

Pc./Pack 10

TECHNICAL SPECIFICATIONS

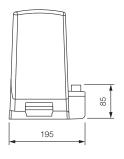
_	Code	Description
	RDKCE	Kit for the automation of sliding gates up to 400 kg and up to 6 m lenght, 24 Vdc, with incorporated control unit and receiver
		and receiver

N.B. The content of the package may vary: consult the retailer.

Code	RD400	
ELECTRICAL DATA		
Power supply (Vac 50/60 Hz)	230	
Absorption (A)	1,1	
Power (W)	210	
PERFORMANCE DATA		
Speed (m/s)	0,25	
Force (N)	400	
Work cycle (cycles/hour)	20	
DIMENSIONAL AND GENERAL DATA		
Protection level (IP)	44	
Working temp. (°C Min/Max)	-20 ÷ +55	
Dimensions (mm)	330x195x277 h	
Weight (kg)	8	

DIMENSIONS





^{*} Not compatible with the Solemyo kit and PS124

ROX600KCE

For sliding gates weighing up to 600 kg

Practical and safe: built-in control unit, incorporated radio card. Compatible with the Flo and Smilo series.

Sturdy: base and release in pressure die cast with easy to open handle.

to open nandie.

Silent: gear motor on bearings.



The kit contains:

ROX600

1 Gearmotor with electromechanical limit switch, for gates weighing up to 600 kg, with control unit and built-in receiver.

FLO2RE

1 Transmitter 433.92 MHz, 2 channels.

EPM

1 Pair of photocells for outdoor installation

FKS

1 Key selector switch for outdoor installation.

ELAC

1 LED flashing light with integrated aerial.

TS















IBT4N

Interface for connecting the O-View programming unit.

Pc./Pack 1



ROA40

ROX600.

Pc/Pack 1

Spare control unit, for

IT4WIFI

Smart Wi-fi interface to manage gates and garage doors by smart-phone (*).

Pc./Pack 1



ROA6

M4 25x20x1000 mm slotted nylon rack with metal insert. For gates weighing up to 500 kg.

Pc./Pack 10



ROA7

M4 rack, zinc coated, 22x22x1000 mm.

Pc./Pack 10



M4 rack, 30x8x1000 mm, zinc coated with spacers and screws.

Pc./Pack 10

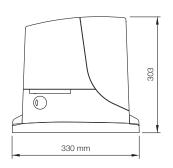
TECHNICAL SPECIFICATIONS

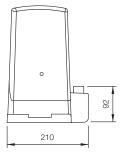
Code	Description	Pack/Pallet
ROX600KCE	Kit for the automation of sliding gates up to 600 kg, 230 Vac, incorporated control unit, built-in radio receiver	14

N.B. The content of the package may vary: consult the retailer.

Code	ROX600	
ELECTRICAL DATA		
Power supply (Vac 50/60 Hz)	230	
Absorption (A)	1,4	
Power (W)	300	
PERFORMANCE DATA		
Speed (m/s)	0,18	
Force (N)	600	
Work cycle (cycles/hour)	20	
DIMENSIONAL AND GENERAL DATA		
Protection level (IP)	44	
Working temp. (°C Min/Max)	-20 ÷ +50	
Dimensions (mm)	330x210x303 h	
Weight (kg)	11	

DIMENSIONS





 $^{^{\}ast}$ Not compatible with the Solemyo kit and PS124

BiDi

Yubii

SOLEMY



BLUEB

.UEBUS

Run 1500

For sliding gates weighing up to 1500 kg

Versions with electromechanical limit switch (RUN1500) and with inductive limit switch (RUN1500P).

User-friendly: thanks to the BlueBUS system, allowing the control unit to be connected to up to 7 pairs of photocells and control, security and signalling devices with just two wires.

Practical: the control unit and PS124 buffer battery (optional) can be connected by means of a simple connector and can be housed directly inside the motor.

Advanced: the temperature sensor adapts the motor force to weather conditions, setting the thermal cut-out protection accordingly, a master/slave selection automatically synchronises 2 motors, enabling the automation of sliding gates with two opposing leaves.

Intelligent: thanks to the obstacle detection system and automatic programming of the working times. Self-diagnosis by means of a flashing light. 8 programming levels.

Safe: acceleration and deceleration can be adjusted at the beginning and at the end of each opening and closing manoeuvre.

Sturdy: base and release in pressure die cast with easy to open handle.


Silent: gear motor on bearings.

Nice **BiDirectional products** indicate the status of the automations and confirm correct reception of the command.

Discover the complete range of BiDirectional products on page 176.

Yubii is the new Nice ecosystem that connects all the automations in the home.

Discover all the benefits of the Yubii system on page





CORE Nice Wi-Fi-Radio Gateway.

Pc./Pack 1



IBT4N

Interface for connecting the O-View programming unit.

Pc./Pack 1



IT4WIFI

Smart Wi-fi interface to manage gates and garage doors by smartphone (*).

Pc./Pack 1



RBA3

Spare control unit for RB400, RB600/600P. RB1000/1000P and RUN1500/1500P.

Pc./Pack 1



PS124

24 V battery with integrated battery charger.

Pc./Pack 1



RBA1

Inductive limit switch.

Pc./Pack 1



ROA7

M4 rack, zinc coated, 22x22x1000 mm.

Pc./Pack 10



ROA8

M4 rack, 30x8x1000 mm, zinc coated with spacers and screws.

Pc./Pack 10



ROA81

M6 rack, 30x30x1000 mm, zinc coated, to be coupled with RUA12.

Pc./Pack 10



RUA12

12-teeth pinion, module 6, to be coupled with rack ROA81. The Run automation is supplied with a module 4 pinion to be used with the standard racks ROA7 and ROA8.

Pc./Pack 1



Signboard.

Pc./Pack 1



SOLEMYO KIT

The solar power to automate gates, garage doors or barrier gates.

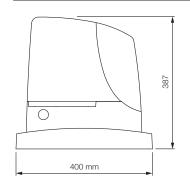
See page 229.

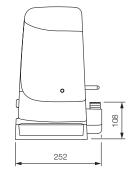
TECHNICAL SPECIFICATIONS

Code	Description	Pack/Pallet
RUN1500	Irreversible, 24 Vdc, with built-in control unit, with electromechanical limit switch, for sliding gates weighing up to 1500 kg	12
RUN1500P	Irreversible, 24 Vdc, with built-in control unit, with inductive limit switch, for sliding gates weighing up to 1500 kg	12
	RUN1500	RUN1500 Irreversible, 24 Vdc, with built-in control unit, with electromechanical limit switch, for sliding gates weighing up to 1500 kg

Code	RUN1500/1500P	
ELECTRICAL DATA		
Power supply (Vac 50/60 Hz)	230	
Absorption (A)	2	
Power (W)	400	
PERFORMANCE DATA		
Speed (m/s)	0,25	
Force (N)	1000	
Work cycle (cycles/hour)	60	
DIMENSIONAL AND GENERAL DATA		
Protection level (IP)	44	
Working temp. (°C Min/Max)	-20 ÷ +50	
Dimensions (mm)	400x255x390 h	
Weight (kg)	19	

DIMENSIONS





		rece	iver				transı	mitte	r							photo	ocells	;					flas	hing	light
Code	Built-in*	IXO	OXIBD	OXILR	ERA INTI	ERA ONE	ERA ONE BD	ERA ONE LR	ERA FLOR	NICEWAY	EPS	EPM	Td3	EPSB	EPMB	EPLB	EPMOW	EPMOR	F210	FT210	F210B	FT210B	ELAC	ELDC	WLT
RUN1500/1500P		•	•	•	•	•	•	•	•	•				•	•	•	•	•			•	•		•	•

^{*} Radio receiver incompatible with Opera system

^{*} Not compatible with the Solemyo kit and PS124

Nice

BiDi

Yubii

OPER#

BLUEBU

EBUS

Run 1800/2500

For sliding gates weighing up to 1800 kg (RUN1800) and up to 2500 kg (RUN2500)

Suitable to operate in extreme conditions, in systems for intensive use.

Ventilated motor with inductive limit switch (RUN1800P/RUN2500P) or electrome-chanical limit switch (RUN1800/RUN2500/RUN2500I).

Easy to install: the BlueBUS system enables connections by means of just two wires between the control unit and up to 15 control safety and signalling devices.

Safe: the acceleration settings (at the start of the manoeuvre) and the deceleration settings (at the end of the manoeuvre) are precise and reliable.

Advanced temperature sensor: Run is able to manage force, adapting it to the different climatic and environmental conditions, while adapting the thermal cut-out protection and intensity of self-ventilation, depending on the temperature reading.

Master/slave selection: for automatic synchronisation even of 2 motors, allowing automation of sliding gates with two opposing leaves.

Practical and functional: the control unit (and inverter on version RUN2500I), housed inside Run, can be simply connected by means of the practical connector quide.

Silent: gear motor on bearings.

RUN2500I version with built-in inverter


Perfect movement: the inverter enables the power supply and drive of the 3-phase motor with single-phase current at 230 Vac, acting on the frequency to adjust speed of the automation from a minimum of 8.2 m/min to maximum 15.4 m/min. In the automation deceleration phase, the inverter, which dialogues with the control unit, increases the torque, thus improving performance and reducing the risk of the automation blocking on impact with obstacles.

Nice **BiDirectional products** indicate the status of the automations and confirm correct reception of the command.

Discover the complete range of BiDirectional products on page 176.

Yubii is the new Nice ecosystem that connects all the automations in the home.

Discover all the benefits of the Yubii system on page



Pack/Pallet





CORE Nice Wi-Fi-Radio Gateway.

Pc./Pack 1



IT4WIFI

Smart Wi-fi interface to manage gates and garage doors by smart-

Pc./Pack 1



RUN2500I.

Pc/Pack 1



RUA3 Spare inverter for RUN2500I.

Pc./Pack 1



ROA7

M4 rack, zinc coated, 22x22x1000 mm.

Pc./Pack 10



ROA8

RUA1

Spare control unit for

RUN2500/2500P.

Pc./Pack 1

RUN1800/1800P and

M4 rack, 30x8x1000 mm, zinc coated with spacers and screws.

Pc./Pack 10



mm, zinc coated, to be coupled with RUA12.

Pc./Pack 10



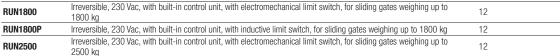
RUA2

Spare control unit, for



ROA81

M6 rack, 30x30x1000



RUN2500P Irreversible, 230 Vac, with built-in control unit, with inductive limit switch, for sliding gates weighing up to 2500 kg 12 Irreversible, 230 Vac, with built-in control unit and inverter, with electromechanical limit switches, for sliding gates RUN25001 12 weighing up to 2500 kg

Code	RUN1800/1800P	RUN2500/2500P	RUN2500I
ELECTRICAL DATA			
Power supply (Vac/Hz)	230	/50*	230/50-60
Absorption (A)	3	3,8	3,7
Power (W)	700	870	650
PERFORMANCE DATA	·		
Speed (m/s)	0,	17	0,26
Force (N)	1110	1390	1660
Work cycle (cycles/hour)	4	12	56
DIMENSIONAL AND GENERAL DATA	·		
Protection level (IP)		44	
Working temp. (°C Min/Max)		-20 ÷ +50	
Dimensions (mm)		400x255x390 h	
Weight (kg)	24	4,5	25

^{* 60} Hz version available on request.

TECHNICAL SPECIFICATIONS

Description

Code



RUA12

12-teeth pinion, module 6. to be coupled with rack ROA81. The Run automation is supplied with a module 4 pinion to be used with the standard racks ROA7 and ROA8.

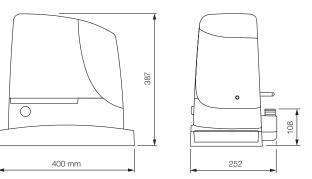
Pc./Pack 1



Signboard.

Pc./Pack 1

DIMENSIONS



		rece	eiver		transmitter						photocells											flashing light			
Code	Built-in*	0XI	OXIBD	OXILR	ERA INTI	ERA ONE	ERA ONE BD	ERA ONE LR	ERA FLOR	NICEWAY	EPS	EPM	EPL	EPSB	EPMB	EPLB	EPMOW	EPMOR	F210	FT210	F210B	FT210B	ELAC	ELDC	WLT
RUN1800/1800P		•	•	•	•	•	•	•	•	•				•	•	•	•	•			•	•		•	•
RUN2500/2500P		•	•	•	•	•	•	•	•	•				•	•	•	•	•			•	•		•	•
RUN2500I		•	•	•	•	•	•	•	•	•				•	•	•	•	•			•	•		•	•

^{*} Radio receiver incompatible with Opera system







Tub

For sliding gates weighing up to 4000 kg



Ideal for industrial use.

Irreversible electromechanical 400 Vac gear motor with built-in D-PRO 500 control unit.

Powerful: ideal for automating large industrial gates. Functionality and safety: programmable, with electromechanical brake to eliminate gate inertia. Self-ventilated motor to increase the working cycles.

Maximum durability and silence: bronze and metal gears.

Advanced: Tub satisfies all control needs thanks to the possibility of easily and precisely managing the various functions with the O-View programmer.

Practical: the lever release enables safe and simple operation.

Nice **BiDirectional products** indicate the status of the automations and confirm correct reception of the command.

Discover the complete range of BiDirectional products on page 176.

Yubii is the new Nice ecosystem that connects all the automations in the home.

Discover all the benefits of the Yubii system on page 170.

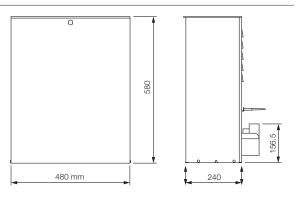
TECHNICAL SPECIFICATIONS

Code	Description
TUB4000	Irreversible, electromechanical limit switch, 400 Vac, with built-in D-PRO 500 control unit

Code	TUB4000	
ELECTRICAL DATA		
Power supply (Vac 50 Hz)*	400	
Absorption (A)	1,6	
Power (W)	580	
PERFORMANCE DATA		
Speed (m/s)	0,16	
Force (N)	7740	
Work cycle (cycles/hour)**	42	
DIMENSIONAL AND GENERAL DATA		
Protection level (IP)	54	
Working temp. (°C Min/Max)	-20 ÷ +55	
Dimensions (mm)	480x240x580 h	
Weight (kg)	60	

^{*} Usable also at 60 Hz with consequent change in performance ratings.

DIMENSIONS



COMMON ACCESSORIES



CORE Nice Wi-Fi-Radio Gateway.

Pc./Pack 1



IBT4N

Interface for connecting the O-View programming unit.

Pc./Pack 1

COMMON ACCESSORIES



IT4WIFI Smart Wi-fi interface

to manage gates and garage doors by smartphone.

Pc./Pack 1



DPRO500 Spare control unit.

Pc./Pack 1

Pc./Pack 1

tial free outputs.

NDA040



ROA81 For optional poten-



M6 rack. 30x30x1000 mm. zinc coated, to be coupled with RUA12.

Pc./Pack 10



Signboard.

^{**} With leafs up to 5 m long.



Racks

For sliding gates or on motors with pinion

Plastic ratchet for gates weighing up to 500 kg (ROA6).

Galvanised ratchet, ideal for all types of sliding gate: ROA7 for welding directly on the gate, ROA8 **practical and quick to install** thanks to the use of spacers.



ROA6

M4 25x20x1000 mm slotted nylon rack with metal insert. For gates weighing up to 500 kg.

Pc./Pack 10



......

ROA7 M4 rack, zinc coated, 22x22x1000 mm.

Pc./Pack 10

ROA8

M4 rack, 30x8x1000 mm, zinc coated with spacers and screws.

Pc./Pack 10



M6 rack, 30x30x1000 mm, zinc coated, to be coupled with RUA12.







Barrier gate operator systems

NiceBar System

118. S-Bar

120. M-Bar

124. L-Bar

Wide System

130.

S/M/L Bar Barrier gate operators for all sizes

High performing, reliable and durable. Elegant, streamlined design. Carefully selected materials. Greater convenience, safety at all times.

Integrated solutions for all requirements.

Barrier gate operators to control road access to car parks, industrial, private and block of flats transit areas, including high traffic ones.

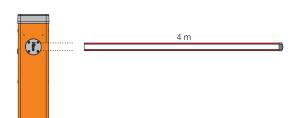
5 models in 3 standard versions, up to 7 modular bars from 3 to 9 m.

Easy transport and optimised management in the warehouse.



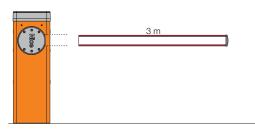
Selection guide, composition of bars and accessories

Bars and accessories are not included in the gear motor's code



S4BAR With specific 4 m bar

Designed for: protective rubber trim, indicator lights



4 m

3 m 3 m 4 m

M3BAR With 3 m bar

Designed for: protective rubber trim, indicator lights

M5BAR With 4 m bar

Designed for: protective rubber trim, indicator lights, rack (1 pcs), mobile stand

With 5 m bar

Designed for: protective rubber trim, indicator lights, mobile stand

M7BAR

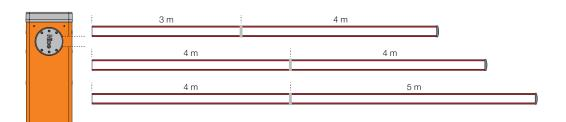
With 5 m bar Designed for: protective rubber trim, indicator lights, rack (2 pcs), mobile stand

With 6 m bar (3+3 m)*

Designed for: protective rubber trim, indicator lights, rack (2 pcs), mobile stand

With 7 m bar (3+4 m)*

Designed for: protective rubber trim, indicator lights, mobile stand



L9BAR With 7 m bar (3+4 m)*

Designed for: protective rubber trim, indicator lights, rack (3 pcs), mobile stand

With 8 m bar (4+4 m)*

Designed for: protective rubber trim, indicator lights, rack (3 pcs), mobile stand

With 9 m bar (4+5 m)*

Designed for: protective rubber trim, indicator lights

^{*} Use XBA9 joint to assemble bars

^{*} Use XBA9 joint to assemble bars

S-Bar

of road access

Electromechanical road barrier system for control

24 Vdc gear motor with built-in control unit.

Strength and reliability: tough steel structure, new robust balancing springs guaranteed to 500,000 cycles and elliptical section shaft with high resistance to gusts of wind.

Optional flashing or traffic light can be integrated in

More comfort and safety in programming and maintenance phases: the separate enclosures for electronics and mechanics protect internal parts from potential risks.

Rapid and easy access to the control unit located in the upper section of the barrier body.

Simple fixture of the completely concealed photocells onto the specially designed seats on the barrier body. More safety and reliability: obstacle detection and monitoring of motor absorption during automation movement.

Automatic fault diagnostics during operation with consequent signalling of fault type through specific flash

Provision for connection of latest generation optical and resistive sensitive edges (with 8.2 KOhm resistance).

Energy saving: the system sets to standby when not in use to save consumption.

No black out: emergency backup power with the optional batteries housed inside the case.

Release from side with Nice triangular key: can be installed on either side.

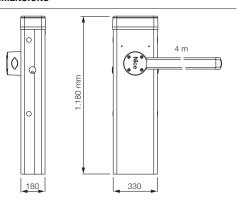
Nice **BiDirectional products** indicate the status of the automations and confirm correct reception of the command.

Discover the complete range of BiDirectional products on page 176.

Yubii is the new Nice ecosystem that connects all the automations in the home.

Discover all the benefits of the Yubii system on page

DIMENSIONS





For swing gates



CORE Nice Wi-Fi-Radio Gateway.

Pc./Pack 1



IBT4N

Interface for connecting the O-View programming unit.

Pc./Pack 1



IT4WIFI

Smart Wi-fi interface to manage gates and garage doors by smart-phone (*).

Pc./Pack 1



XBA19

White paint-finished aluminium bar 45x58x4270 mm.

Pc./Pack 1



XBA20Spare control unit, for S4BAR.

Pc./Pack 1



PS12424 V battery with integrated battery charger.

Pc./Pack 1



XBA13Rubber impact protection strip. Length 1 m.

Pc./Pack 9



WA10Red adhesive reflector strips.

Pc./Pack 24



SIA1 nchorage base with clamps.

Pc./Pack 1



XBA7Integrable flashing light.

Pc./Pack 1



XBA4

Indicator lights for click fixture on upper or lower side of bar. Length 4 m.

Pc./Pack 1



WA11

Adjustable stand for bars.

Pc./Pack 1

SOLEMYO KIT

The solar power to automate gates, garage doors or barrier gates. See page 229.

IN ORDER TO HAVE A FULLY FUNCTIONAL BARRIER GATE OPERATOR SYSTEM:

1. CHOOSE THE GEAR MOTOR 2. SELECT THE BAR

TECHNICAL SPECIFICATIONS

With bar up	to 4 m, irreversible 230 Vac, 24 Vdc motor, with foundation plate:
Code	Description
S4BAR	With steel case with protective cataphoresis treatment and paint finish
S4BARI	With stainless steel case

Code	S4BAR	S4BARI
ELECTRICAL DATA		
Power supply (Vac 50/60 Hz)	23	30
Power supply (Vdc)	2	4
Absorption (A)	1	1
Power (W)	30	00
PERFORMANCE DATA		
Speed (s)	<	4
Torque (Nm)	10	00
Work cycle (cycles/hour)*	10	00
DIMENSIONAL AND GENERAL DATA		
Protection level (IP)	4.	4
Working temp. (°C Min/Max)	-20 ÷	- +50
Dimensions (mm)	330x180)x1180 h
Weight (kg)	4	6

		rece	iver			1	trans	mitte	r							photo	ocells	;					flas	hing	light
Code	Built-in*	0XI	OXIBD	OXILR	ERA INTI	ERA ONE	ERA ONE BD	ERA ONE LR	ERA FLOR	NICEWAY	EPS	ЕРМ	EPL	EPSB	EPMB	EPLB	EPMOW	EPMOR	F210	FT210	F210B	FT210B	ELAC	ELDC	WLT
S4BAR		•	•	•	•	•	•	•	•	•				•	•	•	•	•			•	•		•	•
S4BARI		•	•	•	•	•	•	•	•	•				•	•	•	•	•			•	•		•	•

^{*} Radio receiver incompatible with Opera system

^{*} Not compatible with the Solemyo kit and PS124

Nice





For bars up from 3 to 7 m.

24 Vdc gear motor with built-in control unit.

Simplified programming: control unit with display and joystick to make setting operating parameters even

The control unit has an output to power 24 Vdc devices and two inputs to control loop detectors with the LP21 and LP22 accessories.

Modular: bars are easily assembled using the aluminium expansion joint.

Possibility for intelligent control of two opposing automations thanks to "master/slave" function.

Strength and reliability: tough steel structure, new robust balancing springs guaranteed to 2,000,000 cycles and elliptical section shaft with high resistance to gusts of wind.

Optional flashing or traffic light can be integrated in

Encoder movement control and electromechanical limit switches.

More comfort and safety in programming and maintenance phases: the separate enclosures for electronics and mechanics protect internal parts from potential risks.

Rapid and easy access to the control unit located in the upper section of the barrier body.

Simple fixture of the completely concealed photocells onto the specially designed seats on the barrier body.

More safety and reliability: obstacle detection and monitoring of motor absorption during automation movement.

Automatic fault diagnostics during operation with consequent signalling of fault type through specific flash sequences.

Provision for connection of latest generation optical and resistive sensitive edges (with 8.2 KOhm resistance).

Energy saving: the system sets to standby when not in use to save consumption.

No black out: with the optional batteries (PS224) housed inside the gear motor.

Release from side with metal key: can be installed on either side.

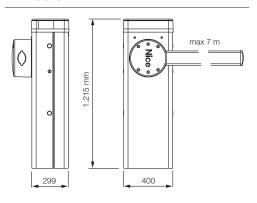
Nice **BiDirectional products** indicate the status of the automations and confirm correct reception of the command.

Discover the complete range of BiDirectional products on page 176.

Yubii is the new Nice ecosystem that connects all the automations in the home.

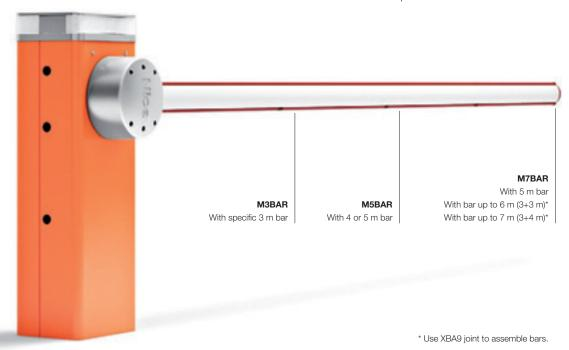
Discover all the benefits of the Yubii system on page

DIMENSIONS





Electromechanical road barrier system for control of road access





CORE Nice Wi-Fi-Radio Gateway.

Pc./Pack 1



IBT4N

Interface for connecting the O-View programming unit.

Pc./Pack 1



IT4WIFI

Smart Wi-fi interface to manage gates and garage doors by smartphone (*).

Pc./Pack 1



BCU1

Spare control unit.

Pc./Pack 1



PS22424 Vdc buffer batter.

Pc./Pack 1

tter.

1 channel.

Pc./Pack 1

Magnetic loop detector

LP21



LP22 Magnetic loop detector 2 channels.

Pc./Pack 1



SOLEMYO KIT
The solar power to

automate gates, garage doors or barrier gates.

See page 229.

IN ORDER TO HAVE A FULLY FUNCTIONAL BARRIER GATE OPERATOR SYSTEM:

1. CHOOSE THE GEAR MOTOR 2. SE

2. SELECT THE BAR

3. COMPLETE THE SYSTEM WITH THE OPTIONAL ACCESSORIES

TECHNICAL SPECIFICATIONS

LOIIIIOAL	. or contouron
With bar up t	o 3 m, irreversible 230 Vac, 24 Vdc motor, with foundation plate:
Code	Description
M3BAR	With steel case with protective cataphoresis treatment and paint finish. For intensive use
M3BARI	With stainless steel case
With bar up t	to 4 or 5 m, irreversible 230 Vac, 24 Vdc motor, with foundation plate:
Code	Description
M5BAR	With steel case with protective cataphoresis treatment and paint finish. For intensive use
M5BARI	With stainless steel case
With bar up t	to 5, 6 or 7 m, irreversible 230 Vac, 24 Vdc motor, with foundation plate:
Code	Description
M7BAR	With steel case with protective cataphoresis treatment and paint finish
M7BARI	With stainless steel case

Code	M3BAR	M3BARI	M5BAR	M5BARI	M7BAR	M7BARI						
ELECTRICAL DATA	<u>.</u>											
Power supply (Vac 50/60 Hz)			2:	30								
Power supply (Vdc)		24										
Absorption (A)	1	1,3	1	,1	1,	,1						
Power (W)	1:	50	1	10	11	10						
PERFORMANCE DATA	<u> </u>											
Speed min.÷max. (s)	1,5	5 ÷ 4	3 -	÷ 6	6 ÷ 10							
Torque (Nm)	10	00	21	00	30	00						
Work cycle (cycles/hour)	6	600	4:	50	200							
DIMENSIONAL AND GENERAL DATA												
Protection level (IP)			5	54								
Working temp. (°C Min/Max)		-20 ÷ +55										
Dimensions (mm)			400x299	9x1215 h								
Weight (kg)		8		85								

		rece	eiver		transmitter							photocells										flashing light			
Code	Built-in*	IXO	OXIBD	OXILR	ERA INTI	ERA ONE	ERA ONE BD	ERA ONE LR	ERA FLOR	NICEWAY	ВВ	EPM	P.L	EPSB	EPMB	EPLB	EPMOW	EPMOR	F210	FT210	F210B	FT210B	ELAC	ELDC	WLT
M3BAR / M3BARI		•	•	•	•	•	•	•	•	•				•	•	•	•	•			•	•		•	•
M5BAR / M5BARI		•	•	•	•	•	•	•	•	•				•	•	•	•	•			•	•		•	•
M7BAR / M7BARI		•	•	•	•	•	•	•	•	•				•	•	•	•	•			•	•		•	•

^{*} Radio receiver incompatible with Opera system

^{*} Not compatible with the Solemyo kit and PS224

Accessories M-Bar

COMMON ACCESSORIES



XBA13Rubber impact protection strip. Length 1 m.

Pc./Pack 9



WA10Red adhesive reflector strips.

Pc./Pack 24



XBA8Integrable traffic light.
Pc./Pack 1



XBA7
Integrable flashing light.
Pc./Pack 1



XBA16 nchorage base with clamps.

Pc./Pack 1



WA11Adjustable stand for bars.

Pc./Pack 1

BARS FOR M3BAR



XBA15White paint-finished aluminium bar 69x92x3150

Pc./Pack 1

mm.

ACCESSORIES FOR M3BAR



XBA4
Indicator lights for click fixture on upper or lower side of bar.
Length 4 m.

Pc./Pack 1



XBA10Pivot joint for bars up to 4 m.

Pc./Pack 1



XBA11 Joint for bars (from 1950 mm to 2400 mm).

BARS FOR M5BAR



XBA14 White paint-finished aluminium bar 69x92x4150 mm.

Pc./Pack 1



XBA5

White paint-finished aluminium bar 69x92x5150

Pc./Pack 1



XBA4

Indicator lights for click fixture on upper or lower side of bar. Length 4 m.

ACCESSORIES FOR M5BAR

Pc./Pack 1



XBA6

Indicator lights for click fixture on upper or lower side of bar. Length 6 m.

Pc./Pack 1



XBA10

Pivot joint for bars up to 4 m.

Pc./Pack 1



XBA11

Joint for bars (from 1950 mm to 2400 mm).

Pc./Pack 1



WA12

Mobile stand for bars - new fully reinforced version.

Pc./Pack 1



WA13

Aluminium rack up to 2 m.

Pc./Pack 1

BARS FOR M7BAR



XBA15

White paint-finished aluminium bar 69x92x3150 mm.

Pc./Pack 1



XBA14

White paint-finished aluminium bar 69x92x4150 mm.

Pc./Pack 1



White paint-finished alu-



XBA5

minium bar 69x92x5150 mm.

Pc./Pack 1

ACCESSORIES FOR M7BAR



XBA9

Expansion joint.

Pc./Pack 1



XBA6

Indicator lights for click fixture on upper or lower side of bar. Length 6 m.

Pc./Pack 1



XBA18

Indicator lights for click fixture on upper or lower side of bar. Length 8 m.

Pc./Pack 1



WA12

Mobile stand for bars - new fully reinforced version.

Pc./Pack 1



WA13

Aluminium rack up to 2 m.

OPERA

L-Bar

Electromechanical road barrier system for control of road access



Powerful and fast, for bars from 7 to 9 m.

24 Vdc gear motor with built-in control unit.

Simplified programming: control unit with display and joystick to make setting operating parameters even

The control unit has an output to power 24 Vdc devices and two inputs to control loop detectors with the LP21 and LP22 accessories.

Modular: bars are easily assembled using the aluminium expansion joint.

Possibility for intelligent control of two opposing automations thanks to "master/slave" function.

Strength and reliability: tough steel structure, new robust balancing springs guaranteed to 2,000,000 cycles and elliptical section shaft with high resistance to gusts of wind.

Optional flashing or traffic light can be integrated in

Encoder movement control and electromechanical limit switches.

More comfort and safety in programming and maintenance phases: the separate enclosures for electronics and mechanics protect internal parts from potential risks.

Rapid and easy access to the control unit located in the upper section of the barrier body.

Simple fixture of the completely concealed photocells onto the specially designed seats on the barrier body.

More safety and reliability: obstacle detection and monitoring of motor absorption during automation movement.

Automatic fault diagnostics during operation with consequent signalling of fault type through specific flash sequences.

Provision for connection of latest generation optical and resistive sensitive edges (with 8.2 KOhm resistance).

Energy saving: the system sets to standby when not in use to save consumption.

No black out: with the optional batteries (PS224) housed inside the gear motor.

Release from side with metal key: can be installed on either side.

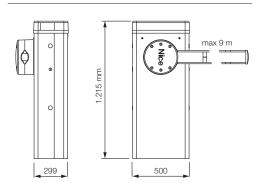
Nice **BiDirectional products** indicate the status of the automations and confirm correct reception of the command.

Discover the complete range of BiDirectional products on page 176.

Yubii is the new Nice ecosystem that connects all the automations in the home.

Discover all the benefits of the Yubii system on page

DIMENSIONS





CORE Nice Wi-Fi-Radio Gateway.

Pc./Pack 1



IBT4N

Interface for connecting the O-View programming unit.

Pc./Pack 1



IT4WIFI

Smart Wi-fi interface to manage gates and garage doors by smartphone (*).

Pc./Pack 1



BCU1

Spare control unit.

Pc./Pack 1



PS224 24 Vdc buffer batter.

Pc./Pack 1



LP21 Magnetic loop detector 1 channel.

Pc./Pack 1



LP22 Magnetic loop detector 2 channels.

Pc./Pack 1



SOLEMYO KIT The solar power to automate gates, garage doors or barrier gates.

See page 229.

IN ORDER TO HAVE A FULLY FUNCTIONAL BARRIER GATE OPERATOR SYSTEM:

1. CHOOSE THE GEAR MOTOR 2. SELECT THE BAR

3. COMPLETE THE SYSTEM WITH THE OPTIONAL ACCESSORIES

TECHNICAL SPECIFICATIONS

With bar up	With bar up to 9 m, irreversible 230 Vac, 24 Vdc motor, with foundation plate:							
Code	Description							
L9BAR	With steel case with protective cataphoresis treatment and paint finish							
L9BARI	With stainless steel case							

Code	L9BAR	L9BARI
ELECTRICAL DATA		
Power supply (Vac 50/60 Hz)	23	0
Power supply (Vdc)	24	1
Absorption (A)	1,0	3
Power (W)	16	0
PERFORMANCE DATA		
Speed min.÷max. (s)	8 ÷	12
Torque (Nm)	40	0
Work cycle (cycles/hour)	15	0
DIMENSIONAL AND GENERAL DATA		
Protection level (IP)	54	4
Working temp. (°C Min/Max)	-20 ÷	+55
Dimensions (mm)	500x299x	x1215 h
Weight (kg)	98	3

		rece	iver		transmitter						photocells										flashing light				
Code	Built-in*	IXO	OXIBD	OXILR	ERA INTI	ERA ONE	ERA ONE BD	ERA ONE LR	ERA FLOR	NICEWAY	EPS	EPM	Td3	EPSB	EPMB	EPLB	EPMOW	EPMOR	F210	FT210	F210B	FT210B	ELAC	ЭСТЭ	WLT
L9BAR / L9BARI		•	•	•	•	•	•	•	•	•				•	•	•	•	•			•	•		•	•

^{*} Radio receiver incompatible with Opera system

^{*} Not compatible with the Solemyo kit and PS224

Accessories L-Bar

BARS



XBA15 White paint-finished aluminium bar 69x92x3150 mm.

Pc./Pack 1



XBA14 White paint-finished aluminium bar 69x92x4150

Pc./Pack 1



XBA5 White paint-finished aluminium bar 69x92x5150

Pc./Pack 1



XBA9 Expansion joint.

Pc./Pack 1



XBA18 Indicator lights for click fixture on upper or lower side of bar. Length 8 m.

Pc./Pack 1



XBA8
Integrable traffic light.

Pc./Pack 1



XBA7

Integrable flashing light.

Pc./Pack 1



XBA13Rubber impact protection strip. Length 1 m.

Pc./Pack 9



WA10Red adhesive reflector strips.

Pc./Pack 24



WA13Aluminium rack up to 2 m.

Pc./Pack 1



XBA17 nchorage base with clamps.

Pc./Pack 1



WA12 Mobile stand

Mobile stand for bars - new fully reinforced version.

Pc./Pack 1



WA11

Adjustable stand for bars.



Nice Wide, solid and essential



EASY TO INSTALL

Large front door for quick and easy access. The bar can be assembled either on the right or left. Easily removable reinforced gear motor support.



VANDAL-PROOF SAFETY

Photocells integrated inside the barrier body, minimum visual impact and maximum protection.




PRACTICAL TO MAINTAIN

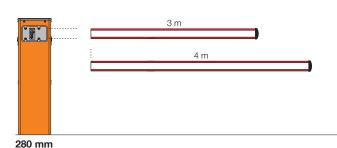
The built-in control unit can be removed to simplify wiring and maintenance. A backup battery installed inside the control unit prevents blackout problems.



COMFORTABLE AND INTUITIVE RE-

Easy release of barrier system thanks to a triangular key.





WIDES

With 3 m bar

Designed for: protective rubber trim, indicator lights, pivot joint, rack (1 pcs)

With 4 m bar

Designed for: protective rubber trim, indicator lights, pivot joint



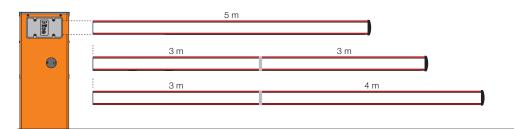
WIDEM

With 4 m bar

Designed for: protective rubber trim, indicator lights, pivot joint, pivot joint, rack (2 pcs), mobile stand

0_0

420 mm



WIDEL

With 5 m bar

Designed for: protective rubber trim, indicator lights, rack (2 pcs), mobile stand

With 6 m bar (3+3 m)*

Designed for: protective rubber trim, indicator lights, rack (2 pcs), mobile stand

With 7 m bar (3+4 m)*

Designed for: protective rubber trim, indicator lights

* Use XBA9 joint to assemble bars

Wide System

Electromechanical road barrier system for control of road access

24 Vdc gear motor, with built-in control unit, adjustable speed and anti-crush safetv function.

Two types of case available, galvanized steel or stainless steel (AISI 304) in three sizes from 3 to 7 metres

More comfort and safety in programming and maintenance phases: The same built-in control unit is used on all versions, and is installed in the bottom part of the barrier body.

Large front door for quick and easy access.

Easily-removable reinforced gear motor support.

Maximum safety: when both opening and closing; barrier body supports on the inside for minimum visual

Electronically-adjustable speed from 3.5" (Wide M) to 5" (Wide L) for fast opening.

Sturdiness, reliability and easy installation: elliptical section bar for lighter weight and higher wind-gust resistance; special profile for fast assembly of the accessories.

Optional pivot joint to protect the barrier in the event of collision.

The bar can be assembled either on the right or left.

Easy to balance, thanks to practical spring tension adjustment.

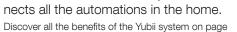
No black out: operation is guaranteed in the event of power outages by the PS234 backup battery installed inside the control unit.

Release with triangular key protected against the

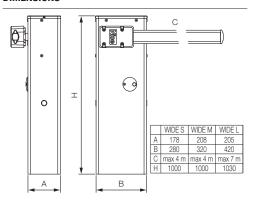
Nice **BiDirectional products** indicate the status of the automations and confirm correct reception of the command.

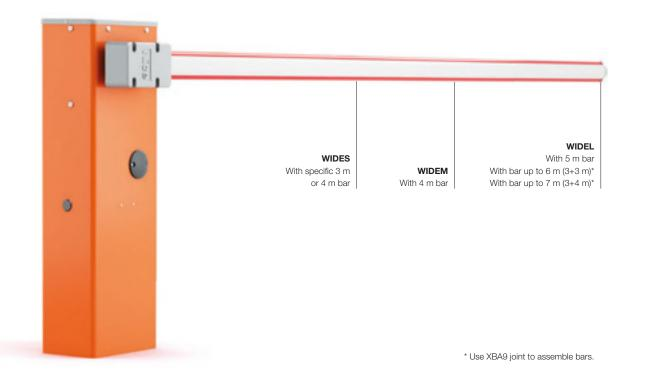
Discover the complete range of BiDirectional products on page 176.

Yubii is the new Nice ecosystem that con-



DIMENSIONS







CORE Nice Wi-Fi-Radio Gateway.

Pc./Pack 1



WIA20 Spare control unit.

Pc./Pack 1



PS324 24 V battery with integrated battery charger.

Pc./Pack 1



XBA13 Rubber impact protection strip. Length 1 m.

Pc./Pack 9



WA10 Red adhesive reflector strips.

Pc./Pack 24



WA11 Adjustable stand for bars.

Pc./Pack 1



WA13 Aluminium rack up to 2 m.

Pc./Pack 1

TECHNICAL SPECIFICATIONS

1. CHOOSE THE GEAR MOTOR

With bar up 1	to 4 m, irreversibile 230 Vac, irreversible 230 Vac, 24 Vdc motor, with foundation plate: !da duplicazione!
Code	Description
WIDES	With painted galvanised steel case
WIDESI	With stainless steel case
WIDEM	With painted galvanised steel case
WIDEMI	With stainless steel case

With bar up 1	With bar up to 7 m, irreversibile 230 Vac, irreversible 230 Vac, 24 Vdc motor, with foundation plate: !da duplicazione!							
Code	Description							
WIDEL	With painted galvanised steel case							
WIDELI	With stainless steel case							

Code	WIDES	WIDESI	WIDEM	WIDEMI	WIDEL	WIDELI			
ELECTRICAL DATA					,				
Power supply (Vac 50/60 Hz)			2	30					
Power supply (Vdc)			2	4					
Absorption (A)		1	1	,1	0	,6			
Power (W)		3	00		3	60			
PERFORMANCE DATA	·								
Speed (s)		4	3	,5	5				
Torque (Nm)	10	00	1-	40	2	00			
Work cycle (cycles/hour)	10	00	3	00	200				
DIMENSIONAL AND GENERAL DATA									
Protection level (IP)			5	54					
Working temp. (°C Min/Max)		-20 ÷ +50							
Dimensions (mm)	280x178	3x1000 h	320x20	5x1000 h	420x205x1030 h				
Weight (kg)	4	10	4	16	54				

COMPATIBILITY TABLE WITH CONTROL SYSTEMS AND ACCESSORIES

IN ORDER TO HAVE A FULLY FUNCTIONAL BARRIER GATE OPERATOR SYSTEM:

		rece	iver			transmitter						photocells										flashing light		
Code	Built-in*	OXI	OXIBD	OXILR	ERA INTI	ERA ONE	ERA ONE BD	ERA ONE LR	ERA FLOR	NICEWAY	ВъS	EPM	EPL	EPSB	EPMB	EPLB	EPMOR	F210	FT210	F210B	FT210B	ELAC	ELDC	WLT
WIDES / WIDESI		•	•	•	•	•	•	•	•	•	•	•	•				•	•	•				•	
WIDEM / WIDEMI		•	•	•	•	•	•	•	•	•	•	•	•				•	•	•				•	
WIDEL / WIDELI		•	•	•	•	•	•	•	•	•	•	•	•				•	•	•				•	

^{*} Radio receiver incompatible with Opera system

Accessories Wide

BARS FOR WIDE S

ACCESSORIES FOR WIDE S



XBA19 White paint-finished aluminium bar 45x58x4270 mm.

Pc./Pack 1



XBA4 Indicator lights for click fixture on upper or lower side of bar. Length 4 m.

Pc./Pack 1



WIA10 Pivot joint.

Pc./Pack 1



nchorage base with clamps.

Pc./Pack 1

BARS FOR WIDE M

ACCESSORIES FOR WIDE M



XBA19 White paint-finished aluminium bar 45x58x4270

Pc./Pack 1

mm.



XBA4 Indicator lights for click fixture on upper or lower side of bar. Length 4 m.

Pc./Pack 1



WIA10 Pivot joint.

Pc./Pack 1



SIA1 nchorage base with

clamps. Pc./Pack 1



WA12

Mobile stand for bars - new fully reinforced version.

Pc./Pack 1



WIA11

Joint for bar for Wide M.

BARS FOR WIDE L



XBA15 White paint-finished aluminium bar 69x92x3150 mm.

Pc./Pack 1



XBA14

White paint-finished aluminium bar 69x92x4150

Pc./Pack 1



XBA5

White paint-finished aluminium bar 69x92x5150

Pc./Pack 1

ACCESSORIES FOR WIDE L



XBA9

Expansion joint. Pc./Pack 1



Indicator lights for click fixture on upper or lower side of bar. Length 6 m.

Pc./Pack 1



XBA18

Indicator lights for click fixture on upper or lower side of bar. Length 8 m.

Pc./Pack 1



SIA2

nchorage base with clamps.

Pc./Pack 1



Mobile stand for bars - new fully reinforced version.





Systems for garage and industrial door

For sectional and up-and-over doors

140. Spykit 550

142. Spykit 650/800 BD

144. Spinbus

148. Spinbuskit 20/22/23 BD

150. Spinkit

For up-and-over and articulated doors

152. Ten

154. Tenkit

For sectional doors

156. Soon

158. Sumo

For folding 2-leaf doors

160. Hyppo 7100

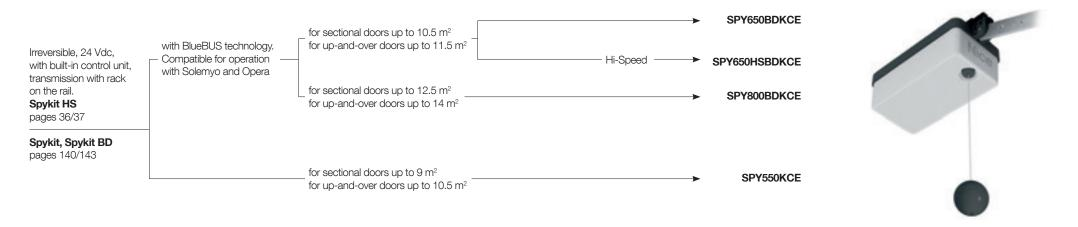
For balanced rolling doors

164. Giro

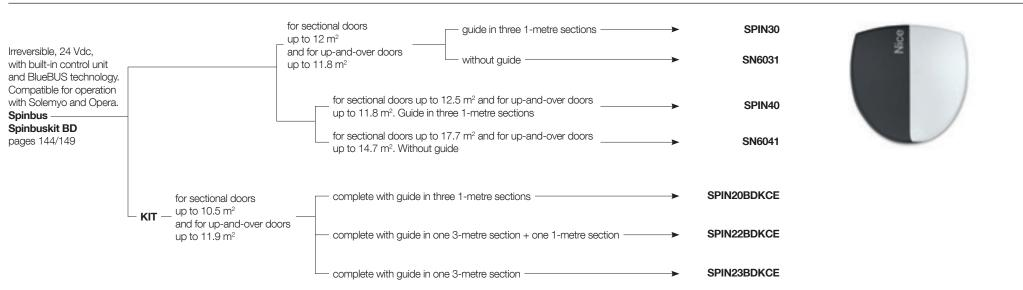
166. Rondo

Selection guide

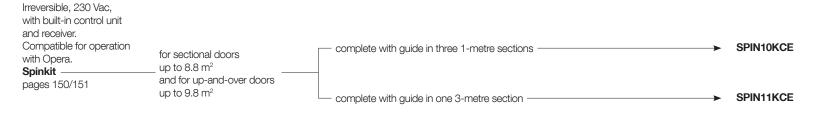
For sectional and up-and-over doors, also available in kit with bidirectional technology



For sectional and up-and-over doors, also available in kit with bidirectional technology

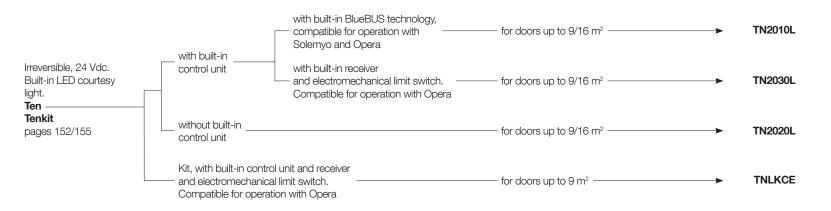


For sectional and up-and-over doors, in kit





For up-and-over doors, also available in kit





Selection guide

For sectional doors, ideal for industrial and commercial use

Irreversible with built-in control unit, courtesy LED light, 24 Vdc motor, with absolute encoder and incorporated BlueBUS technology. Compatible for operation with Solemyo and Opera.

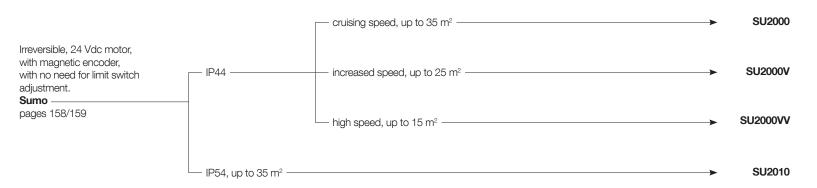
Soon

pages 156/157

— for doors up to 20 m² — **SO2000**

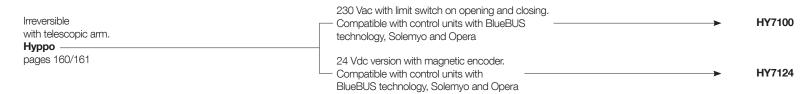


For sectional and sliding 2-leaf doors for industrial and commercial use





For folding 2-leaf doors





Nice

OPERA

24V

Spykit 550

For sectional doors up to 9 m² and up-and-over doors (including canopy doors) up to 10.5 m²

24 Vdc irreversible electromechanical gear motor for residential use, transmission with rack on the rail.

To be combined with SPYRAIL321, SPYRAIL162 and SPYRAIL081 rails.

Functional and stylish: the motor is the only component that moves on the rail, there are no chains or other noisy mechanisms. Ideal for any architectural context.

Handy: Separate control unit: more practical and convenient for programming and maintenance. Built-in LED courtesy light. Three practical keys to control the automation.

Quick to install: modular rail with assembly accessories. Limit switches easy to position along the rail with no need to stand and work on the ceiling. No chains or other noisy mechanisms to install.

Easy to program: simple and fast basic programming, using the Quick Setup procedure. Simplified advanced programming, using O-View.

ON/OFF release system: pulling the release knob once releases the motor; pulling it a second time blocks the motor again, in any position along the rail.

Inexpensive to run and environmentally-friendly: when connected to the mains in standby mode, the control unit consumes 1.5 W.

Safe: obstacle detection, motor power monitoring during travel, diagnostic messages via flashing light and courtesy light.

Adjustable acceleration and deceleration at the start and end of each manoeuvre.

Ready for installation of the latest generation 8.2 kOhm resistive sensitive edges.

Optimised logistics: for practical management and transport, the rails are available in different sizes: single 3.2 m long rail, or supplied in two 1.6 m sectionsplus a 0.8 m extension.



The kit contains:

SPY550

1 gearmotor, 550 N.



SPYBOX

1 Control unit with built-in LED courtesy light and receiver.



FLO2RE

1 Transmitter 433.92 MHz, 2 channels.





IT4WIFI

Smart Wi-fi interface to manage gates and garage doors by smartphone.

Pc./Pack 1



SPA5

Oscillating arm sliding on bearings with optimised structure for projecting up-and-over doors.

Pc./Pack 1



SPA6

Large 585 mm long connecting arm.

Pc./Pack 1



KI1

Outside release kit with metal pull-cord and lock and key.

Pc./Pack 1



SPA2

Kit for unlocking from the outside with cable.

Pc./Pack 1



TS

Signboard.

Pc./Pack 1

TECHNICAL SPECIFICATIONS

Code	Description	Pack/
Code	Description	Pallet
SPY550KCE	Kit for the automation of sectional and up-and-over doors, 550 N, with SPYBOX control unit and 1 FLO2RE transmitter. Rails not included	48

Code	SPY550KCE
ELECTRICAL DATA	
Power supply (Vac 50/60 Hz)	230 ± 10%
Absorption (A)	1,2
Maximum power (W)	200
Power in standby (W)	1,5
PERFORMANCE DATA	
Maximum speed (m/s)	0,15
Maximum force (N)	550
Nominal force (N)	180
Work cycle (cycles/hour)	20
Working cycle (cycles/day)	200
DIMENSIONAL AND GENERAL DATA	
Protection level (IP)	IP40
Working temp. (°C Min/Max)	-20 ÷ +55
Pack dimensions (mm)	380x380x125 h
Weight (kg)	3,2

RAIL TECHNICAL SPECIFICATIONS

Code	Description	Pack/
Coue	Description	Pallet
SPYRAIL321	1 x 3.2 m rail with assembly accessories	48
SPYRAIL162	2 x 1.6 m rails with assembly accessories	48
SPYRAIL081	0.8 m extension with assembly accessories (to add to the other rails so as to reach a length of 4 m)	48

Code	SPYRAIL321	SPYRAIL162	SPYRAIL081*
Туре	3.2 m (one section)	3.2 m (2 pcs length 1.6 m)	0.8 m (rails to reach length 4 m)
Installed rail length (mm)	32	70	4075
Useful travel (mm)	27	10	3515
Weight (kg)	7,5	8,35	3,3
Pack dimensions (mm)	3230x110x50	1760x110x50	960x110x50
Accessories pack dimensions (mm)		400x400x90	

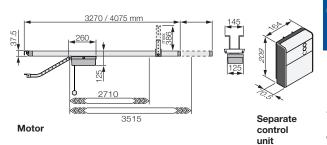
^{*} To be used in combination with SPYRAIL321 e SPYRAIL162 rails

UTILISATION LIMITS

Using the maximum travel

		ojecting d-over th SPA5)	Project and-ov (with S with s (withou	er door PA5) or prings	Sect	ional
	Н	L	Н	L	Н	L
SPY550 with 3.2 m rail	2,3 m	3,5 m	2,8 m	3,5 m	2,5 m	3,6 m
SPY550 with 4 m rail	3,1 m	2,6 m	3,5 m	2,9 m	3,3 m	2,8 m

DIMENSIONS



		rece	eiver				transı	mitte	r							photo	ocells	;					flas	hing	light
Code	Built-in*	0XI	OXIBD	OXILR	ERA INTI	ERA ONE**	ERA ONE BD**	ERA ONE LR**	ERA FLOR	NICEWAY	EPS	ЕРМ	EPL	EPSB	EPMB	EPLB	EPMOW	EPMOR	F210	FT210	F210B	FT210B	ELAC	ELDC	WLT
SPYB0X	•				•	•	•	•	•	•	•	•	•					•	•	•				•	•
SPYB0XB	•	•	•	•	•	•	•	•	•	•				•	•	•	•	•			•	•		•	•

^{*} Radio receiver incompatible with Opera system
** ERA ONE remote controls, when used with SPYBOX, work as ERA FLOR models

Nice

BiDi

ubii

SOLEMYO

OPERA

Spykit 650/800 BD

For sectional doors up to 10.5 m² (SPY650) and 12.5 m² (SPY800), up-and-over doors, including canopy doors, up to 11.5 m² (SPY650) and 14 m² (SPY800)



24 Vdc irreversible electromechanical gear motor for residential use, transmission with rack on the rail.

To be combined with SPYRAIL321, SPYRAIL162 and SPYRAIL081 rails.

Functional and stylish: the motor is the only component that moves on the rail, there are no chains or other noisy mechanisms. Ideal for any architectural context.

Handy: Separate control unit: more practical and convenient for programming and maintenance. Built-in LED courtesy light. Three practical keys to control the automation.

Quick to install: modular rail with assembly accessories. Limit switches easy to position along the rail with no need to stand and work on the ceiling. No chains or other noisy mechanisms to install.

Simple to install with the BlueBus system: requiring just two wires for connection between the control unit and the pairs of photocells and other accessories featuring BlueBus technology.

Easy to program: simple and fast basic programming, using the Quick Setup procedure. Simplified advanced programming, using O-View.

ON/OFF release system: pulling the release knob once releases the motor; pulling it a second time blocks the motor again, in any position along the rail.

Inexpensive to run and environmentally-friendly: when connected to the mains in standby mode, the control unit consumes just 0.5 W. When connected to the battery or the Solemyo kit, power consumption in standby mode is reduced to 0.1 W.

No black out: operation is guaranteed even when mains power is not available, thanks to the optional PS324 backup battery.

Safe: obstacle detection, motor power monitoring during travel, diagnostic messages via flashing light and courtesy light.

Adjustable acceleration and deceleration at the start and end of each manoeuvre.

Ready for installation of the latest generation 8.2 kOhm resistive sensitive edges.

Optimised logistics: for practical management and transport, the rails are available in different sizes: single 3.2 m long rail, or supplied in two 1.6 m sectionsplus a 0.8 m extension.

Nice **BiDirectional products** indicate the status of the automations and confirm correct reception of the command.

Discover the complete range of BiDirectional products on page 176.

Yubii is the new Nice ecosystem that connects all the automations in the home.

Discover all the benefits of the Yubii system on page 170.



The kit contains:

SPY650BDKCE

1 SPY650 gearmotor, 650 N.

SPY800BDKCE

1 SPY800 gearmotor, 800 N.



SPYBOXB

1 Control unit with LED courtesy light and OXIBD bidirectional radio receiver with connector included.



ON3EBD

1 Transmitter 433.92 MHz, 3 channels, bidirectional



CORENice Wi-Fi-Radio
Gateway.

Pc./Pack 1



SPYLIGHT

LED accessory module for Spyrail (max 2 per Spyrail).

Pc./Pack 1



IT4WIFI

Smart Wi-fi interface to manage gates and garage doors by smartphone (*).

Pc./Pack 1



PS324

24 V battery with integrated battery charger. Requires accessory TNA9 for wall mounting.

Pc./Pack 1



TNA9

Additional connection cable and supports for wall-mounting of PS324 battery.

Pc./Pack 1



Interface for connecting

the O-View program-

SPA5

IBT4N

ming unit.

Pc./Pack 1

Oscillating arm sliding on bearings with optimised structure for projecting up-and-over doors.

Pc./Pack 1



SPA6

Large 585 mm long connecting arm.

Pc./Pack 1



SPA11

Kit with additional ceiling fixing bracket for Spyrail.

Pc./Pack 1



KI1

Outside release kit with metal pull-cord and lock and key.

Pc./Pack 1



SPA2

Kit for unlocking from the outside with cable.

Pc./Pack 1



TS

Signboard.

Pc./Pack 1

SOLEMYO KIT

The solar power to automate gates, garage doors or barrier gates. See page 229.

TECHNICAL SPECIFICATIONS

Code	Description	Pack/Pallet
SPY650BDKCE	Kit for automating sectional and up-and-over doors, 650 N, with SPYBOXB control unit, OXIBD receiver with connector included and 1 ON3EBD transmitter, with bidirectional technology. Guides not included	48
SPY800BDKCE	Kit for automating sectional and up-and-over doors, 800 N, with SPYBOXB control unit, OXIBD receiver with connector included and 1 ON3EBD transmitter, with bidirectional technology. Guides not included	48

Code	SPY650BDKCE	SPY800BDKCE				
ELECTRICAL DATA	·					
Power supply (Vac 50/60 Hz)	230 ±	± 10%				
Absorption (A)	1,4	1,6				
Maximum power (W)	250	300				
Power in standby (W)	0,5	0,5				
PERFORMANCE DATA						
Maximum speed (m/s)	0,15	0,14				
Maximum force (N)	650	800				
Nominal force (N)	200	250				
Work cycle (cycles/hour)	30	30				
Working cycle (cycles/day)	300	300				
DIMENSIONAL AND GENERAL	DATA					
Protection level (IP)	IP	40				
Working temp. (°C Min/Max)	-20 ÷	+55				
Pack dimensions (mm)	380x38	80x125				
Weight (kg)	3,2	3,4				

RAIL TECHNICAL SPECIFICATIONS

Code	Description	Pack/ Pallet
SPYRAIL321	1 x 3.2 m rail with assembly accessories	48
SPYRAIL162	2 x 1.6 m rails with assembly accessories	48
SPYRAIL081	0.8 m extension with assembly accessories (to add to the other rails so as to reach a length of 4 m)	48

Code	SPYRAIL321	SPYRAIL162	SPYRAIL081*				
Туре	3.2 m (one section)	3.2 m (2 pcs length 1.6 m)	0.8 m (rails to reach length 4 n				
Installed rail length (mm)	32	70	4075				
Useful travel (mm)	27	3515					
Weight (kg)	7,5	8,35	3,3				
Pack dimensions (mm)	3230x110x50	960x110x50					
Accessories pack dimensions (mm)		400x400x90					

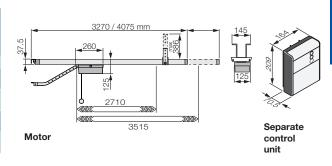
^{*} To be used in combination with SPYRAIL321 e SPYRAIL162 rails

UTILISATION LIMITS

Using the maximum travel

	Non-pro up-and-o (with	over door	or with	d-over th SPA5)	Sect	ional
	Н	L	Н	L	Н	L
SPY650 with 3.2 m rail	2,3 m	4 m	2,8 m	4 m	2,5 m	4,2 m
SPY650 with 4 m rail	3,1 m	3 m	3,5 m	3,3 m	3,3 m	3,2 m
SPY800 with 3.2 m rail	2,3 m	5 m	2,8 m	5 m	2,5 m	5 m
SPY800 with 4 m rail	3,1 m	3,7 m	3,5 m	4 m	3,3 m	3,8 m
ruii						

DIMENSIONS



		rece	eiver				trans	mitte	r							photo	ocells	3					flas	hing	light
Code	Built-in*	IX0	OXIBD	OXILR	ERA INTI	ERA ONE**	ERA ONE BD**	ERA ONE LR**	ERA FLOR	NICEWAY	ВS	EPM	P.L	EPSB	EPMB	EPLB	ЕРМОМ	EPMOR	F210	FT210	F210B	FT210B	ELAC	ELDC	WLT
SPYBOX	•				•	•	•	•	•	•	•	•	•					•	•	•				•	•
SPYBOXB	•	•	•	•	•	•	•	•	•	•				•	•	•	•	•			•	•		•	•

^{*} Radio receiver incompatible with Opera system

^{*} Not compatible with the Solemyo kit and PS324

^{**} ERA ONE remote controls, when used with SPYBOX, work as ERA FLOR models

Nice

BiDi

Yubii

OLEMYO



BLUEBUS

24V

Spinbus

For sectional doors up to 12.5 m² and up-and-over garage doors up to 11.8 m²

Irreversible electromechanical gear motor, for residential use, with belt drive, 24 Vdc motor, with magnetic encoder.

Complete version of the guide in 3 x1 m sections.

Rapid installation - anywhere! The adjustable head, cord-type release and cable-controlled, step-by-step release can be fitted in any part of the garage in order to actuate the system without a remote control device and without the need to install wall-mounted control units.

Inexpensive to run and environmentally-friendly: with the connection to the mains in standby mode the control unit with radio connected consumes just 0.8 W (SPIN30) and 1.2 W (SPIN40); when connected to a battery or to the Solemyo kit, consumption in standby mode is reduced to 0.036 W.

User-friendly thanks to the BlueBUS system: which enables connection by means of just two wires between the control unit and pair of photocells.

Safe: obstacle detection system and automatic programming of the working times; motor absorption is monitored during movement, self-diagnosis by means of a flashing light and courtesy LED light.

Adjustable acceleration and deceleration at the start and end of each manoeuvre.

Can be connected with latest generation sensitive edges 8.2 KOhm.

Luminous: built-in LED courtesy light able to replace garage lighting.

Nice **BiDirectional products** indicate the status of the automations and confirm correct reception of the command.

Discover the complete range of BiDirectional products on page 176.

Yubii is the new Nice ecosystem that connects all the automations in the home.

Discover all the benefits of the Yubii system on page



CORE Nice Wi-Fi-Radio Gateway.

Pc./Pack 1



IBT4N

Interface for connecting the O-View programming unit.

Pc./Pack 1



SNA3

Spare control unit, for SPIN30/SN6031.



garage doors by smartphone (*).

Smart Wi-fi interface

to manage gates and



SNA4 Spare control unit, for SPIN40/SN6041.



PS124 24 V battery with integrated battery charger.

Pc./Pack 1



IT4WIFI

Pc./Pack 1

SPA2 Kit for unlocking from the outside with cable.

Pc./Pack 1



Oscillating arm sliding on bearings with optimised structure for projecting up-and-over doors.

Pc./Pack 1



SPA5



SPA7

Large 585 mm long connecting arm.

Pc./Pack 1

SPA6



Kit of two additional fixing brackets.

Pc./Pack 2



SNA₁₆ Quick-connect brackets for ceiling mounting.

Pc./Pack 10

TS Signboard.

Pc./Pack 1

SOLEMYO KIT

The solar power to automate gates, garage doors or barrier gates. See page 229.

* Not compatible with the Solemyo kit and PS124

TECHNICAL SPECIFICATIONS

Code	Description	Pack/Pallet
SPIN30	Irreversible, 230 Vac, 24 Vdc motor, with incorporated control unit, 800 N. Complete with guide in three 1 m-sections	15
SPIN40	Irreversible, 230 Vac, 24 Vdc motor, with incorporated control unit, 1000 N. Complete with guide in three 1 m-sections	15

Code	SPIN30	SPIN40
ELECTRICAL DATA		
Power supply (Vac 50/60 Hz)	23	30
Absorption (A)	1,3	1,4
Power (W)	300	370
PERFORMANCE DATA		
Speed (rpm)	0,	20
Force (N)	800	1000
Working cycle (cycles/day)	5	0
DIMENSIONAL AND GENERAL DATA		
Protection level (IP)	4	0
Working temp. (°C Min/Max)	-20 ÷	- +55
Dimensions (mm)	311x32	7x105 h
Weight (kg)	3,6	4,7

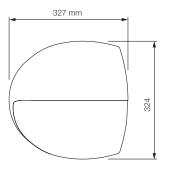
DIMENSIONS

UTILISATION LIMITS

Using the maximum travel

	Non-pro up-and do	d-over	Project and-ov	ing up- er door	Sect	ional
	Н	L	Н	L	Н	L
SPIN30	2,2 m	4,2 m	2,8 m	4,2 m	2,4 m	5 m
SPIN40	2,2 m	4,2 m	2,8 m	4,2 m	2,4 m	5,2 m

105



COMPATIBILITY TABLE WITH CONTROL SYSTEMS AND ACCESSORIES

receiver transmitter					photocells flashing											light									
Code	Built-in*	OXI	OXIBD	OXILR	ERA INTI	ERA ONE	ERA ONE BD	ERA ONE LR	ERA FLOR	NICEWAY	EPS	EPM	EPL	EPSB	EPMB	EPLB	EPMOW	EPMOR	F210	FT210	F210B	FT210B	ELAC	ELDC	WLT
SPIN30		•	•	•	•	•	•	•	•	•				•	•	•	•	•			•	•		•	•
SPIN40		•	•	•	•	•	•	•	•	•				•	•	•	•	•			•	•		•	•

^{*} Radio receiver incompatible with Opera system

For sliding gates

Spinbus

garage doors up to 14.7 m²

For sectional doors up to 17.5 m² and up-and-over





Non-reversible electromechanical gearmotor, 230 Vac for residential use, 24 Vdc motor with magnetic encoder.

For use with belt tracks SNA30 - SNA31 or chain tracks SNA30C - SNA31C.

Rapid installation - anywhere! The adjustable head, cord-type release and cable-controlled, step-by-step release can be fitted in any part of the garage in order to actuate the system without a remote control device and without the need to install wall-mounted control units.

Inexpensive to run and environmentally-friendly: when connected to the mains on standby the control unit with radio connected consumes just 0.8 W (SN6031) and 1.2 W (SN6041); when connected to a battery or to the Solemyo kit, consumption in standby mode is reduced to 0.036 W.

User-friendly thanks to the BlueBUS system: which enables connection by means of just two wires between the control unit and pair of photocells.

Safe: obstacle detection system and automatic programming of the working times; motor absorption is monitored during movement, self-diagnosis by means of a flashing light and courtesy LED light.

Adjustable acceleration and deceleration at the start and end of each manoeuvre.

Can be connected with latest generation sensitive edges

Luminous: built-in LED courtesy light able to replace garage lighting.

Nice **BiDirectional products** indicate the status of the automations and confirm correct reception of the command.

Discover the complete range of BiDirectional products on page 176.

Yubii is the new Nice ecosystem that connects all the automations in the home.

Discover all the benefits of the Yubii system on page 170.



CORENice Wi-Fi-Radio
Gateway.

Pc./Pack 1



IBT4N

Interface for connecting the O-View programming unit.

Pc./Pack 1



IT4WIFI

Smart Wi-fi interface to manage gates and garage doors by smart-phone (*).

Pc./Pack 1



SNA3

Spare control unit, for SPIN30/SN6031.



SNA4Spare control unit, for SPIN40/SN6041.



PS12424 V battery with integrated battery charger.

Pc./Pack 1



SPA2Kit for unlocking from the outside with cable.

Pc./Pack 1



SPA5

Oscillating arm sliding on bearings with optimised structure for projecting up-and-over doors.

Pc./Pack 1



SPA6Large 585 mm long connecting arm.

Pc./Pack 1



SPA7Kit of two additional fixing brackets.

Pc./Pack 2



SNA16Quick-connect brack-ets for ceiling mounting.

Pc./Pack 10



TS Signboard.

Pc./Pack 1

SOLEMYO KIT

The solar power to automate gates, garage doors or barrier gates. See page 229.

TECHNICAL SPECIFICATIONS

Code	Description	Pack/Pallet
SN6031	Irreversible, 230 Vac, 24 Vdc motor, with incorporated control unit, 800 N	15
SN6041	Irreversible, 230 Vac, 24 Vdc motor, with incorporated control unit, 1000 N	15
Code	Description	Pack/Pallet
SNA30	Pre-mounted 3 m belt track	1
SNA31	1 m extension for guide SNA30	1
SNA30C	Pre-mounted 3 m chain track	1
SNA31C	1 m extension for quide SNA30C	1

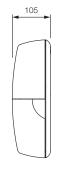
Code	SN6031	SN6041
ELECTRICAL DATA	·	
Power supply (Vac 50/60 Hz)	2	30
Absorption (A)	1,3	1,4
Power (W)	300	370
PERFORMANCE DATA		
Speed (rpm)	0,	20
Force (N)	800	1000
Working cycle (cycles/day)	5	50
DIMENSIONAL AND GENERAL DATA		
Protection level (IP)	4	40
Working temp. (°C Min/Max)	-20 -	÷ +55
Dimensions (mm)	311x32	7x105 h
Weight (kg)	3,6	4,7

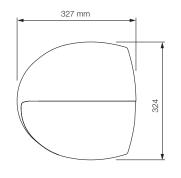
DIMENSIONS

UTILISATION LIMITS

Using the maximum travel

	up-an	ojecting d-over oor	Project and-ov	ing up- er door	Sectional				
	Н	L	Н	L	Н	L			
SN6031 wit SNA30	th 2,2 m	4,2 m	2,8 m	4,2 m	2,4 m	5 m			
SN6041 wit SNA30	th 2,2 m	4,2 m	2,8 m	4,2 m	2,4 m	5,2 m			
SN6031 wit SNA30 + SNA31	h 3,2 m	2,9 m	3,5 m	3,4 m	3,4 m	3,5 m			
SN6041 wit SNA30 + SNA31	h 3,2 m	4,2 m	3,5 m	4,2 m	3,4 m	5,2 m			





COMPATIBILITY TABLE WITH CONTROL SYSTEMS AND ACCESSORIES

		rece	eiver			transmitter				photocells										flashing light					
Code	Built-in*	IXO	OXIBD	OXILR	ERA INTI	ERA ONE	ERA ONE BD	ERA ONE LR	ERA FLOR	NICEWAY	EPS	EPM	EPL	EPSB	EPMB	EPLB	EPMOW	EPMOR	F210	FT210	F210B	FT210B	ELAC	ELDC	WLT
SN6031		•	•	•	•	•	•	•	•	•				•	•	•	•	•			•	•		•	•
SN6041		•	•	•	•	•	•	•	•	•				•	•	•	•	•			•	•		•	•

^{*} Radio receiver incompatible with Opera system

^{*} Not compatible with the Solemyo kit and PS124

Spinbuskit 20/22/23 BD

For sectional doors up to 10.5 m² and up-and-over







Three versions in kit:

• rail in three 1 m pieces SPIN20KCE;

- pre-mounted guide of 4 m (3+1 m) SPIN22KCE;
- with pre-mounted guide of 3 m SPIN23KCE.

Rapid installation - anywhere! The adjustable head, cord-type release and cable-controlled, step-by-step release can be fitted in any part of the garage in order to actuate the system without a remote control device and without the need to install wall-mounted control units.

Inexpensive to run and environmentally-friendly: with mains electricity, the control unit in stand-by with radio connected consumes just 5.2 W; connected to a battery or the Solemyo kit, consumption in stand-by drops to 0.036 W.

User-friendly thanks to the BlueBUS system: which enables connection by means of just two wires between the control unit and pair of photocells.

No black out: operation in event of power failure with optional PS124 batteries insertable in the motor.

Safe: obstacle detection system and automatic programming of the working times: motor absorption is monitored during movement, self-diagnosis by means of a flashing light and courtesy LED light.

Adjustable acceleration and deceleration at the start and end of each manoeuvre.

Can be connected with latest generation sensitive edges 8.2 KOhm.

Built-in **LED** courtesy light.

Nice **BiDirectional products** indicate the status of the automations and confirm correct reception of the command.

Discover the complete range of BiDirectional products on page 176.

Yubii is the new Nice ecosystem that connects all the automations in the home.

Discover all the benefits of the Yubii system on page





The kit contains:

SN6021

1 SN6021 gearmotor with SNA20 control unit and OXIBD bidirectional radio receiver with connector included.

garage doors up to 11.8 m²



ON3EBD

1 Transmitter 433.92 MHz. 3 channels, bidirectional

SPIN20KCE

1 Guide in three 1-metre sections.

SPIN22KCE

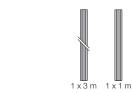
1 Guide in one 3-metre section + one 1-metre section.

SPIN23KCE

1 Guide in one 3-metre section.









CORE Nice Wi-Fi-Radio Gateway.

Pc./Pack 1



IBT4N

Interface for connecting the O-View programming unit.

Pc./Pack 1



SNA₂₀

Spare control unit for SPIN20KCE, SPIN22KCE and SPIN23KCE.



PS124 24 V battery with integrated battery charger.

Pc./Pack 1



SPA2 Kit for unlocking from the outside with cable.

Pc./Pack 1



SPA5

IT4WIFI

phone (*).

Pc./Pack 1

Smart Wi-fi interface

to manage gates and

garage doors by smart-

Oscillating arm sliding on bearings with optimised structure for projecting up-and-over doors.

Pc./Pack 1



SPA6

Large 585 mm long connecting arm.

Pc./Pack 1



SPA7 Kit of two additional fixing brackets.

Pc./Pack 2



SNA16 Quick-connect brackets for ceiling mounting.

Pc./Pack 10



TS Signboard.

Pc./Pack 1



The solar power to automate gates, garage doors or barrier gates.

See page 229.

TECHNICAL SPECIFICATIONS

Code	Description	Pack/Pallet
SPIN20BDKCE	Kit to automate sectional and up-and-over doors, with bidirectional technology. Guide in three 1-metre sections	14
SPIN22BDKCE	Kit to automate sectional and up-and-over doors, with bidirectional technology. Guide in one 3-metre section + one 1-metre section	15
SPIN23BDKCE	Kit to automate sectional and up-and-over doors, with bidirectional technology. 3 m guide	15

N.B. The content of the package may vary: consult the retailer.

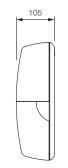
Code	SN6021	
ELECTRICAL DATA		
Power supply (Vac 50/60 Hz)	230	
Absorption (A)	0,8	
Power (W)	270	
PERFORMANCE DATA		
Speed (m/s)	0,20	
Force (N)	650	
Working cycle (cycles/day)	50	
DIMENSIONAL AND GENERAL DATA		
Protection level (IP)	40	
Working temp. (°C Min/Max)	-20 ÷ +55	
Dimensions (mm)	311x327x105 h	
Weight (kg)	3,6	

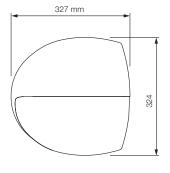
UTILISATION LIMITS

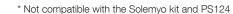
Using the maximum travel

		ojecting d-over oor		ing up- er door	Sectional				
	Н	L	Н	L	Н	L			
SPIN20KCE	2,2 m	4,2 m	2,8 m	4,2 m	2,4 m	4,4 m			
SPIN22KCE	3,2 m	2,9 m	3,5 m	3,4 m	3,4 m	3,1 m			
SPIN23KCE	2,2 m	4,2 m	2,8 m	4,2 m	2,4 m	4,4 m			

DIMENSIONS







OPERA

24V

Spinkit

For sectional doors up to 8.8 m² and up-and-over garage doors up to 9.8 m², belt drive

Two versions in kit:

- pre-assembled, 3x1 m sections guide SPIN10KCE;
- with pre-assembled 3 m guide SPIN11KCE.

Simplified programming via O-View: thanks to compatibility with the Opera system, the automation system can be managed, programmed and controlled even at a distance, with considerable savings in time.

Advanced: built-in radio card also compatible with Nice Flo and Smilo systems: possibility of memorising up to 100 transmitters! Input for photocells and possibility of connecting photo-test with self-learning function during installation.

Safe: obstacle detection system and automatic programming of the working times; motor absorption is monitored during movement, self-diagnosis by means of a flashing light and courtesy LED light.

Adjustable acceleration and deceleration at the start and end of each manoeuvre.

Can be connected with latest generation sensitive edges 8.2 KOhm.



The kit contains:

SN6011

1 Gear motor SN6011 with incorporated control unit and plug-in receiver.



FLO2RE

1 Transmitter 433.92 MHz, 2 channels.

SPIN10KCE

1 Guide in three 1-metre sections.

SPIN11KCE

1 Guide in one 3-metre section.









IT4WIFI

Smart Wi-fi interface to manage gates and garage doors by smartphone.

Pc./Pack 1



SPA2

Kit for unlocking from the outside with cable.

Pc./Pack 1



SPA5

Oscillating arm sliding on bearings with optimised structure for projecting up-and-over doors.

Pc./Pack 1



SPA6

Large 585 mm long connecting arm.

Pc./Pack 1



SPA7

SNA₁

Spare control unit

SPIN11KCE.

for SPIN10KCE and

Kit of two additional fixing brackets.

Pc./Pack 2

SNA₁₆

Pc./Pack 10



Quick-connect brackets for ceiling mounting.

Code	SN6011
ELECTRICAL DATA	
Power supply (Vac 50/60 Hz)	230
Absorption (A)	0,7
Power (W)	200
PERFORMANCE DATA	
Speed (m/s)	0,14
Force (N)	550
Working cycle (cycles/day)	30
DIMENSIONAL AND GENERAL DATA	
Protection level (IP)	40
Working temp. (°C Min/Max)	-20 ÷ +55
Dimensions (mm)	225x330x100 h
Weight (kg)	3,3

Kit for automating sectional and up-and-over doors. Guide in three 1-metre sections

Kit for automating sectional and up-and-over doors. Pre-mounted guide of 3 m

UTILISATION LIMITS

TECHNICAL SPECIFICATIONS

Description

N.B. The content of the package may vary: consult the retailer.

Code

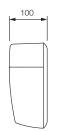
SPIN10KCE

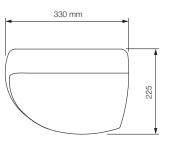
SPIN11KCE

Using the maximum travel

	Non-pro up-ando	d-over		ing up- er door	Sect	ional
	Н	L	Н	L	Н	L
SPIN10KCE	2,2 m	3,5 m	2,8 m	3,5 m	2,4 m	3,7 m
SPIN11KCE	2,2 m	3,5 m	2,8 m	3,5 m	2,4 m	3,7 m

DIMENSIONS





Control systems and accessories

For swing gates

Barrier gate operator systems

Pc./Pack 1

Ten

2.6 m high using 2 motors)

For projecting and non-projecting up-and-over

doors of up to 9 m² and 2.6 m high (up to 16 m² and







24 Vdc electromechanical gear motor.

Three versions, standard and upgraded:

- with built-in control unit, force regulator and absolute encoder (TN2010L);
- · with incorporated control unit and receiver, electromechanical limit switch (TN2030L);
- without control unit (TN2020L).

Reliable and precise: memorisation of the opening and closing limit switch positions; gradual starting and slowdown during closing.

Safe: obstacle detection system and monitoring of the motor absorption during movement, self-diagnosis by means of a flashing light, courtesy LED light.

The latest generation optical and resistive 8.2 KOhm sensitive edges can also be connected.

Functional: possibility to connect a second motor without control unit TN2020L, to automate doors up to 16 m².

Model TN2030L with built-in radio receiver, also compatible with Nice Flo and Smilo systems.

TN2010L model with BlueBUS technology, with provision for the Solemvo and Opera systems. compatible with the Yubii system and bidirectional receiver.

Advanced: the absolute encoder technology guarantees precision without the need of a limit switch, reliability and the long term safeguard of the set values.

User-friendly: thanks to the BlueBUS technology which enables connection by means of just two wires between the control unit and photocells.

Energy saving: the system enters in stand-by when not

Practical: the control unit and PS324 buffer battery (optional) can be connected by means of a simple connector and can be housed directly inside the motor.

Compatible with Nice SMXI and OXI plug-in receivers (optional).

Nice **BiDirectional products** indicate the status of the automations and confirm correct reception of the command.

Discover the complete range of BiDirectional products on page 176.

Yubii is the new Nice ecosystem that connects all the automations in the home.

Discover all the benefits of the Yubii system on page



TN2010L

TN2030L

TN2020L

ELECTRICAL DATA

Absorption (A)

Power (W)

Speed (rpm)

Torque (Nm)

Power supply (Vac 50/60 Hz)

PERFORMANCE DATA

Work cycle (cycles/hour)

Working temp. (°C Min/Max)

Protection level (IP)

Dimensions (mm)

* 7.2 for TN2020L

DIMENSIONS

Weight (kg)

DIMENSIONAL AND GENERAL DATA

Code

Description

control unit

Solemyo systems

Irreversible, 24 Vdc, with incorporated control unit, courtesy LED light,

absolute encoder with BlueBUS technology, compatible for Opera and

TN2010L

240

350

15

10

1.7

TN2010L+TN2020L

1,4

350

500

25

17,2*

160

230

44

-20 ÷ +50

150x158x512 h

Irreversible, 24 Vdc, with incorporated control unit and receiver,

courtesy LED light and electromechanical limit switch Irreversible, 24 Vdc, with courtesy LED light, without incorporated Pack/Pallet

15

15

15

TN2030L+TN2020L

1,4

330

700

10

16,7*

1.4

TN2030L

220

420

20

9.5



CORE Nice Wi-Fi-Radio Gateway. Only for TN2010L.

Pc./Pack 1



IBT4N Interface for connectina the O-View programming unit.

Pc./Pack 1



IT4WIFI Smart Wi-fi interface

to manage gates and garage doors by smartphone (*).

Pc./Pack 1



TNA2

Spare control unit. for TN2010L.



PS324

24 V battery with integrated battery charger. Only for TN2010L.

Pc./Pack 1



TNA9 Additional connection

cable and supports for wall-mounting of PS324 battery.

Pc./Pack 1



OTA2

Motor support bracket (1250 mm long).

Pc./Pack 1



OTA3

Motor support bracket (2000 mm long).

Pc./Pack 1



OTA9

TNA1

TNLKCE.

Spare control unit

for TN2030L and

Motor support bracket (520 mm long).

Pc./Pack 1



TNA5

Pair of standard straight telescopic arms.

Pc./Pack 1



TNA6

Pair of standard curved telescopic arms.

Pc./Pack 1



TNA8 20x20 mm drive shaft (200 mm long).

Pc./Pack 1



TNA4 20x20 mm drive shaft (1500 mm long).

Pc./Pack 1



TNA38 Driving device for transmission shafts.

Pc./Pack 1





Kit for unlock from the outside with a metal cord.

Pc./Pack 1

OTA11



OTA12 Kit for external

unlocking with key ratchet (cannot be used with laterally installed motors).



TS Signboard.

Pc./Pack 1

Pc./Pack 1

COMPATIBILITY TABLE WITH CONTROL SYSTEMS AND ACCESSORIES

112

150 mm

		rece	eiver	•		tı	ans	mitte	er						р	hoto	ocell	s					flashing light				
Code	Built-in*	IX0	OXIBD	OXILR	ERA INTI	ERA ONE	ERA ONE BD	ERA ONE LR	ERA FLOR	NICEWAY	EPS	EPM	EPL	EPSB	EPMB	EPLB	EPMOW	EPMOR	F210	FT210	F210B	FT210B	ELAC	ELDC	WLT		
TN2010L		•	•	•	•	•	•	•	•	•				•	•	•	•				•	•		•	•		
TN2030L	•				•	•			•	•	•	•	•				•	•	•	•				•	•		

^{*} Radio receiver incompatible with Opera system

SOLEMYO KIT

The solar power to automate gates, garage doors or barrier gates. See page 229.

* Not compatible with the Solemyo kit and PS324

Tenkit

For projecting and non-projecting up-and-over doors of up to 9 m² and 2.6 m high

Irreversible electromechanical 24 Vdc gear motor.

Functions: standard input for photocells and possibility of connecting phototest function in self-learning mode during installation.

Simplified programming via O-View: thanks to compatibility with the Opera system, the automation system can be managed, programmed and controlled even at a distance, with considerable savings in time.

Convenient: built-in radio card also compatible with Nice Flo and Smilo systems: possibility of memorising up to 100 transmitters. Push-button programming and automatic position search.

Adjustments: 3 force levels, 2 speeds, 3 pause time levels, 3 step-by-step modes.

Maximum safety: provision for connection of latest generation 8.2 KOhm sensitive edges.

Obstacle detection and automatic programming of work times, monitoring of motor absorption throughout travel, self-diagnostics via the flashing light and courtesy LED light.

Acceleration and deceleration at the start and end of each manoeuvre.



The kit contains:

TNLKCE

1 Gearmotor with built-in control unit and receiver, complete with pair of TNA5 telescopic arms and relative TNA38 driving devices.



FLO2RE

1 Transmitter 433.92 MHz, 2 channels.

TS

1 Signboard.





IBT4N Interface for connecting the O-View programming unit.

Pc./Pack 1



IT4WIFI Smart Wi-fi interface to manage gates and garage doors by

smartphone. Pc./Pack 1



TNA1 Spare control unit for TN2030L and TNLKCE.



OTA2 et (1250 mm long).

Pc./Pack 1



OTA3

Motor support brack- Motor support brack- Motor support bracket (2000 mm long).

Pc./Pack 1



OTA9

et (520 mm long).

Pc./Pack 1



TNA₅ Pair of standard straight telescopic arms.

Pc./Pack 1



TNA6 Pair of standard curved telescopic arms.

Pc./Pack 1



TNA8 20x20 mm drive shaft (200 mm long).

Pc./Pack 1



TNA4 20x20 mm drive shaft (1500 mm long).

Pc./Pack 1



TNA38 Driving device for transmission shafts.

Pc./Pack 1



OTA11

Kit for unlock from the outside with a metal cord.

Pc./Pack 1

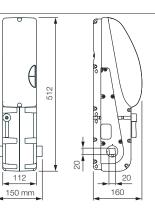
TECHNICAL SPECIFICATIONS

Code	Description	Pack/Pallet	
TNLKCE	Irreversible, 24 Vdc, with incorporated control unit and receiver, courtesy LED light and electromechanical limit switch	15	

N.B. The content of the package may vary: consult the retailer.

Code	TNLKCE
ELECTRICAL DATA	
Power supply (Vac 50/60 Hz)	230
Absorption (A)	0,9
Power (W)	200
PERFORMANCE DATA	
Speed (rpm)	1,7
Torque (Nm)	280
Work cycle (cycles/hour)	20
DIMENSIONAL AND GENERAL DATA	
Protection level (IP)	44
Working temp. (°C Min/Max)	-20 ÷ +55
Dimensions (mm)	150x158x512 h
Weight (kg)	15,5

DIMENSIONS





OTA12

Kit for external unlocking with key ratchet (cannot be used with laterally installed motors).

Pc./Pack 1



Signboard.

Pc./Pack 1

Control systems and accessories

For sliding gates

Barrier gate operator systems

Soon

For sectional doors* up to 20 m²

Protective flap complete with courtesy LED light. Users can connect and programme the control unit,

modify its functions without having to

disassemble the casing

24 Vdc electromechanical gear motor with absolute encoder.

Versatile: ideal in residential contexts with even large garage doors, in multi-user contexts including with intensive use and in industrial contexts with small sectional doors. For example 3x3 m loading points.

All in one: built-in control unit. No track, or rack.

Easy to install: can be fitted directly onto the shaft of a sectional door; compact, particularly in width, in order to make assembly easy in any position.

User-friendly thanks to the BlueBUS system: twowire connection between the control unit and the pairs of photocells.

Release system with 4 m long cord

Practical: the control unit and PS124 buffer battery (optional) can be connected by means of a simple connector and can be housed directly inside the motor.

Energy saving: the system enters in stand-by when not

Reliable and precise: memorization of limit switch positions on opening and closing; gradual starting and slowdown during closing; the abosolute encoder technology guarantees precision without the need of a limit switch, reliability and long term safeguard of the set

Safe: obstacle detection system and monitoring of the motor absorption during movement, self-diagnosis by means of a flashing light, courtesy LED light.

The latest generation optical and resistive 8.2 KOhm sensitive edges can also be connected.

Easy maintenance: removable terminals and receiver. Easy to certify: passes impact tests without further accessories.

* for balanced sectional doors equipped with anti-crash (safety device useful in case of spring breaking).

Nice **BiDirectional products** indicate the status of the automations and confirm correct reception of the command.

Discover the complete range of BiDirectional products on page 176.

Yubii is the new Nice ecosystem that connects all the automations in the home. Discover all the benefits of the Yubii system on page



IBT4N

Interface for connecting the O-View programming unit.

Pc./Pack 1



SOA2

Spare control unit, for SO2000.



PS12424 V battery with integrated battery charger.

Pc./Pack 1



CRA9Adapter for diameter

31.75 (1.1/4"), 35 and 40 mm shafts.

Pc./Pack 1



TS

IT4WIFI

phone (*).

Pc./Pack 1

Smart Wi-fi interface

to manage gates and

garage doors by smart-

Signboard.

Pc./Pack 1



SOLEMYO KIT

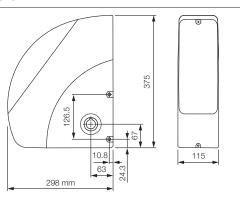
The solar power to automate gates, garage doors or barrier gates.

See page 229.

TECHNICAL SPECIFICATIONS

Code	Description	Pack/Pallet
S02000	Irreversible, 24 Vdc, with absolute encoder for do	ors up to 5 m in height 20
Code		\$02000
ELECTRICAL	DATA	
Power supply ((Vac 50/60 Hz)	230
Absorption (A)		1,6
Power (W)		350
PERFORMAN	CE DATA	
Speed (rpm)		30
Torque (Nm)		50
Work cycle (cy	/cles/hour)	15
DIMENSIONA	L AND GENERAL DATA	
Protection leve	el (IP)	40
Working temp.	. (°C Min/Max)	-20 ÷ +50
Dimensions (m	nm)	115x300x375 h
Weight (kg)		10,5

DIMENSIONS



COMPATIBILITY TABLE WITH CONTROL SYSTEMS AND ACCESSORIES

		rece	eiver			1	trans	mitte	r							photo	cells	5					flashing lig				
Code	Built-in*	IX0	OXIBD	OXILR	ERA INTI	ERA ONE	ERA ONE BD	ERA ONE LR	ERA FLOR	NICEWAY	EPS	EPM	EPL	EPSB	EPMB	EPLB	EPMOW	EPMOR	F210	FT210	F210B	FT210B	ELAC	ELDC	WLT		
S02000		•	•	•	•	•	•	•	•	•				•	•	•	•	•			•	•		•	•		

^{*} Radio receiver incompatible with Opera system

^{*} Not compatible with the Solemyo kit and PS124

Sumo

to 35 m²

BiDi

For sectional doors and two-wings sliding doors up

Yub

SOLEMYO

OPER

PERA

24V

24 Vdc electromechanical gear motor with magnetic encoder, no need to adjust limit switches.

Perfect for intensive use.

Compact and versatile: compact, particularly in width, in order to make assembly easy in any position; quick to install.

Easy to install: can be fitted directly onto the shaft of sectional doors. Perfect for \emptyset 25.4 mm shafts and can be used also with \emptyset 31.75-35-40 mm shafts thanks to the CRA9 adapter.

Many different functions with the separate D-Pro 924 control unit:

- automatic memorization of limit switches on opening and closing;
- gradual departure and slowdown during closing;
- optional battery power supply in the event of power failure:
- pause time programming and speed adjustment;
- "service" warning light for maintenance (can be programmed according to the number of manoeuvre required).

Nice **BiDirectional products** indicate the status of the automations and confirm correct reception of the command.

Discover the complete range of BiDirectional products on page 176.

Yubii is the new Nice ecosystem that connects all the automations in the home.

Discover all the benefits of the Yubii system on page 170



DPRO924 Control unit.

Pc./Pack 1



KIO

Key-operated selector switch for low voltage contacts, with release mechanism for metal cord.

Pc./Pack 1



KA1

6 m cable release kit for KIO.

Pc./Pack 1



CRA1

Shaft with 18-tooth pinion Ø shaft 25.4 mm Ø inside crown 25.4 mm.

Pc./Pack 1



CRA2 Joint for chain.

Pc./Pack 1



CRA5

Tensioner drive with brackets, for single or double wing industrial door.

Pc./Pack 1



CRA3

1/2" chain, 1 m pack, plus joint for chain.

Pc./Pack 1



CRA4

1/2" chain, 5 m pack, ideal for single or double wing industrial doors, plus joint for chain.

Pc./Pack 1



Wall-fixing bracket. Pc./Pack 2



Adapter for diameter 31.75 (1.1/4"), 35 and 40 mm shafts.

Pc./Pack 1



CRA7

CRA6 36-tooth pinion Ø inside 25.4 mm.

Pc./Pack 1



Signboard.

Pc./Pack 1



CRA7

18-tooth pinion Ø inside 25.4 mm.

Pc./Pack 1



SOLEMYO KIT

The solar power to automate gates, garage doors or barrier gates.

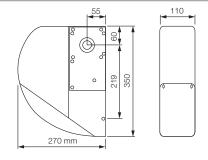
See page 229.

TECHNICAL SPECIFICATIONS

Code	Description	Pack/Pallet
SU2000	Irreversible 24 Vdc, with magnetic encoder, no need to adjust limit switches, from 15 m ² up to 35 m ²	20
SU2000V	Irreversible 24 Vdc, with magnetic encoder, no need to adjust limit switches, increased speed, from $10\ m^2$ fino a $25\ m^2$	20
SU2000VV	Irreversible 24 Vdc, with magnetic encoder, no need to adjust limit switches, high speed, from 10 m ² up to 15 m ²	20
SU2010	Irreversible 24 Vdc, with magnetic encoder, no need to adjust limit switches, IP54, from 15 m ² up to 35 m ²	20

Code	SU2000	SU2000V	SU2000VV	SU2010
ELECTRICAL DATA		,		
Power supply (Vdc)			24	
Absorption (A)			13	
Power (W)			500	
PERFORMANCE DATA				
Speed (rpm)	16	23,5	42	16
Torque (Nm)	120	82	46	120
Work cycle (%)			50	
DIMENSIONAL AND GENERAL DATA	·			
Protection level (IP)		44		54
Working temp. (°C Min/Max)		-20	÷ +50	
Dimensions (mm)		110x2	70x350 h	
Weight (kg)		-	10,5	

DIMENSIONS



COMPATIBILITY TABLE WITH CONTROL SYSTEMS AND ACCESSORIES

		CO	ntrol	unit/	recei	ver			1	rans	mitte	r						ph	otoc	ells					flas	hing l	light	
Code	MC200 / Built-in*	MC800 / OXI / OXIBD / OXILR	DPRO500 / OXI / OXIBD / OXILR	DPR0924 / 0XI / 0XIBD / 0XILR	MC424L / Built-in* / OXI / OXIBD / OXILR	MC824H / OXI / OXIBD / OXILR	MC824HR / OXI / OXIBD / OXILR	ERA INTI	ERA ONE	ERA ONE BD	ERA ONE LR	ERA FLOR	NICEWAY	EPS	ЕРМ	B.L.	EPSB	EPMB	EPLB	EPMOR	F210	FT210	F210B	FT210B	ELAC	ELDC	WLT	
SU2000				•				•	•	•	•	•	•	•	•	•				•	•	•				•		
SU2000V				•				•	•	•	•	•	•	•	•	•				•	•	•				•		1
SU2000VV				•				•	•	•	•	•	•	•	•	•				•	•	•				•		
SU2010				•				•	•	•	•	•	•	•	•	•				•	•	•				•		

^{*} Radio receiver incompatible with Opera system

For sliding gates

Barrier gate operator systems

Control systems and accessories

Compatibility table and alphabetical index

Hyppo 7100

For 2-leaf folding doors







Electromechanical gear motor irreversible

with telescopic arm, also in 24 Vdc version, with magnetic encoder. Single model for right and left leaves.

Double built-in limit switch: in both opening and closing, pre-wired: fewer connections and fast installation (for HY7100 only).

Solid metal mechanics.

Sturdy, galvanised, telescopic arm.

Recommended control units:

- for HY7005 Moonclever MC800;
- for HY7024 Moonclever MC824H.

24 Vdc version with magnetic encoder.

Perfect for intensive use, compatible with the control unit Moonclever MC824H:

- simple programming, by means of a single key;
- automatic memorization of limit switches on opening and closing with self-learning function;
- · automatic fault diagnostics;
- · programming of pause time;
- · pedestrian pass door;
- deceleration on opening and closing;
- obstacle detection with dual technology;
- operation in event of power failure by means of optional rechargeable batteries (PS324);
- provision for connecting latest generation resistive sensitive edges at 8.2 kOhm.

Nice **BiDirectional products** indicate the status of the automations and confirm correct reception of the command.

Discover the complete range of BiDirectional products on page 176.

Yubii is the new Nice ecosystem that connects all the automations in the home.

Discover all the benefits of the Yubii system on page





Nice aluminium release, designed to accommodate external release

CORE Nice Wi-Fi-Radio Gateway.

Pc./Pack 1



IBT4N

Interface for connecting the O-View programming unit.

Pc./Pack 1



Smart Wi-fi interface to manage gates and garage doors by smartphone (*).

Pc./Pack 1

IT4WIFI



HYA11

Unlock from inside with a 6 m cord.

Pc./Pack 1



KIO

Key-operated selector switch for low voltage contacts, with release mechanism for metal cord.

Pc./Pack 1



KA1

6 m cable release kit



for KIO.



Pc./Pack 1



Pc./Pack 1

ACCESSORY FOR 24 V VERSION



PS324

24 V battery with integrated battery charger.

Pc./Pack 1



SOLEMYO KIT

The solar power to automate gates, garage doors or barrier gates.

See page 229.

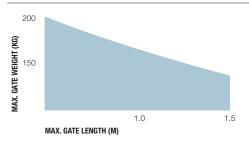
TECHNICAL SPECIFICATIONS

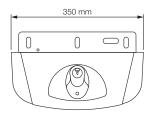
Code	Description	Pack/Pallet	
HY7100	Irreversible, 230 Vac, with sturdy telescopic arm, galvanised and painted, with limit switch on opening and closing	16	
HY7124	Irreversible, 24 Vdc with magnetic encoder, with telescopic arm, galvanised and painted	16	

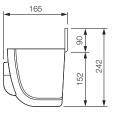
Code	HY7100	HY7124
ELECTRICAL DATA		
Power supply (Vac 50 Hz)*	230	-
Power supply (Vdc)	-	24
Absorption (A)	1,2	5
Power (W)	250	120
PERFORMANCE DATA		
Speed (rpm)	1,7	2
Torque (Nm)	400	250
Work cycle (%)	30	80
DIMENSIONAL AND GENERAL DATA		
Protection level (IP)	2	0
Working temp. (°C Min/Max)	-20 ÷	+50
Dimensions (mm)	350x165	5x242 h
Weight (kg)	1:	3

UTILISATION LIMITS

DIMENSIONS







The above values are valid if the motor is used with standard accessories.

COMPATIBILITY TABLE WITH CONTROL SYSTEMS AND ACCESSORIES

		CO	ntrol	unit/	recei	ver			1	rans	mitte	r						ph	otoce	ells					flas	hing	light
Code	MC200 / Built-in*	MC800 / OXI / OXIBD / OXILR	DPRO500 / OXI / OXIBD / OXILR	DPR0924 / 0XI / 0XIBD / 0XILR	MC424L / Built-in* / OXI / OXIBD / OXILR	MC824H / OXI / OXIBD / OXILR	MC824HR / OXI / OXIBD / OXILR	ERA INTI	ERA ONE	ERA ONE BD	ERA ONE LR	ERA FLOR	NICEWAY	EPS	EPM	EPL	EPSB	EPMB	EPLB	EPMOW	F210	FT210	F210B	FT210B	ELAC	ELDC	WLT
HY7100		•						•	•	•	•	•	•	•	•	•				•	•	•			•		
HY7124						•		•	•	•	•	•	•				•	•	•	•			•			•	•

^{*} Radio receiver incompatible with Opera system

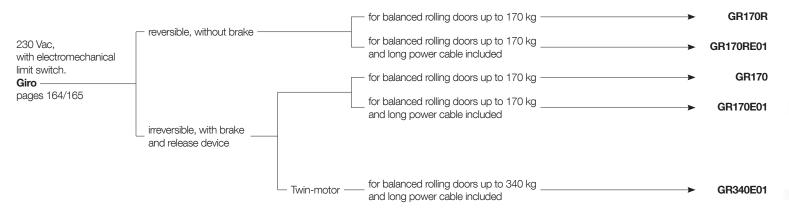
For sliding gates

Barrier gate operator systems

^{*} Not compatible with the Solemyo kit and PS324



Selection guide







230 Vac,
with electromechanical
limit switch.

Rondo _______ irreversible, with brake ______ for balanced rolling doors up to 170 kg _______ RN2040

pages 166/167



OPERA

230V

Giro

For balanced rolling shutters up to 170 kg and 340 kg

Electromechanical gearmotor available both in reversible and irreversible version.

High performance: new irreversible twin-motor version with 800 W power and lifting force up to 340 Nm.

Unbeatably flexible use and less inventory to keep in stock: a single model that is designed to take a 76 mm rolling shutter shaft but can be easily adapted to take a 60 or 48 mm shaft, covering the full range of most commonly used sizes.

The outside diameter of the gear can be adapted from 200 mm to 220 or 240 mm, allowing installation on most rolling shutters.

Technologically innovative: the brake is built into the gearmotor and results in much smoother operation than the traditional solution.

Easy limit switch adjustment: automatic limit switch adjustment is achieved by simply operating the rolling shutter without any load, with the motor released, and then just fine-tuning the system manually.

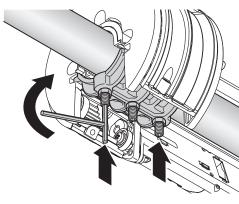
Simple system for releasing both motors at the same time.

Recommended control unit: MC200.

QUICK AND EASY INSTALLATION

During installation, the motor is supported on the shaft thanks to the practical guided coupling.





IBT4N

Interface for connecting the O-View programming unit.

Pc./Pack 1



IT4WIFI

Smart Wi-fi interface to manage gates and garage doors by smartphone.

Pc./Pack 1



GRA02

Adapter for 48 mm shaft.

Pc./Pack 1



GRA03

Adapter for 240 mm gear diameter.

Pc./Pack 1



GRA01

Additional motor for GR170, complete with accessories for simultaneous release.

Pc./Pack 1



KIOMINI

MC200

matic closing.

Pc./Pack 1

Control unit with auto-

Aluminium key switch/ switch lock box with control and release button.

Pc./Pack 1



KIO

Key-operated selector switch for low voltage contacts, with release mechanism for metal cord.

Pc./Pack 1

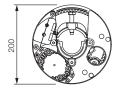
TECHNICAL SPECIFICATIONS

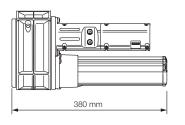
Code	Description	Pack/Pallet
GR170	For balanced rolling doors up to 170 kg, 230 V irreversible, with built-in brake and release device	44
GR170E01	For balanced rolling doors up to 170 kg, 230 V irreversible, with built-in brake and release device, power cable, 5 m long, included in box	44
GR170R	For balanced rolling doors up to 170 kg, reversible 230 V, without brake	44
GR170RE01	For balanced rolling doors up to 170 kg, reversible 230 V, without brake, 5 m long power cable included	44
GR340E01	For balanced rolling doors up to 340 kg, irreversible 230 V, twin-motor with built-in brake and release device, 5 m long power cable included	44

Code	GR170/E01 - GR170R/E01	GR340E01
ELECTRICAL DATA		
Power supply (V/Hz)	230/50)
Absorption (A)	1,9	3,3
Power (W)	430	800
PERFORMANCE DATA		
Speed (rpm)	8	
Torque (Nm)	170	340
Continuous operating time (min)	4	
Max. number of operations per day	10	
DIMENSIONAL AND GENERAL DATA		
Rolling shutter shaft diameter	76 - 60* -	48**
Outside diameter of the gear	200 - 220* -	240**
Protection level (IP)	20	
Working temp. (°C Min/Max)	-20 ÷ +5	50
Dimensions (mm)	200 x 38	30
Weight (kg)	7	10,5

^{*} with adapter included in box

DIMENSIONS





TS

Signboard.

Pc./Pack 1

COMPATIBILITY TABLE WITH CONTROL SYSTEMS AND ACCESSORIES

		CO	ntrol	unit/	recei	ver			•	trans	mitte	r						ph	otoce	ells					flas	hing	light
Code	MC200 / Built-in*	MC800 / OXI / OXIBD / OXILR	DPRO500 / OXI / OXIBD / OXILR	DPR0924 / 0XI / 0XIBD / 0XILR	MC424L / Built-in* / OXI /OXIBD / OXILR	MC824H / OXI / OXIBD / OXILR	MC824HR / OXI / OXIBD / OXILR	ERA INTI	ERA ONE	ERA ONE BD	ERA ONE LR	ERA FLOR	NICEWAY	EPS	EPM	EPL	EPSB	EPMB	EPLB	EPMOR	F210	FT210	F210B	FT210B	ELAC	ELDC	WLT
GR170 / GR170E01	•							•	•			•	•	•	•	•				•	•	•			•		
GR170R / GR170RE01	•							•	•			•	•	•	•	•				•	•	•			•		
GR340E01	•							•	•			•	•	•	•	•				•	•	•			•		

^{*} Radio receiver incompatible with Opera system

^{**} with additional adapter (optional extra)



230V

Rondo

For balanced rolling doors up to 170 kg

Irreversible electromechanical gearmotor.

Smart: the wiring is protected by an elegant box; prewired capacitor.


Fast: easy and intuitive adjustment of the limit switches both during opening and closing.

Complete: supplied with 200 mm pinion and 220 mm adaptor, for 60 mm shafts with 48 mm adaptors.

Easy to install: thanks to the guided connector, you don't need to hold the motor while you secure it using just 3 screws.

Recommended control unit MC200, easy, complete and reliable with:

- compatible with the Opera system;
- remote control with the MyNice Welcome App (thanks to the IT4WIFI interface);
- semi-automatic or automatic operation;
- complete reverse run with photocell;
- step-by-step operation;
- programmable Step-by-step/Open input;
- programmable Stop/Photo input;
- input for resistive edge;
- incorporated radio card, compatible with the Nice Flo, FloR and Smilo systems.





IBT4N

Interface for connecting the O-View programming unit.

Pc./Pack 1



IT4WIFI

Smart Wi-fi interface to manage gates and garage doors by smartphone.

Pc./Pack 1



Control unit with automatic closing.

Pc./Pack 1

MC200



KIO

Key-operated selector switch for low voltage contacts, with release mechanism for metal cord.

Pc./Pack 1



KIOMINI

Aluminium key switch/ switch lock box with control and release button.

Pc./Pack 1



Signboard.

Pc./Pack 1

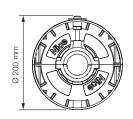
TECHNICAL SPECIFICATIONS

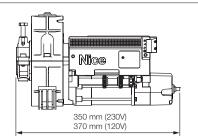
-	Code	Description	Pack/Pallet
	RN2040	For balanced rolling doors up to 170 kg, irreversible, with brake and release device	40

Code	RN2040	
ELECTRICAL DATA		
Power supply (Vac 50 Hz)*	230	
Absorption (A)	2,7	
Power (W)	630	
PERFORMANCE DATA		
Speed (rpm)	10	
Torque (Nm)	170	
Continuous operating time (min)	4	
DIMENSIONAL AND GENERAL DATA		
Protection level (IP)	20	
Working temp. (°C Min/Max)	-20 ÷ +50	
Dimensions (mm)	200x350	
Weight (kg)	8	

^{* 120} Vac version available on request.

DIMENSIONS





COMPATIBILITY TABLE WITH CONTROL SYSTEMS AND ACCESSORIES

		CO	ntrol	unit/	recei	ver			1	rans	mitte	r						ph	otoce	ells					flashing light			
Code	MC200 / Built-in*	MC800 / 0XI / 0XIBD / 0XILR	DPR0500 / 0XI / 0XIBD / 0XILR	DPR0924 / 0XI / 0XIBD / 0XILR	MC424L / Built-in* / OXI /OXIBD / OXILR	MC824H / 0XI / 0XIBD / 0XILR	MC824HR / OXI / OXIBD / OXILR	ERA INTI	ERA ONE	ERA ONE BD	ERA ONE LR	ERA FLOR	NICEWAY	EPS	ЕРМ	EPL	EPSB	EPMB	EPLB	EPMOR	F210	FT210	F210B	FT210B	ELAC	ELDC	WLT	
RN2040	•							•	•			•	•	•	•	•				•	•	•			•			

^{*} Radio receiver incompatible with Opera system





Control systems

Yubii ecosystem

170.

Smartphone control systems

172. Core and

App MyNice Welcome

174. IT4WIFI and App

Radio control systems

176. Era One BD, OXI BD

177. Era One LR, OXI LR

178. Era P View

180. Era Inti

182. Era One

183. Era Flor

184. NiceWay

188. Receivers

Programming interface, control and management

190. Pro-View and App My Nice Pro

Opera system

192. O-View, O-Box, OX4T

TAG system

198. TTX4, TTXB4, TT2N, TT2Z, TT2L, TT2D, TTDMS, TT1N, TT1V, TT1L

Access control management system

206. Nice Pass

Yubii

More automations, more control, fewer worries.

Yubii connects all the automations in your home and lets them communicate with each other and with you via the Mesh network, so you can eliminate every doubt and live each day with greater peace of mind.

Manage your home from your smartphone.

Download the MyNice Welcome app to have everything under control, even when you're not at home.

More certainty with bidirectional remote controls.

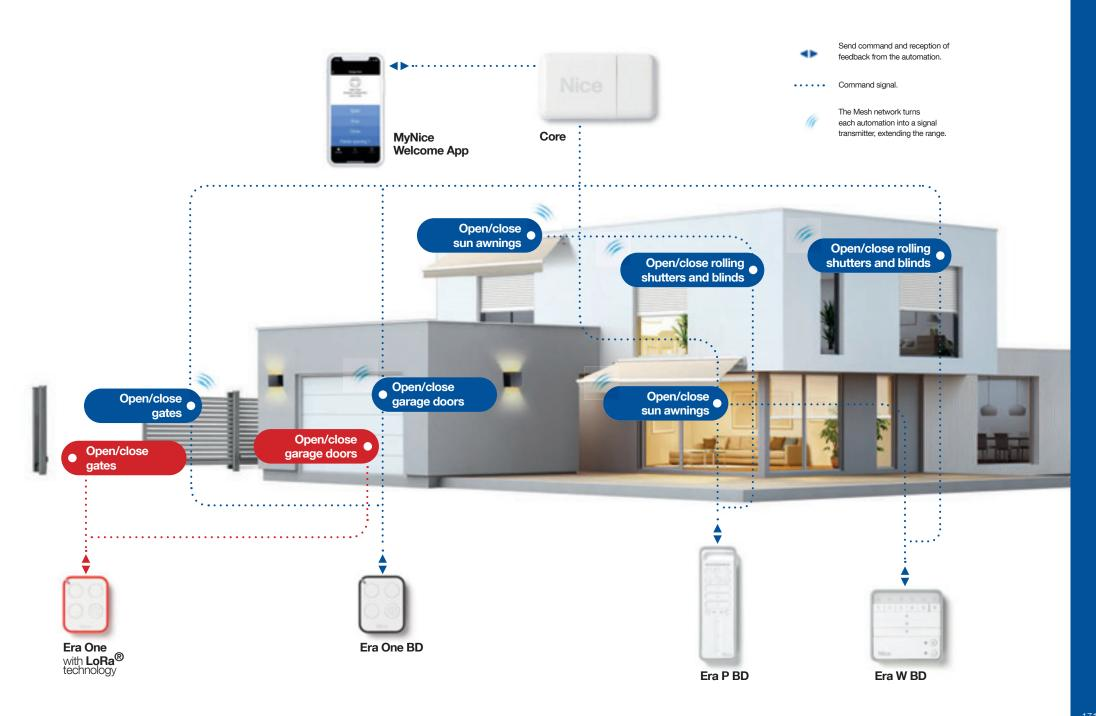
Bidirectional remote controls provide feedback through vibration, sounds and lights to indicate automation status and correct command reception.

Your lifestyle, your scenarios.

Connect your automations through the Core and create customised scenarios you can manage either by smartphone or by setting a key on your bidirectional remote control.

For example, you could create a scenario that raises the rolling shutters, turns on the irrigation and opens the garage door to let the dog out in the garden every morning at 7.00. All this with just one click on your smartphone or the bidirectional remote control.

Do you want to have everything under control, even when you're not at home? You can even get an answer from your present gate or garage with a simple upgrade. Do the test now and discover which bidirectional products you need on





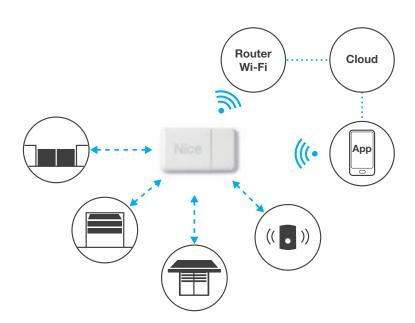


Yubii

Core

Nice Wi-Fi-Radio Gateway





Nice Wi-Fi-Radio Gateway to manage Nice automations via the MyNice Welcome App.

Smart: communicating by Wi-Fi, Core enables Nice automations with built-in or optional radio receiver for doors, gates, barriers, blinds, awnings and rolling shutters to be connected, made to interact and controlled, including remotely. It can also be used to manage remote controls (including unidirectional), sensors for blinds, awnings and rolling shutters with built-in radio and accessories for MyNice alarm systems (except MNTX8. MNKS. and MNPIRTVCC series Photopirs).

Easy to configure: the **MyNice Welcome App** makes configuring the interactions between the automations and programming scenarios easy and intuitive.

Comfort: activations can be scheduled in time bands, for example:

- at 7.00 in the morning, raise the blinds and open the garage door (good morning);
- at 21.00 in the evening, dim the light levels in the room by partially lowering the blinds, turn power to the stereo on to play music (relax);
- at 22.00 at night, turn off the lights (good night).

Safe: The bidirectional radio protocol uses GFSK modulation to improve immunity from interference.

Optional battery power to safeguard functions in the event of blackout. Configurations are automatically saved on the Nice Cloud.

Versatile: Thanks to the Yubii ecosystem, you can make all the devices in the system interact to create events, such as:

- activating a Nice remote control raises the blinds and turns the lights off;
- if a Nice smoke detector detects the beginning of a fire, the system will automatically turn power to the electrical loads off;
- if a Nice flood detector detects that the water has reached the threshold level, it will open the garage door.

In unidirectional rolling code mode, compatible with previous versions of Nice receivers with connector or surface mounted.

Discover the complete range of **BiDirectional products** on page 176.

Discover all the benefits of the **Yubii** system on page 170.

TECHNICAL SPECIFICATIONS

Code	Description	
CORE	Nice Wi-Fi-Radio Gateway	
Code		CORE
Input		5V
Optional batter	ry power	2x AA NiMh rechargeable
Maximum abso	orbed power (W)	1,5
Wi-Fi interface	e with internal antenna	802.11b/g/n – 2,4 GHz (P<10mW)
Safety		OPEN/WEP/WPA-PSK/WPA2-PS
Support		WPS
Dual band radi	io transmission	Dual band bidirectional 433.54 - 433.92 MHz 868,3 - 868,94 MHz (P<10mW)
Radio range in	open space free of disturbance *	500 m (max. Mesh network); 150m (if inside buildings)*
Protection leve	el (IP)	30
Operating tem	peraturelEl IEI(°C Min/Max)	-20 ÷ +50
Dimensions (m	nm)	113x64x33
Weight (g)		100

^{*} Transmitter range and receiver reception capacity may be affected by any devices operating on the same frequency in the area and by the position of the system's radio antenna.











Everything under control: if your smartphone has an internet connection, you can also view the status of each individual automation and control it wherever you are via the Nice Cloud.

All Nice technology at your fingertips!: the MyNice Welcome App lets you configure and control the system locally, even without an internet connection.

With a simple click, you can update the IT4WIFI interface and Nice Core Wi-Fi-radio gateway, download the events log and view automation activations and diagnostics. **Practical:** you can control Nice group automations and create scenarios and rules remotely, combining sensors, remote controls and automations (the smartphone and Core communicate via the Wi-Fi network).

Smart: with the dedicated accessories, you can now:

- associate and save all home devices, such as sensors, remote controls and automations;
- configure the parameters of the bidirectional sensors and verify their status (battery, FW version, etc.);
- add more functions to a key on the remote control, while maintaining the original settings (for example, if pressing a key opens the gate, you can now add other functions, such as the simultaneous or delayed switching of the garage light or activation of an existing scenario);
- create scenarios involving all the saved devices, or activate the functions of an automation with an event (pressing a button, sensor activation, scheduling), for example, close the rolling shutters at your preferred time of day (scheduling) or when the wind sensor sends an event (sensor activation).

Discover the complete range of **BiDirectional products** on page 176.

Discover all the benefits of the **Yubii** system on page 170.



MyNice Welcome

Available free on





Functions

Commands: open, stop, close, plus one other from among those provided by the automation

Geolocation and other actions are possible thanks to compatibility with the IFTTT service

Requisites

A maximum of 20 users can be associated with the IT4WIFI

iOS 10 or Android 5 operating system or later

Wi-Fi access point supporting Apple's Bonjour service



To configure Core with the MyNice Welcome App, see the instructions on the Nice site.

https://www.niceforyou.com/en/support

IT4WIFI

Interface for controlling Nice automations by smartphone



Wi-Fi interface allowing control of Nice gate and garage door automations compatible with the BusT4 (Opera) protocol.

Easy to install:

- 1 Using the cable provided, connect the BusT4 socket on the Wi-Fi interface and the BusT4 or IBT4N* socket on the Nice control unit.
- 2 Choose whether to use IT4WIFI with the MyNice or Apple HomeKit protocol. Then configure the interface using your smartphone.

The IT4WIFI interface can be installed in the control unit or a protected environment. To reach the Wi-Fi range, a BusT4 cable up to 100 m long can be used.

Geolocation: with the GPS on the smartphone activated, the gate or garage door opens or closes when the device is at the set distance.

Voice commands: Open and close the garage door with Siri: the automation can be activated with just a voice command.

Programmed actions: certain actions can be programmed to take place at set times and days. For example: "From Monday to Friday, open the gate and garage door at 19.00".

Integration with the Apple HomeKit.
Nice has Apple HomeKit certification with the
IT4WIFI interface: manage Nice automations with
Apple's Home app and create personalised scenes
with the other HomeKit devices connected.

Compatibility with the IFTTT service: by using the free IFTT (If This Then That) web platform, simple cause-effect rules can be created, associating the services provided by the various applications. For more information, visit the website www.ifttt.com/nice.

TECHNICAL SPECIFICATIONS

Code	Description	
IT4WIFI	Kit containing: 1 Wi-Fi interface, 1 RJ	-11 phone cable, 1 IBT4N adapter
Code		IT4WIFI
Voltage (V)		24
Current (mA)		30
Maximum abs	sorbed power (mW)	700
Wi-Fi interface	e	type 802.11b/g/n - 2.4 GHz
Power		14dBm at connector
Safety		OPEN/WEP/WPA-PSK/WPA2-PSK
Aerial connect	tor	SMA
Protection leve	rel (IP)	30
Operating tem	nperature	minimum -20°C, maximum +50°C
Dimensions (m	mm)	58x63x24 (excluding SMA and aerial)
Weight (g)		60

TABLE OF COMPATIBILITY WITH AUTOMATION SYSTEMS AND NICE CONTROL UNITS

		Hi-Sp	eed s	ysten	ns								For s	wing	gates						For	slidi	ng ga	tes				ite op stems					For ga	arage	door	s				(Contro	l unit	ts
TOONA HS WINGO HS	TITAN HS	HYKE HS	M-FAB HS	L-FAB HS	ROBUS HS	RIIN HS	- -	SPY HS	TOONA	WINGO	OLTRE	WALKY	НОРР	HYKE	нурро	S-FAB	M-FAB	L-FAB	BIG-FAB	NAKED SLIDING	SLIGHT	ROBUS	ROAD	RUN	TUB	S-BAR	M-BAR	L-BAR	WIDE	SPY	SPINBUS	SPINBUSKIT 20/22/23	SPINKIT	TEN	TENKIT	SOON	SUMO	HYPPO	MC824H	MC424L	MC200	DPR0500	
• •	•	•	•	•	•		. .	•	•	•	•	•	•	•	•	•	•	•	•	•	•	•	•	•	•	•	•	•		•	•	•	•	•	•	•		•	•	•	•	•	

^{*} IBT4N is an adaptor for connecting the BusT4 cable to Nice control units without RJ-11 input.

A complete offer

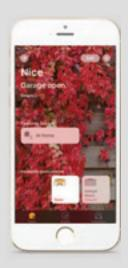
Controlling the garage door by iPhone and Apple Watch using the Apple HomeKit protocol. Creation of scenes with the other HomeKit accessories.



with the iPod touch, iPhone or iPad respectively and that the developer certifies its safety standards.

Home by Apple





Functions

Commands: open, close

Voice commands by Siri

Geolocation

Requisites

A maximum of 16 users can be associated with the IT4WIFI

iOS 10 operating system or later

Wi-Fi access point supporting Apple's Bonjour service

Domestic hub: 4th generation Apple TV with tvOS 10 or later versions



To configure IT4WIFI with the Home app, see the instructions on the Apple site.

https://support.apple.com/en-gb/HT204893

Controlling the garage door by iPhone and Apple Watch using the Apple HomeKit protocol.



MyNice Welcome HK







Functions

Commands: open, stop, close

Voice commands by Siri

Geolocation

Requisites

A maximum of 16 users can be associated with the IT4WIFI

iOS 10 operating system or later

Wi-Fi access point supporting Apple's Bonjour service

Domestic hub: 4th generation Apple TV with tvOS 10 or later versions



To configure IT4WIFI with the MyNice Welcome HK app, see the **instructions** on the Nice site.

https://www.niceforyou.com/en/support

Controlling the gate and garage door by smartphone, for iOS and Android users.









Functions

Commands: open, stop, close, plus one other from among those provided by the automation

Geolocation and other actions are possible thanks to compatibility with the IFTTT service

Requisites

A maximum of 20 users can be associated with the IT4WIFI

iOS 10 or Android 5 operating system or later

Wi-Fi access point supporting Apple's Bonjour service



To configure IT4WIFI with the MyNice Welcome app, see the **instructions** on the Nice site.

https://www.niceforyou.com/en/support

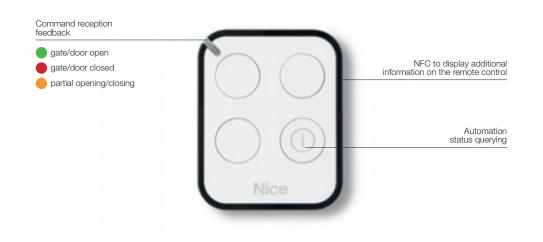




Yubii

Era One BD & OXI BD

Bidirectional transmitters and receivers



4 key transmitter: 3 radio channels and 1 key to request automation status.

433.92 MHz radio frequency with rolling code encoding, identity code management and self-learning with 192 bit encoding, also compatible with receivers with Nice O-Code FloR encoding. Operating in unidirectional mode, the bidirectional Era One remote control is also compatible with previous versions of Nice receivers with connector or surface mounted.

Instantaneous commands: the new bidirectional radio protocol is about 30 times faster than the previous radio protocols. Automation control has never been faster!

Even at a distance from the system, you can enable a new transmitter by using another Era One transmitter already enabled in the receiver, thanks to exchange of the **identity code** between them.

Elegant and convenient: the Era One transmitter can be used as a stylish, high-tech keyring or fixed to the wall or your car's dashboard with the handy support included in the pack.

Era One bidirectional, ideal for use in cities or places where many devices are present. The bidirectional radio protocol uses GFSK modulation to improve immunity from interference.

Receiver with connector, bidirectional, with the functions of the Opera system.

The OXIBD is compatible with all Nice control units with SM connector and so can also make existing Nice automations bidirectional.

Ergonomic design: antenna connectors, programming LED and key in convenient, handy positions.

Maximum flexibility: can memorise up to 750 bidirectional transmitters or 1024 unidirectional transmitters.

OXIBD receivers can be used as signal repeaters to increase the operating distance between the transmitters and other Nice bidirectional receivers.

TRANSMITTER TECHNICAL SPECIFICATIONS

Code	Description				Pc/Pack		
ON3EBD	3 channels, bio	directional, 433.92	MHz			10	
	Carrier frequency	Estimated range	Encoding	Power supply	Battery life	Ingress protection class	Dimensions Weight
ON3EBD	433.92 MHz	500 m (max. Mesh network); 35 m (if inside buildings)*	BD; O-Code 192 bit	3 Vdc; lithium battery type CR2032	2 years (with 10 transmissions per day)	IP40 (use in protected environments)	45x56x11 h mm 18 g

^{*} Transmitter range and receiver reception capacity may be affected by any devices operating on the same frequency in the area and by the position of the system's radio antenna.





- Code exchange between a memorized transmitter and a new one, to be memorized
- 2. The NFC technology and a dedicated web page enable further information to be provided on the transmitter and battery status.

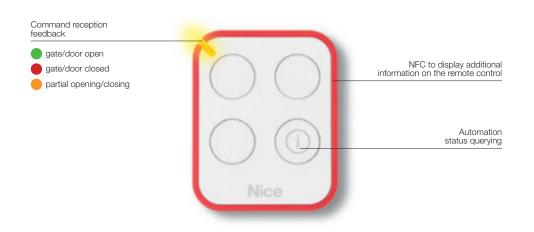


RECEIVER TECHNICAL SPECIFICATIONS

Code	Descripti	on						Pc/	Pack Pack	
OXIBD	Radio red	ceiver with co	nnector, bidire	ectional, 433.				1		
	Reception frequency	Transmission frequency	Input impedance	Sensitivity	Encoding	Number of channels	Power supply	Absorption	Ingress protection class	Dimensions Weight
OXIBD	433.92 MHz	433.92 MHz (BD only)	50 Ohm	-108 dBm	BD, O-Code, FloR, TTS, Flo, Smilo	4 (on "SM" plug-in connector)	5 Vdc	50 mA (max)	IP 30	49.5x18x41.9 h mm 22 g

Era One LR & OXI LR

Bidirectional transmitters and receivers with LoRa® long range technology



4 key transmitter: 3 radio channels and 1 key to request automation status.

433.92 MHz radio frequency with rolling code encoding, identity code management and self-learning.

Long range commands: LoRa® technology sends commands over a distance about 10 times greater than previous radio protocols. Automation control has never been so efficient!

Even at a distance from the system, you can enable a new transmitter by using another Era One LR transmitter already enabled in the receiver, thanks to exchange of the **identity code** between them.

Elegant and convenient: the Era One LR transmitter can be used as a stylish, high-tech keyring or fixed to the wall or your car's dashboard with the handy support included in the pack.

Era One LR bidirectional, ideal for use in cities or places where many devices are present. The bidirectional radio protocol uses LoRa® modulation to improve immunity from interference.

Radio receiver with connector, bidirectional, with LoRa® technology.

The OXILR is compatible with all Nice control units with SM connector and so can also make existing Nice automations long range and bidirectional.

Ergonomic design: antenna connectors, programming LED and key in convenient, handy positions.

Maximum flexibility: they can memorise up to 1,024 bidirectional transmitters with LoRa® technology.

TECHNICAL SPECIFICATIONS

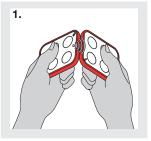
Code	Description	Pc/Pack
ON3ELR	3 channels, 433.92 MHz, bidirectional, with LoRa® technology	10
ONELRKIT	KIT with LoRa® technology Contains: 2 x ON3ELR, 1 x OXILR, 1 x OX2UBP	1

	Carrier frequency	Estimated range	Encoding	Power supply	Battery life	Ingress protection class	Dimensions Weight
ON3ELR	433.92 MHz	1 Km; 100 m (if inside buildings)*	LR	3 Vdc; lithium battery type CR2032	2 years (with 10 transmissions per day)	IP40 (use in protected environments)	45x56x11 h mm 18 g

* Transmitter range and receiver reception capacity may be affected by any devices operating on the same frequency in the area and by the position of the system's radio antenna.



ONELRKIT Kit with LoRa® technology for installation in third party automations, thanks to the OX2UBP hardware interface.



Code exchange between a memorized transmitter and a new one, to be memorized.



The NFC technology and a dedicated web page enable further information to be provided on the transmitter and battery status.



RECEIVER TECHNICAL SPECIFICATIONS

Code	Description							Pc/Pack		
OXILR	Radio receiver with connector, 433.92 MHz, bidirectional, with LoRa® technology							1		
	Reception frequency	Transmission frequency	Input impedance	Sensitivity	Encoding	Number of channels	Power supply	Absorption	Ingress protection class	Dimensions Weight
OXILR	433.92 MHz	433.92 MHz	50 Ohm	-118 dBm	LR	4 (on "SM" plug-in connector)	5 Vdc	50 mA (max)	IP 30	49.5x18x41.9 h mm 22 g

Era P View

Multifunction radio transmitter



Multifunction radio transmitter with intuitive graphic interface, LCD colour screen (2.2") navigation by 5-key joypad.

To manage up to 99 devices singularly or in groups (20 zones, groups or scenarios).

With clock and calendar to configure timed commands.

Advanced programming for professionals! The installer can access the transmitter and receiver programming and modify and create types and sets of commands

Direct access from first start-up by inserting the batteries or subsequently using the keys on the back of the transmitter.

Easy to use for all requirements: can be used in either simple or advanced mode.

Advanced Users: Can modify the transmitter settings and the labels identifying the devices and create, time, modify and control zones, groups and scenarios. They can also limit access to the advanced menu by a numerical password.

Easy Users: Can simply and directly control a small number of devices pre-authorised by the advanced user

They can consult the dashboard and suspend timed events.

Practical and functional: If not used for a few seconds, Era P View switches to stand-by to reduce battery consumption. Thanks to the built-in sensors, the device comes on again automatically when removed from the wall support or moved, or if any key is pressed.

USB socket: to recharge the batteries (if rechargeable).

With practical magnetic support for fixing to the wall.

TECHNICAL SPECIFICATIONS

Code	Description	Pc/Pack
ERA P VIEW	Multifunction radio transmitter with intuitive graphic interface, to manage up to 99 devices singly or in groups	1

Code	ERA P VIEW				
Power supply	2 AAA 1.5V alkaline batteries				
Battery lifetime	about 1 year with 20 operations per day				
Radio coding	Rolling code mancante**				
Frequency 433.92 MHz (±100 kHz)					
Range	Estimated 200 m in open space and 35 m indoors				
USB socket Micro USB					
Operating temperature (°C)	-20; +50				
Ingress protection class	IP 40				
Dimensions (mm)	200x50x15 (without wall support)				
Weight (g)	140				



IMMEDIATE AND INTUITIVE SELECTION OF THE DEVICE TO BE CONTROLLED THANKS TO THE GRAPHIC INTERFACES



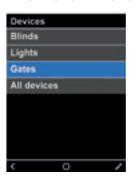






ADVANCED USERS: COMPLETE SELECTION MENU TO PROGRAMME AND MANAGE ALL DEVICES









Era Inti

Transmitters



The colourful line of 1 and 2 channel miniaturised transmitters, available in six colours.

433.92 MHz rolling code, with management of Identity Codes and Certificates, self-learning and built-in proximity receiver; with 72 bit O-Code encoding, also compatible with receivers with Nice FloR encoding.

Advanced: uses data processing and recognition systems that increase its degree of security and deliver a threefold reduction in automation response times.

Safe: if a transmitter is stolen or lost, it can be replaced through the O-Box, maintaining the same functions as before, and the old transmitter can be disabled by increasing the priority level on the new Inti.

Easy memorisation, even at a distance: thanks to Opera receivers.

There are two options for enabling a new Inti transmitter, even at a distance from the system:

- using a transmitter already programmed in the receiver, thanks to the enabling Code exchange between the two;
- using the Nice O-Box connection interface; the receiver's **Certificate** is entered by just placing the new Inti next to the O-Box and following the guided procedure on a PC or PDA.

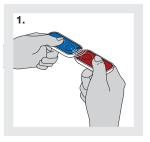
Inti can be used as keyring thanks to the lace included in the pack.

TRANSMITTER TECHNICAL SPECIFICATIONS

Code	Description	Pc/Pack	
INTI1Y	1 channel, 433.92 MHz, yellow	10	
INTI2Y	2 channel, 433.92 MHz, yellow	10	
INTI1R	1 channel, 433.92 MHz, red	10	
INTI2R	2 channel, 433.92 MHz, red	10	
INTI1L	1 channel, 433.92 MHz, lilac	10	
INTI2L	2 channel, 433.92 MHz, lilac	10	
INTI1G	1 channel, 433.92 MHz, green	10	
INTI2G	2 channel, 433.92 MHz, green	10	
INTI1B	1 channel, 433.92 MHz, blue	10	
INTI2B	2 channel, 433.92 MHz, blue	10	
INTI1	1 channel, 433.92 MHz, black	10	
INTI2	2 channel, 433.92 MHz, black	10	
INTIKIT	The kit contains: 3 two-channel Inti units (colours red, green and blue) 1 0X2 receiver.	10	

	Carrier frequency	Estimated range	Encoding	Power supply	Battery life	Ingress protection class	Dimensions Weight
INTI_Y, INTI_R, INTI_L, INTI_G, INTI_B, INTI	433.92 MHz	150 m (outdoors); 30 m (if inside buildings)*	0-Code 72 bit; rolling code	3 Vdc; lithium battery type CR2032	2 years (with 10 transmissions per day)	(use in protected environments)	30x56x9 h mm 14 g

^{*} Transmitter range and receiver reception capacity may be affected by any devices operating on the same frequency in the area.



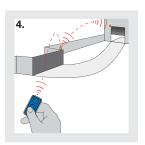
Code exchange between a memorized transmitter and a new one, to be memorized.



Possible memorisation using Nice O-Box and the "Certificate".



The presence of a "transmitter" in the OXIT, OX2T and OX4T receivers allows radio codes to be accessed by means of the O-Box multifunction interface.



OXIT, OX2T and OX4T receivers can be used as signal repeaters.

UNINTIVERSAL!

Inti, the universal control! Ideal for use in apartment blocks or multi-user systems.

Easy and cheap to install: combined with the OX2 universal receiver, the Inti transmitter is able to control and manage any automation, including pre-installed systems.





Era One

Transmitters and receivers





1, 2, 4, 9 channel transmitters and prewired receivers with connector, with and without built-in transmitter.

433.92 MHz rolling code, with management of Identity Codes and Certificates, self-learning and built-in proximity receiver; with 72 bit O-Code encoding, also compatible with receivers with Nice FloR encoding.

Available in versions with multiple input sequential encoding (Era OneC).

Advanced: uses data processing and recognition systems that increase its degree of security and deliver a threefold reduction in automation response times.

Easy memorisation, even at a distance: thanks to Opera receivers.

Safe: if a transmitter is stolen or lost, with the O-Box the user can **replace it**, maintaining the same functions as in the previous one, **disable**the old transmitter by increasing the priority level on the new Era One.

There are two options for enabling a new Inti transmitter, even at a distance from the system:

- using a transmitter already programmed in the receiver, thanks to the enabling Code exchange between the two;
- using the Nice O-Box connection interface; the receiver's **Certificate** is entered by just placing the new Inti next to the O-Box and following the guided procedure on a PC or PDA.

Extremely practical: using the O-Box software, the Era OneC version allows whole packs of 10 devices to be programmed in a single procedure, without even opening them!

Elegant and convenient: the Era One transmitter can be used as a stylish, high-tech keyring or fixed to the wall or your car's dashboard with the handy support included in the pack.

Era OneFM, ideal for use in cities or places where many devices are present.

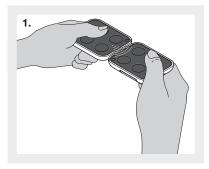
868.46 MHz Rolling Code transmitter line, using frequency modulation (FM), less sensitive to interference than amplitude modulation AM.


TRANSMITTER TECHNICAL SPECIFICATIONS

Code	Description	Pc/Pack
ON1E	1 channel, 433.92 MHz	10
ON2E	2 channels, 433.92 MHz	10
ON4E	4 channels, 433.92 MHz	10
ON9E	9 channels, 433.92 MHz	10
ON1CE	1 channel, 433.92 MHz, with multiple input sequential encoding	10
ON2CE	2 channels, 433.92 MHz, with multiple input sequential encoding	10
ON4CE	4 channels, 433.92 MHz, with multiple input sequential encoding	10
ON1EFM	1 channel, 868.46 MHz	10
ON2EFM	2 channels, 868.46 MHz	10
ON4EFM	4 channels, 868.46 MHz	10
ON9EFM	9 channels, 868.46 MHz	10

		Carrier frequency	Estimated range	Encoding	Power supply	Battery life	Ingress protection class	Dimensions Weight	
	ON_E, ON_CE	433.92 MHz	200 m (outdoor);	O-Code 72 bit;	3 Vdc; type CR2032	2 years (with 10	IP40	45x56x11 h mm	
(ON_EFM	868.46 MHz	35 m (if inside buildings)*	rolling code		lithium battery	transmissions per day)	(use in protected environments)	18 g

^{*} Transmitter range and receiver reception capacity may be affected by any devices operating on the same frequency in the area.







Possible memorisation using Nice O-Box and the "Certificate".

Era Flor

Transmitters and receivers



1, 2, 4 channel transmitters with a new stylish design.

433.92 MHz rolling code system with self-learning function.

Also available in versions with multiple input sequential encoding (Era FlorCE).

Absolute security: rolling code transmission makes the transmitter impossible to clone.

Ideal solution for the management of multi-user apartment block systems thanks to the unique, personal code.

Easy duplication of new transmitter close to the system by using an authorised transmitter or directly using a key on the receiver, while a LED displays the various functions.

Extremely practical: using the O-Box programming unit, the Era Flor-CE version allows whole packs of 100 devices to be programmed in a single procedure, without even opening them.

The O-Box and dedicated software applications for PC and PDA allow:

- quick, user-friendly programming of receivers and transmitters;
- · management and printout of code list;
- creation of individual installation databases (useful in multi-user systems).

Optimal autonomy and low consumption.

Elegant and convenient: the Era FloR transmitter can be used as a stylish, high-tech keyring or fixed to the wall or your car's dashboard with the handy support included in the pack.

Total compatibility: with previous Flor series receivers (universal, universal modular and with Nice or SM connector) and with the One receivers (OXI/OXIT, OX2/OX2T and OX4T).

TRANSMITTER TECHNICAL SPECIFICATIONS

Code	Description	Pc/Pack
FL01RE	1 channel Era FloR transmitter	10
FL02RE	2 channel Era FloR transmitter	10
FL04RE	4 channel Era FloR transmitter	10
FL01RCE	1 channel Era FloR transmitter with multiple input sequential encoding	10
FL02RCE	2 channel Era FloR transmitter with multiple input sequential encoding	10
FL04RCE	4 channel Era FloR transmitter with multiple input sequential encoding	10

Carrier frequency	Estimated range	Encoding	Power supply	Battery life	Ingress protection class	Dimensions Weight
	150/200 with tuned	52 bit digital	3 Vdc;	3 years	IP40	45x56x11 h mm
433.92 MHz	antenna in open	(4.5 million billion	lithium battery type	(with 10 transmissions	(use in protected	
	spaces*	combinations)	CR2032	per day)	environments)	18 g

^{*} Transmitter range and receiver reception capacity may be affected by any devices operating on the same frequency in the area.







FLO1RE FLO2RE FLO4RE

NiceWay

Modular control system to manage the range of Nice automations from any point within the home



The heart of the NiceWay system

The 1, 3, 6 and 9-channel modules for the control of single automations, groups or multi-groups: awnings, roller shutters, rolling doors, gates, industrial and garage doors, barrier gate operators, lighting and irrigation systems.

Modular: The NiceWay system is based on a number of transmitter modules that can be placed in four different holder models to create a flexible range of made-to-measure solutions.

Although the modules, available from 1 to 80 groups or 240 channels, are very small in size, they are extremely easy to operate.

Advanced and compatible: Frequency of 433.92 MHz, 52 Bit Rolling Code with (over 4.5 million of billion combinations); self-learning function.

Compatible with the 433.92 MHz Nice Ergo, Plano, FloR and VeryVR systems (Flo and Smilo with WM240C and WM080G).

Estimated range: 200 m in a free field, 35 m indoors. Extended battery life (3 V lithium battery).

All the NiceWay solutions: The 240 channel module with display, which controls 80 groups and 70 multi-groups, is ideal for the management of sophisticated every

All the awnings, roller shutters and gates, as well as the office, home and hotel irrigation and lighting systems in just 14 g and 16 cm².

Made-to-measure: To protect the electronic parts from dirt and damp, the rubber function buttons are incorporated in the actual body of the control modules. Nice-Way can be used anywhere in the home, in the garage, the living room, the kitchen as well as the bathroom.

Professional: For a more professional and practical use, the system can be programmed by means of the handy Nice palmtops.

Code	NiceWay
Power supply	3 Vdc; type CR2032 lithium battery
Battery life	> 2 years (with 10 events/day)
Frequency	433.92 MHz ± 100 KHz
Radiated power	estimated at approx. 1 mW
Ingress protection class	IP40
Estimated range (m)	200 m in a free field, 35 m indoors
Encoding	52 bit rolling code
Operating temperature (°C Min. Max.)	-20 ÷ +55
Dimensions (mm)	41x41x10
Weight (g)	14

Sophisticated shock-proof materials, immaculate finish, and essential design: wear, comfort and ease are guaranteed by the internationally renowned and prize-winning Nice design.

The choice of discreet or personalised solutions is vast thanks to the wide choice of colours and finishes.



Module	Code	Description	Pc/Pack	
MODU	LI CON COMAND	OO PASSO-PASSO		
	WM001C	Single channel module to control 1 automation system	10	For swing gates
	WM003C	Three channel module to control 3 automation systems	1	For sw
000	WM009C	Three channel module to control 3 automation systems	1	
Memorizir	ng radio controls in Mo	de I: ON - OFF Mode II: ON/OFF - HOLD TO RUN - TIMER1 - TIMER2 (for the Screen pro	ducts MODO II programmation)	For sliding gates
HYBRII	D MODULE TO C	ONTROL STEP-BY-STEP AND OPEN-STOP-CLOSE AUTOMATIO	N SYSTEMS	ding
800	WM003C1G	Module to control 3 Step-by-Step and 1 Open-Stop-Close automation systems	1	For sli
MODU	LES TO CONTRO	L OPEN-STOP-CLOSE AUTOMATION SYSTEMS		
篡	WM001G	Module to control 1 Open-Stop-Close automation system either individually or in multi-group mode	1	te tems
900	WM002G	Module to control 2 Open-Stop-Close automation systems either individually or in multi-group mode	1	Barrier gate operator systems
0000	WM003G	Module to control 3 Open-Stop-Close automation systems either individually or in multi-group mode	1	edo obe
0000	WM006G	Module to control 6 Open-Stop-Close automation systems either individually or in multi-group mode	1	00rs
000	WM004G	Module to control 4 Open-Stop-Close automation systems either individually or in multi-group mode and sun sensor activation command	1	For garage and industrial doors
MULTI	-CHANNEL DISPI	LAY MODULE		andi
000	WM080G	Module to control 80 Open-Stop-Close automation systems either individually or in multi-group mode and sun sensor activation command	1	
000	WM240C	Module to control 240 Step-by-Step automation systems either individually or in multi-group mode	1	systems
				ro di

Opla NiceWay - Opla

Wall plaques

Elegant, discreet and functional: Extremely slim - as is the plate itself - the transmitter inserted into the Opla wall plate permits to inconspicuously and fetchingly add additional control points without having to perform any building operations.

The NiceWay Opla wall plates are available in the square Opla-S version and the rectangular Opla-R version and in many different colours.



Code	Description	Pc/Pack
WSW	Squared wall plate, white	10
WSB	Squared wall plate, black	10
WSA	Squared wall plate, aluminium	10
WSG	Squared wall plate, graphite	10
WST	Squared wall plate, neutral transparent	10
WSS	Squared wall plate, seawater	10
Code	Description	Pc/Pack
WRW	Rectangular wall plate, WHITE	10
WRB	Rectangular wall plate, black	10
WRA	Rectangular wall plate, aluminium	10
WRG	Rectangular wall plate, graphite	10
WRT	Rectangular wall plate, neutral transparent	10
WRS	Rectangular wall plate, seawater	10





WSB, WRB













Ondo

NiceWay - Ondo Portable, wall mounted and table-top supports

Portable, from table to wall: Ondo is the versatile NiceWay line support; the wall support with its simple magnetic fixing system, transforms Ondo from a comfortable portable transmitter to an inconspicuous wall plate.

Ondo, made in a shiny dirt-resistant plastic, has a rubber lower section to improve grip and prevent slipping when used on surfaces.

The transmitter module can be inserted so that Ondo can be used both in width and in length to increase the personalisation possibilities.



Code	Description	Pc/Pack
WAX	Table holder, white plastic and ice blue rubber	10
www	Magnetic wall support for WAX	10

Nice

Go

NiceWay - Go Mini cover

Go Nice! Snugly in the pocket!

Every NiceWay transmitter really becomes portable with the Go support: the maximum performance to manage up to 240 channels from anywhere and with the maximum compactness.

Made of shock-proof rubber, in different and exclusive colours, Go protects the module from the most severe of knocks.

Go can be hung anywhere and can also be used as a key-ring thanks to the tie that is included in the pack.



Code	Description	Pc/Pack
WCF	Mini cover, fern green	10
WCG	Mini cover, graphite	10
WCI	Mini cover, Ice Blue	10
wco	Mini cover, orange	10



WAX











For swing gates

For sliding gates

Barrier gate operator systems

For garage and industrial doors

and accessories

Compatibility table and alphabetical index

Receivers

Era Inti, One, Flor, NiceWay

The complete line of receivers with Opera system functions, suitable for all installation requirements:

- with connector, compatible with latest-generation Nice control units with SM port;
- universal prewired, for use with all types of control unit, for the control of any automation, lighting or irrigation system or other electric circuits.

Maximum flexibility: up to 1024 transmitters can be memorised.

Convenient and practical: the inclusion of a transmitter in the OXIT/OXITFM, OX2T/OX2TFM and OX4T receivers allows radio codes to be accessed by means of the O-Box multifunction interface even when in inaccessible positions.

OXIT/OXITFM, OX2T/OX2TFM and OX4T receivers can be used as signal repeaters to increase the operating distance between transmitters and other One series receivers.

Secure use, thanks to the 3 password-protected levels.

The O-Box and dedicated software applications for PC and PDA allow:

- quick, user-friendly programming of receivers and transmitters;
- · management and printout of code list;
- creation of individual installation databases (useful in multi-user systems).

SM plug-in receiver with Flor system functions, step-by-step and anti-burglar functions.

Management of multi-user system: through the unique, personal code: the recognition receivers can receive and memorise up to 255 codes.

Memorisation: a particular receiver output can be associated to each transmitter key (e.g. key 3 TX= output 1 RX).

433.92 MHz RECEIVERS, WITH OPERA SYSTEM FUNCTIONS

Code	Description	Pc/Pack
A INNESTO		
OXI	4 channels, without built-in transmitter	1
OXIT	4 channels, with built-in transmitter	1
PRECABLAT	O UNIVERSALE	
0X2	2 channels, without built-in transmitter	1
0X2T	2 channels, with built-in transmitter	1
OX4T	4 channels, with built-in transmitter	1







OXI

OX2, OX2T

OX4T

868.46 MHz RECEIVERS, WITH OPERA SYSTEM FUNCTIONS

Code	Description	Pc/Pack
A INNESTO		
OXIFM	4 channels, without built-in transmitter	1
OXITFM	4 channels, with built-in transmitter	1
PRECABLATO	UNIVERSALE	
0X2FM	2 channels, without built-in transmitter	1
0X2TFM	2 channels, with built-in transmitter	1





OXIFM, OXITFM

OX2FM, OX2TFM

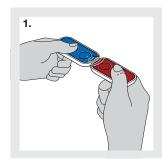
433.92 MHz RECEIVERS, WITH FLOR SYSTEM FUNCTIONS

Code	Description	Pc/Pack
A INNESTO SM	1	
SMXI	Up to 4 channels with 256-codes memory	1
ANTENNE PRO	FESSIONALI ACCORDATE ORIENTABILI	
ABF	Bracket mounted	1

MULTI-FUNCTION INTERFACE

Code	Description	Pc/Pack	
OBOX2	Dual Band Interface, for 433.92/868.46 MHz devices, complete with software, supplied with USB connection cable	1	
OBOX2B	Dual Band Interface, for 433.92/868.46 MHz devices, complete with software, with USB connection cable and built-in Bluetooth module	1	





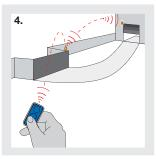
Code exchange between a memorized transmitter and a new one, to be memorized.



Possible memorisation using Nice O-Box and the "Certificate".



The presence of a "transmitter" in the OXIT, OX2T and OX4T receivers allows radio codes to be accessed by means of the O-Box multifunction interface.



OXIT, OX2T and OX4T receivers can be used as signal repeaters.

RECEIVER WITH OPERA SYSTEM - TECHNICAL SPECIFICATIONS

Code	Reception frequency (MHz)	Transmission frequency (MHz)	Input impedance (Ohm)	Sensitivity	Encoding	Number of channels	Relay contact	Power supply	Absorption	Ingress protection class	Dimensions (mm)	Weight (g)
OXI	-	-	50		O-Code, O-Code/A, FloR, FloR/A, Flo, Smilo	4 (15 on BUS T4)	-	5 Vdc	50 mA (max)		49.5x18x41.9 h	22
0XIT		433,92							30 mA (max)	IP 30	50x19x45 h	20
0X2	433,92	-		>0.5 µ V for successful signal		2	max 0.5 A 50	from 12 to 28	80 mA (max) with		58x86x22 h	55
OX2T					O-Code, FloR, Flo	2	V (NA)	V (NA) Vdc/Vac	relays active		30000002211	33
0X4T		433,92	52			4 relays with NO and NC contacts, voltage-free	5 A - 250 V	110 ÷ 240 Vac 50/60 Hz	80 mA	IP 44 (with container intact)	128x112x43 h	260
OXIFM		-]			4 (15 on DUC T4)		5 Vdc	30 mA (max)		50x19x45 h	20
OXITFM	000.40	868,46		>0.8 µ V for signals		4 (15 on BUS T4)	-	5 vuc	30 IIIA (IIIax)	IP 30	5UX 19X45 II	20
0X2FM	868,46	-	1	with successful outcomes	0-Code	0	max 0.5 A 50	from 12 to 28	100 mA (max) with	IP 30	50v00v00 h	55
0X2TFM		868,46	1			2	V (NA)		relays active		58x86x22 h	55

RECEIVER WITH FLOR SYSTEM - TECHNICAL SPECIFICATIONS

Code	Reception frequency (MHz)	Input impedance (Ohm)	Sensitivity	Power supply	Absor. when quiescent	Encoding	Number of channels	Relay contact	Dimensions (mm)
SMXI	433.92 quartz controlled	52	> 0,5 µV for signals with successful outcomes	5 Vdc	-	52 digital bits (4.5 million billion comb.)	4	-	50x18x46 h


ACCESSORIES - TECHNICAL SPECIFICATIONS

Code	Reception frequency (MHz)	Impedance (Ohm)	Bracket	Cablec
ABF	433,92	50	stainless steel	RG 58

Pro-View

Multi-function interface





The new Pro-View interface connects to Nice control units by BUS T4 and enables Nice automation systems to be installed and configured by smartphone via the MyNice Pro App.

Advanced: the interface includes the functions of the traditional O-View and OBox and is also equipped with RFID and NFC readers. Thanks to the Nice bidirectional protocol, the new Nice bidirectional receivers and transmitters can be accessed and programmed.

By connecting the interface to the automation control unit, professionals can configure the device directly from their smartphone via the MyNice Pro App.

Pro-View is conceived to give professionals a new generation tool to make their work easier and facilitate installation. The numerous functions simplify the installer's work.

Advantageous: via the MyNice Pro App and the Nice Cloud, installers can configure the automation simply and intuitively following the guided programming procedure, control the status of its accessories, create and manage a database of their installations with absolute safety, monitor the status of the systems at all times, manage programming remotely and also provide the customer with remote assistance.

Sturdy: the special protective case is designed to stand up to the stress of a hard day's work.

Handy: compact and battery powered (2 hours autonomy), Pro-View is easy to take with you wherever you go. Pro-View is compatible with all Nice receivers with SM/OXI and BM connector.

With Pro-View, you can also:

- via radio, programme One series unidirectional and bidirectional transmitters and Inti;
- via radio, manage all functions of One series unidirectional and bidirectional transmitters and Inti with built-in transmitter;
- read and write transponder Badges in the Moon series:
- program receivers in the series Smilo, Bio, FloR and One and memories of the control devices MOMB, MOTB and MORX.

TECHNICAL SPECIFICATIONS

Code	Description	Pc/Pack
PROVIEW	Multi-function interface	1
Code		PROVIEW

Code	PROVIEW			
Input	5V microUSB connector			
Optional battery power	2x AA NiMh rechargeable			
Maximum absorbed power (W)	1,5			
Wi-Fi interface with internal antenna	802.11b/g/n - 2,4 GHz (P<10mW)			
Safety	OPEN/WEP/WPA-PSK/WPA2-PS			
Interfaces	NFC, RFID (LF), SM, BM, T4			
Dual band radio transmission	Dual band bidirectional 433.54 - 433.92 MHz 868,3 - 868,94 MHz (P<10mW)			
Protection level (IP)	30			
Operating temperatureIEI IEI(°C Min/Max)	-20 ÷ +50			
Dimensions (mm)	113x64x33			
Weight (g)	100			

^{*} Transmitter range and receiver reception capacity may be affected by any devices operating on the same frequency in the area and by the position of the system's radio antenna.

ACCESSORIES

Code	Description	Pc/Pack
CABLA06	Cable for programming receivers universal in the series "SMX" and "OX"	1

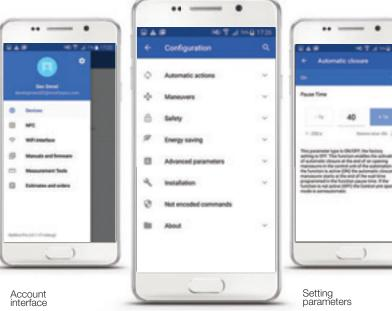
• rapidly access the product documentation or make remote assistance calls, with real time sharing of the screen and camera of the device;

· create, geolocate and manage installation remotely on an intuitive dashboard, include a photograph of the installation:

- · automatically recognise the automation system, update the control unit firmware and download the instruction manual:
- · draw up precise estimates using a guided tool and save them on the Nice Cloud to have them on hand at all times.

My Nice Pro App





Configuration tools





The MyNice Pro App allows Nice in-

multifunction interface.

the automation systems;

also provide remote assistance:

ice Pro App you can:

you want;

stallers to work on automations directly

from their smartphone via the Pro-View

A single tool, a great many functions, with the MyN-

• set up the automation simply and intuitively following

• set and manage all the configuration parameters of

• manage accessories such as transmitters and RFID

· view diagnostics, manage programming remotely and

 save the last backup of the control unit configuration on the Nice Cloud, archive the backup log on your device and call up the saved information whenever

the guided programming procedure;

Nice Cloud

Maximum speed and efficiency in managing the work. Through the Nice Cloud section dedicated to installers, you can:

- view all your installations;
- · view all your interventions;
- include photographs of the installation;
- the administrator profile can create further users able to use all the functions, so you can monitor the work of the whole team at all times.

Opera

Opera Control, advanced management of automation systems also at a distance.

The Opera system enables the installer to manage, program and control automation systems, also remotely, simply and safely, with significant savings in time.

The Opera system comprises transmitters and One series receivers, the O-Box connection interface and the communication software "O-View Software Suite" and "O-Box Software Suite".

All components communicate via BUS T4 or the O-Code Rolling Code system, making transmissions safer and reducing automation response times.

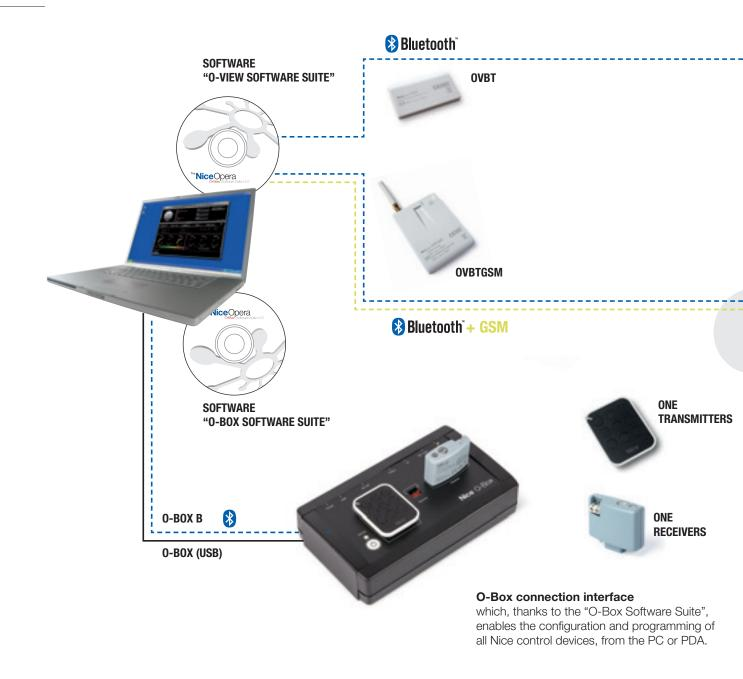
Nice Opera simplifies the installer's work, making for easier programming, and enabling access to all control panel parameters to adapt the system to all requirements.


No specific procedures needed for each product: single programming mode with intuitive menus, with no need to consult instructions.

Constantly efficient assistance for all customers: simplifies system programming by means of the O-View multifunction display which when connected directly to the control panels compatible with the Opera system via BUS T4, enables full access to the system functions, for practical, rapid and advanced programming.

BUS T4 is the communication protocol that enables you to create extensive networks of compatible automation systems, managing them from a single point via O-View.

Device management can be protected by two password levels. By interfacing the system with the PC, you can control a complex automation system, such as those found in densely frequented buildings (hospitals, hotels, companies, etc.).





O-View

Multipurpose control unit







OVBT

OVBTGSM

O-VIEW SOFTWARE SUITE

Unit for control, programming and diagnostics for devices equipped with BUS T4 connection, on site or remotely via GPRS thanks to the connection with your PDA, Smartphone or PC.

Advanced management: O-View connects to the compatible control unit by IBT4N interface and BUS T4 cable (supplied), providing access to all control unit parameters to adapt the system to every need.

By connecting O-View permanently to a control unit or group of control units via BUS T4, a network can be created for local or remote centralised management.

Programmable: thanks to the built-in clock, it is also possible (with integrated backup battery) to program delivery of commands at a set time, for example to automate opening and closing of complex industrial and commercial systems or for the creation of "scenarios".

A practical wall-mounted support supplied.

Simple programming mode: with intuitive menus valid for each product, with no need to consult the specific instructions.

O-View powers up and automatically recognises all devices on the network as soon as it is connected, displaying only the specific parameters of the device on which to intervene.

In the case of several devices on the network the BUS T4 address is identifiable by means of a text label personalised as required, enabling rapid recognition of the associated device.

Safe: two password- protected levels (for the user and the installer).

Practical: O-View is your portable office, and can be connected just when programming or for maintenance, or can be installed permanently on site to exploit all the benefits of local or remote centralised management.

TECHNICAL SPECIFICATIONS

Code	Description	Pc/Pack	
OVIEW	Unit for control, programming and diagnostics of devices equipped with BUS T4 connection	1	
OVBT	Bluetooth module for O-View and "O-View Software Suite" application for PC, PDA or Smart- phone	1	
OVBTGSM	GSM module for O-View and "O-View Software Suite" application for PC, PDA or Smartphone	1	

Graphic interface	LCD display 128x64 dots (46x29 mm); 2.2"				
Operator input device	Joypad with 5 + 2 keys				
Display/key lighting	White light				
Time and date display	With backup battery (min. lifetime 10 years)				
Maximum number of commands per hour	64				
Event log	Storage capacity 400 events				
Connection cable length (m)	2 (cable supplied); 700 (other cable)				
Power supply	Supplied by devices on BUS T4 network				
Absorbed current (mA)	Max. 20 (without accessories)				
Insulation	Class III				
Housing protection rating (IP)	20				
Working temp. (°C Min/Max)	From -20° to +55°				
Dimensions (mm)	107x61x20 h (with wall-mounted support: 125x70x32 h)				
Weight (g)	75 (without cable)				

ACCESSORIES

Code	Description	Pc/Pack
OVA1	Clamp for fitting connectors RJ14	1
OVA2	Connectors RJ14, type 6/4, for flat 4-wire cable	5
OVA3	RJ14 splitters, type 6/4, for cascade connection of devices on BUS T4 network	5
OVA4	Flat 4-wire cable for connection of devices on BUS T4 network, length 100 m	1



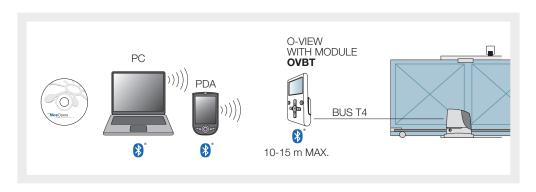




OVA₃



OVA2



OVBT

Bluetooth connection module for O-View interface.

"O-View Software Suite" enables connection via PC or PDA to O-View in the vicinity of the system, to intervene on the control units on the BUS T4 network.

Maximum connection distance 15 m.

O-VIEW SOFTWARE SUITE

This application, supplied with OVBT and OVBTGSM, as well as expanding the functions of O-View enables the creation of a database of installations with personal data of clients and configurations of each system, even on more complex versions.

By connecting to the site www.niceforyou.com users can download the constantly updated firmware and software versions.

The interface of "O-View Software Suite" has been specially designed to enable rapid access to all parameters of the connected devices without the need for physical access, as well as quick diagnostics of malfunctions by consulting the event log, all the most practical and intuitive way possible.

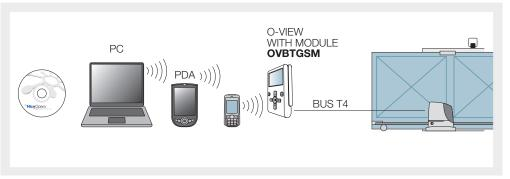
The O-View control function has been expanded: in just one PC screen, all applications connected via BUS T4 can be controlled.

Minimum requirements

O-View Desktop version for PC:

- Processor: type AMD[®]/Intel[®] (500 MHz) Recommended by Nice: type AMD[®]/Intel[®] (1 GHz)
- RAM: 128 MB Recommended by Nice: 256 MB
- Free space on disk: 280 MB Recommended by Nice: 512 MB
- Operating system: Operating system: Windows[®]
 98 SE or later Recommended by Nice: Windows[®]
 2000 or later up to Win 7
- Connection: Bluetooth®
- Graphics resolution: 800 x 600, 256 colours
- Disk drive: CD-Rom (required for installation).

NOTE Software installation includes installation of the Microsoft®.NET Framework Redistributable 2.0 programme.



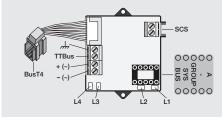
OVBTGSM

In addition to the benefits of the OVBT module, the automation or network of automations can now be **controlled via GSM** by connecting O-View to the system via BUS T4.

A GPRS connection also enables connection via the Internet to O-View to obtain all management functions offered by the software from any location with no need for presence on site.

The user can remotely control the automation via GSM, from any of the enabled numbers, and check status, such as opening a gate by means of a phone call or by sending 4 different controls via SMS text message, with the security offered by entry of a unique password.

INB, the Nice control interface that enables communication between the systems Nice Bus (TTBus and BusT4) and MyHome of BTicino (SCS).





Code	Description			Pc/Pack			
INB	Communication inte	rface between Btici	no Bus (SCS) and Ni	e Bus (TTBus and BusT4) 1			
	Power supply	Consumption	Insulation	Protection level (IP)	Working temp. (°C Min. Max)	Dimensions (mm)	
INB	to BusT4, or 24 Vac/ dc (limits 20 ÷ 35 Vdc, 22 ÷ 35 Vac)	approx. 18 mA	class III	20	-20÷50 °C	41x52x18h	

O-Box

Connection interface



O-Box is the multi-function interface which, thanks to the dedicated software "O-Box Software Suite", enables the configuration and programming directly from the PC or PDA, practically and intuitively, all transmitters, receivers and other Nice control devices.

O-Box interfaces with your PC or PDA palmtop, performing the control, entry, deletion, enabling or disabling of codes, programming of the memory, functions and typical parameters of the receivers, transmitters and other Nice control devices.

Universal: O-Box manages all programming procedures possible by means of BUPC.

It also enables import of databases previously created using the software for BUPC.

The convenience of remote control: O-Box enables a number of tasks to be performed directly from the office, without the need to visit the client's system.

For example the operator can program the functions and parameters of transmitters with the utmost of ease, and send them already configured and operative to the clients.

It is also possible to:

- program transmitters in the One series via radio;
- manage all functions via radio of the receivers in the One series fitted with built-in transmitter;
- read and write transponder Badges in the Moon series;
- receive data via radio from transmitters in the series Smilo, VeryVE, Flo, VeryVR, FloR, One, Niceway or via optical reader for transmitters in the Bio series;
- program receivers in the series Smilo, Bio, FloR and One and memories of the control devices MOMB, MOTB and MORX:
- create and manage an updated database with personal data of clients and configurations of the receivers installed in the respective systems.

The software "O-Box Software Suite" can be installed quickly and easily either on PC (O-Box Desktop version) or on PDA palmtop (O-Box Mobile version).

Minimum requirements

O-Box Desktop version for PC:

- Processor: type AMD[®]/Intel[®] (500 MHz) Recommended by Nice: type AMD[®]/Intel[®] (1 GHz)
- RAM: 128 MB Recommended by Nice: 256 MB
- Free space on disk: 280 MB Recommended by Nice: 512 MB
- Operating system: Operating system: Windows[®]
 98 SE or later Recommended by Nice: Windows[®]
 2000 or later up to Win 7
- Connection: Bluetooth®
- Graphics resolution: 800 x 600, 256 colours
- Disk drive: CD-Rom (required for installation).

TECHNICAL SPECIFICATIONS

Code	Description	Pc/Pack
0B0X2	Multipurpose interface complete with software "O-Box Software Suite" with USB connection cable supplied. Dual Band, for devices at 433.92/868.46 MHz	1
ОВОХ2В	Multipurpose interface complete with software "O-Box Software Suite" with USB connection cable and integrated Bluetooth module. Dual Band, for devices at 433.92/868.46 MHz	1

Code	OBOX2	OBOX2B
Reception frequency (MHz)	433.92	/868.46
Estimated range (m)	1	0
Communication with Windows	USB, RS232	Bluetooth, USB, RS232
Communication with Windows Mobile	-	Bluetooth
Working temp. (°C Min/Max)	-20 ÷ +55	
Dimensions (mm)	195x1	16x48
Weight (g)	412	418

ACCESSORIES

Code	Description	Pc/Pack
ALA1	Battery charger power supply unit	1
CABLA01	Cable for connecting O-Box to the computer via the RS232 port	1
CABLA02	Optical reader for programming transmitters in the series "Bio" and "FloR"	1
CABLA03	Cable for cloning transmitters in the series "Very"	1
CABLA04	Cable for cloning transmitters in the series "Bio" and "FloR"	1
CABLA05	Cable for programming tubular motors for awnings and shutters, equipped with port TTBUS	1
CABLA06	Cable for programming receivers universal in the series "SMX" and "OX"	1
CABLA07	Cable for cloning transmitters in the series "Ergo" and "Plano"	1
CABLA09	Cable for cloning transmitters in the series "ERA-FLOR"	1

NOTE Software installation includes installation of the Microsoft®.NET Framework Redistributable 2.0 programme.

Pc/Pack

OX4T

Universal 4-channel receiver in the One series, with built-in transmitter



For remote control of any automation on gates, garage doors, road barriers, shutters, awnings, venetian blinds, irrigation and lighting systems or other electrical circuits.

Equipped with BUS T4 connector for connection to O-View.

An extended system: OX4T manages 4 outputs controlled by 4 relays, usable as power relays or voltage-free contacts, to extend use of the Opera system also to devices with specific provisions.

Thanks to the internal transmitter, OX4T can be used as a repeater, thereby increasing the operating range between transmitters and other receivers in the One series.

Practical and functional: OX4T can be connected via radio to the interface O-Box and via BUS T4 to the multifunction display O-View, to enable programming, diagnostics, timed functions and management of codes, also remotely by means of the modules OVBT and OVBTGSM.

2 programming modes: "Mode I" and the new "extended Mode II" which enables expansion of the number of controls to up to 14.

Multicode: OX4T is also compatible with the transmitters with encoding system O-code, Smilo, Flo, FloR, FloR and TTS.

OX4T is fitted with a generously sized memory to enable storage of up to 1024 transmitters, with the option for password protection.

TECHNICAL SPECIFICATIONS

Description

Code

oription	1 6/1 46/1
versal 4-channel receiver in the	One series, with built-in transmitter 1
) Hz)	110 ÷ 240
rent (mA)	80
	O-Code / TTS / FloR (Rolling Code); or Smilo (Rolling Code) or Flo
	433,92
m)	More than 0.5 for successful signal
Estimated range (m) 200 m in a free field, 35 r	
	+2
tter memory	1024 (maximum)
	4 relays with NO and NC contacts, voltage-free
	5 A - 250 V
	Programmable from 2 seconds to 540 minutes
	44 (with container intact)
Max)	From -20° to +55°
Dimensions (mm) 128x112x43 h	
	versal 4-channel receiver in the 0 Hz) rent (mA) m) itter memory Max)

ACCESSORIES

Weight (g)

Code	Description	Pc/Pack
OVA1	Clamp for fitting connectors RJ14	1
OVA2	Connectors RJ14, type 6/4, for flat 4-wire cable	10
OVA3	RJ14 splitters, type 6/4, for cascade connection of devices on BUS T4 network	5
OVA4	Flat 4-wire cable for connection of devices on BUS T4 network, length 100 m	1

260



Tag system The ideal solution for refurbishment projects



Nice Tag system, the simpler solution: miniaturised control units and universal concealed transmitters for practical radio management of rolling shutters, awnings, blinds, lighting and electrical loads up to 500 W not reachable directly by cable.

Ideal for renovations and upgrades to existing systems, the units can be installed inside commonly available wall plates and in tight spaces.

No need to replace the existing automation installation or to carry out building work.

SYSTEM ADVANTAGES:



Easy to install and programme

No building work, no wired connections and no need to plan the electronic wiring.

Intuitive programming using the programming button and LED on the miniaturised control units.

Savings in time and costs.



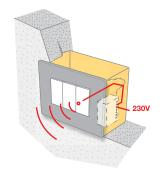
Perfect for every need

Simple individual or centralised automation management.

Possibility to comfortably control the entire system using portable or mains powered wall-mounted transmitters.

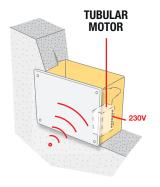
An additional control point can be created by connecting the miniaturised control unit via cable to the existing wall switch.

DISCOVER THE OTHER COMPONENTS IN THE SYSTEM:



Recessed transmitters, **model TTX4** with mains power supply, and **TTXB4**, battery-powered.

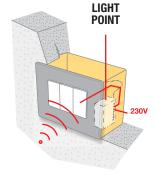
Ideal for controlling automations not reachable directly by wire.



2

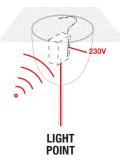
TT2N, radio receiver and control unit to control one 230 Vac motors up to 500 W.

TT2Z, radio receiver and control unit for dry contact controlled motors, tubular motors with 4-wire power cable and lights.



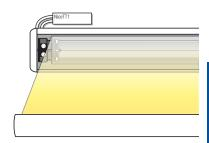
TT2L radio receiver and control unit for lighting systems.

TT2D radio receiver and control unit to control lighting installations from a number of points, with built-in switching module.



1

Built-in TTDMS radio receiver for electrical loads up to 250 W, on/off and dimmer functions.




_

Mindy TT1 miniaturised radio receivers and control units for sun awnings, outdoor Venetian blinds, rolling shutters and lighting and irrigation systems.

IP protection class more than 50.

TTX4/TTXB4

Recessed transmitters to control automations



Recessed transmitters ideal for controlling automations not reachable directly by cable.

433.92 MHz frequency, with 52 bit rolling code (more than 4.5 million billion combinations).


TTX4, with mains power supply and TTXB4, powered by long life battery.

Possibility of connecting up to 4 pushbuttons (optional) for wired control of the automations.

Code	Description	Pc/Pack
TTX4	Recessed transmitter powered by mains electricity, 4 channels	1
TTXB4	Recessed transmitter, battery-powered, 4 channels	1

Code	TTX4	TTXB4	
Power supply	120 or 230 Vac, 50/60 Hz; (limits 100 - 255 V)	3 Vdc; type CR2032 lithium battery	
Carrier frequency	433.92 MHz	433.92 MHz ± 100 KHz	
Estimated range	35 m i	35 m indoors	
Encoding	Digital 52 bit (4.5 millio	Digital 52 bit (4.5 million billion combinations)	
Protection level (IP)	2	20	
Working temp. (°C Min/Max)	-20° ÷	-20° ÷ +55°	
Dimensions (mm)	18x33	18x33x40 h	

Radio receiver and recessed control unit to control one 230 Vac motor



Recessed miniaturised radio receiver and control unit for controlling one 230 Vac motor, up to 500 W.

Protection class IP20.

Quick easy programming: thanks to the dedicated pushbutton.

An **LED indicator** helps the user follow the correct programming procedure, for example indicating when the set thresholds of the climatic sensor are exceeded.

Possibility of memorising up to 30 transmitters

- in Mode I: Up Stop Down Man present down
- in Mode II: Step-by-Step Up stop Down stop Stop Man present down Man present up.

Possibility of connecting a pushbutton for wired control with Step-by-Step - Always up - Always down mode.


Can be connected to Nemo and Volo S-Radio climatic sensors.

Code	Description	Pc/Pack
TT2N	Radio receiver and control unit to control one 230 Vac motor	1

Code	TT2N	
Power supply (Vac/Hz)	120 or 230 Vac, 50/60 Hz; (limits 100 - 255 V)	
Maximum motor power	500 VA per Vn = 230 V, 600 VA per Vn = 120 V	
Protection level (IP)	20	
Manoeuvre duration (sec)	4-240 (default about 150 s)	
Levels Wind sensor (Km/h)	5, 10, 15, 30, 45 Volo S-Radio	
Levels Sun sensor (KLux)	2, 5, 10, 20, 40 + self-Irn. Volo S-Radio	
Programmable functions (Mode I)	Up - Stop - Down - Man present down	
Programmable functions (Mode II)	Step-by-step - Up stop - Down stop - Stop - Man present down - Man present up	
Operating temperature (°C Min/Max)	-20 ÷ +55	
Dimensions (mm)	40x18x32	
Weight (g)	20	
TAG SERIES RADIO RECEIVER	TT2N	
Frequency (MHz)	433,92	
Radio compatibility with	Era, NiceWay	
Range transmitters and climatic sensors	Estimated 150 m in open space, 20 m indoors	

TT2Z

Radio receiver and recessed control unit to control motors and lights



Miniaturised radio receiver and recessed control unit to manage awnings, blinds, rolling shutters and other electrical loads via potential free output.

With Nice transmitters, the TT2Z lets you manage:

- dry contact controlled motors;
- tubular motors with 4-wire power cable and absorption of less than 1A;
- two independent switches, for example, to control two lights.

Possibility of memorising up to 30 Nice transmitters, including three climatic sensors.

If the transmitter has a slider, this can be used to control manoeuvres in "man present" mode.

Personalisation: The desired motor manoeuvre time can be set from a minimum of 10 seconds to a maximum of 4 minutes.

The stop command can be set in three different modes, thanks to the configurable dry contact.

Comfort: Three standard configurations for managing the climatic sensors: for indoor blackout screens, for rolling shutters and for outdoor awnings or blinds.

Sensor management is customisable.

Safety: When active, the Memory Locking function prevents memorising of further transmitters.

Easy quick programming: thanks to the PRG and ESC keys on Era P and Era W series transmitters. The **LED indicator** helps the user follow the correct programming procedure.

Code	Description	Pc/Pack
TT2Z	Radio receiver and control unit for dry conta	ct controlled motors, four-wire motors and lights 1
Code		TT2Z
Power supply (V	/ac/Hz)	90-265 / 50-60
Absorbed powe	r in stand-by (W)	< 0.3
Protection level	(IP)	20
Manoeuvre dura	ation (sec)	10 ÷ 240 s
Operating temp	erature (°C Min/Max)	-20 ÷ +55
Dimensions (mm)		47x18x32
Weight (g)		30
Frequency (MHz	z)	433,92
Radio coding		FLO-R, O-CODE, F-CODE



Miniaturised recessed radio receivers and control units compatible with Nice transmitters in the Era and NiceWay series.

To control loads at 230 Vac mains voltage with power up to 1000W / 500 VA.

Protection class IP 20

Quick easy programming: thanks to the dedicated pushbutton.

An **LED indicator** helps the user follow the correct programming procedure, for example indicating when the set thresholds of the climatic sensor are exceeded.

Possibility of memorising up to 30 transmitters

- in Mode I: On Off
- in Mode II: ON/OFF Hold to run Timer1 Timer2.

Connection to the Volo S-Radio climatic sensor enables lights to be turned on and off by means of the "Sun" sensor.

Timer programmable from a minimum of 0.5" to a maximum of about 9 hours; optimised programming procedure, maintenance of set values even during power failure.

Possibility of connecting a switch for wired control in ON/OFF mode.

TT2L, radio receiver and control unit for lighting systems.

Simplified electrical connection: thanks to the switch connected directly to the power supply.


TT2D, radio receiver and control unit to control lighting installations from a number of points, with built-in switching module.

Code	Description	Pc/Pack
TT2L	Radio receiver and control unit to control 230 Vaclighting systems	1
TT2D	Radio receiver and control unit to control 230 Vaclighting systems with built-in switching module	1

Code	TT2L	TT2D
Power supply (Vac/Hz)	120 or 230 Vac, 50/60 Hz; (limits 100 - 255 V)	
Maximum motor power	1000 W / 500 VA per Vn = 230 V	/, 600 W / 600 VA per Vn = 120 V
Protection level (IP)	2	0
Manoeuvre duration (sec)	1 s - 9 h (default TIMER1=	= 1 min, TIMER2= 10 min)
Levels Sun sensor (KLux)	5, 10, 15, 30, 4	45 Volo S-Radio
Programmable functions (Mode I)	On - Off	
Programmable functions (Mode II)	On - Off - Man present - Timer1 - Timer2	
Operating temperature (°C Min/Max)	-20 ÷ +55	
Dimensions (mm)	40x1	8x32
Weight (g)	20	
Frequency (MHz)	433,92	
Radio compatibility with	Era, NiceWay	
Range transmitters and climatic sensors	Estimated 150 m in open space, 20 m indoors	

TTDMS

Recessed control unit with radio receiver and dimmer



Mains electricity powered lamp dimmer with built-in radio receiver.

For electrical loads up to 250 W.

Possibility of memorising up to 30 transmitters

- in Mode I: Dimmer Up Toggle Dimmer Down
- in Mode II: Personalised programming

An external pushbutton can be connected to turn the lamp on and off and adjust light intensity.

Quick easy programming: thanks to the dedicated pushbutton.

An **LED indicator** helps the user follow the correct programming procedure, for example indicating when the set thresholds of the climatic sensor are exceeded.

204

Code	Description	Pc/Pack
TTDMS	Recessed control unit with built-in radio receiver for electrical loads up to 250 W, on/off and dimmer functions.	1

Code	TTDMS
Power supply (Vac/Hz)	230 Vac, ±10% 50 Hz
Maximum power of controlled load	250 W / 200 VA
Type of light source (with 230 Vac input power ±1S0%, 50 Hz)	Incandescent, halogen; adjustable: LED and neon
Maximum absorption (excluding absorption of controlled load)	< 500 mW in standby
Protection level (IP)	20
Operating temperature (°C Min/Max)	-20 ÷ +55
Dimensions (mm)	47x18x32
Weight (g)	30

TT1N/TT1V/TT1L

Radio receivers and control units with passthrough installation



Mindy TT1 miniaturised radio Mindy TT1 miniaturised radio with passthrough installation.

Protection class IP 55.

Built-in 433.92 MHz radio receiver with more than 4.5 million billion combinations.

Self-learning of Era and NiceWay series transmitters and NiceWay Sensor, Nemo, Nemo Vibe, and Volo S-Radio

Possibility of memorising up to 30 transmitters.

With internal terminal board.

TT1N for awnings and rolling shutters

For motors up to 500 W.

Manages Nemo and Volo S-Radio Manages Nemo and Volo S-Radio commands.

- Mode I: Up Stop Down;
- Mode II: Step-by-step Up only -Down only - Stop.

Manages Nemo and Volo S-Radio Manages Nemo and Volo S-Radio commands.

Operating time can be programmed from a minimum of 4 seconds to a maximum of 4 minutes.

TT1V for Venetian blinds

Pressing and holding the transmitter for less than 2 seconds activates the motor for the duration of the command only, adjusting the slant of the Venetian blind.

Pressing for more than two seconds activates the full opening/ closing manoeuvre.

Maximum flexibility in controlling the motor with 2 transmitter memorisation modes:

- Mode I: Up Stop Down;
- Mode II: Step-by-step Up only -Down only - Stop.

Manages Nemo and Volo S-Radio Manages Nemo and Volo S-Radio commands.

Operating time can be programmed from a minimum of 4 seconds to a maximum of 4 minutes.

TT1L for lighting and irrigation systems

To control loads at 230 Vac voltage with power up to 500 W.

Controls a max, of 2 timers for automatic turn-off.

Maximum control flexibility with 2 transmitter memorisation modes:

- Mode I: On Off with separate
- Mode II: On Off Man Present - Timer.

Timer can be programmed from a minimum of 0.5" to a maximum of about 9 hours.


Code	Description
TT1N	433.92 MHz frequency receiver, rolling code. To control motors up to 500 W
TT1V	433.92 MHz frequency receiver, rolling code. For Venetian blinds. To control motors up to 500 W
TT1L	433.92 MHz frequency receiver, rolling code. To control loads at 230 Vac mains voltage with power up to 500 W

Code	TT1N	TT1V	TT1L	
Power supply (Vac/Hz)				
Maximum motor power	500 W / 400 VA			
Protection level (IP)		55		
Manoeuvre duration (sec)	Prog. 4-250		Timer1 Timer2 from 0.5' to 540'	
Levels Wind sensor (Km/h)	5, 10, 15, 30, 4	15 Volo S-Radio	-	
Levels Sun sensor (KLux)	2, 5, 10, 20, 40 + self-learning Volo S-Radio		=	
Programmable functions (Mode I)	Up - Stop - Down		-	
Programmable functions (Mode II)	Step-by-step - Up only - Down only - Stop		On - Off - Man present Timer1 - Timer2	
Operating temperature (°C Min/Max)		-20 ÷ +55		
Dimensions (mm)		98x26x20		
Weight (g)		45		
TAG SERIES RADIO RECEIVER	TT1N	TT1V	TT1L	
Frequency (MHz)		433,92		
Radio compatibility with		Era, NiceWay		
Range transmitters and climatic sensors	Estimat	ed 200 m in open space, 35	m indoors	



Nice Pass

DIN module for access control



DIN module for access control with BusT4 output, 4 Wiegand ports, 4 dry contact inputs used as input contacts and 4 used as output contacts, ethernet port.

Nice Pass is the access control conceived for buildings with multiple entrances, such as blocks of flats, commercial areas and public spaces.

With Nice Pass, at any moment the administrator user can view who is in the building, the date and time of each entry or exit, confirmed and denied accesses and the status of each associated automation. If necessary, the system administrator can also block one or more users, preventing them from entering the building or area.

The system is supplied with **default settings**, so can be used immediately if a standard configuration is adopted. It can also be programmed if necessary.

Advanced programming The system can be programmed using any web browser (Chrome, Explorer, Firefox, etc.). Products with different technologies can be connected, such as RFID, 433/868 MHz radio, potential free contact inputs and BusT4. The BusT4 output allows numerous Nice automations to be managed, while the Wiegand ports enable third-party devices to be connected. Up to 2000 radio channels can be memorised.

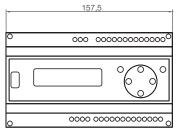
Advanced management Accessing the web area enables definition of areas, buildings and apartments, establishment of user access constraints and authorisations and definition of the access points and devices to be used. It also provides useful information, such as active and non-active users and those present on-site, number of accesses, accesses allowed/not allowed, details of the users who have had access to the controlled area, access date and time and access point used.

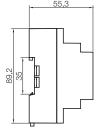
TECHNICAL SPECIFICATIONS

Code	Description	Pc/Pack
ACNPS01	DIN module for NicePass access control	1

Code	ACNPS01
ELECTRICAL DATA	
Power supply (Vdc)	24
Absorption (A)	200 mA MAX
RADIO RECEIVER	
Frequency (MHz)	433.92
Encoding	ROLLING CODE 52 BIT FLOR
Local receiver range	3 m MAX
Signal cable length (input, output, Wiegand)	300 m MAX
Users	5000 MAX
Log	100,000 MAX
OUTPUTS	
Outputs	250 Vac 10A MAX
Inputs	DRY CONTACT
Ethernet port	10/100 Mbps
CHARACTERISTICS	
Protection level (IP)	20
Operating temperature (°C Min/Max)	0 °C ÷ +40°C
Dimensions (mm)	157,5x89,2x55,3
Weight (g)	400

DIMENSIONS





COMMON ACCESSORIES



ETWI

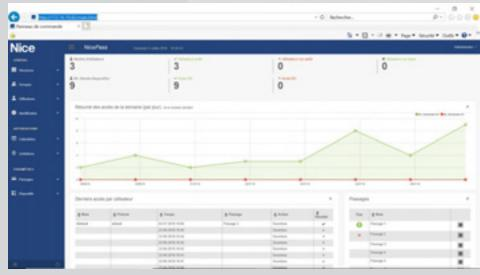
Interface with Wiegand 26303437 protocol for use with a radio control device with Nice Pass.

Pc./Pack 1

Simple management via web

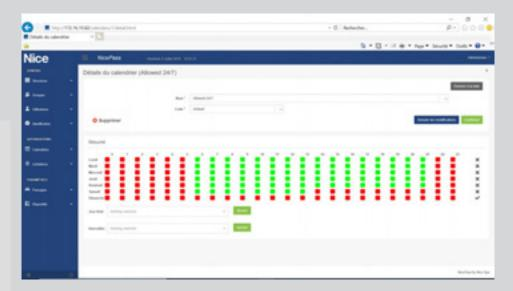
The complete and intuitive Nice Pass user interface integrates a web platform the administrator can access easily from a PC or other mobile device, both locally and remotely. The platform displays detailed information on accesses, users and associated automations. The administrator can also modify system settings at any moment.





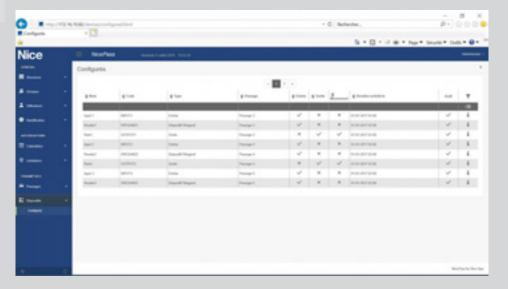
1. The main dashboard displayed on the home page provides the administrator with statistics on the number of users and number of accesses taking place in a given period of time.

The system also provides information on users and respective access times.



2. Calendar management enables access to be restricted at individual user or user group level according to a predefined calendar.

For example, the administrator can prevent the access of a group of users during weekends and holidays, or create ad hoc calendars.

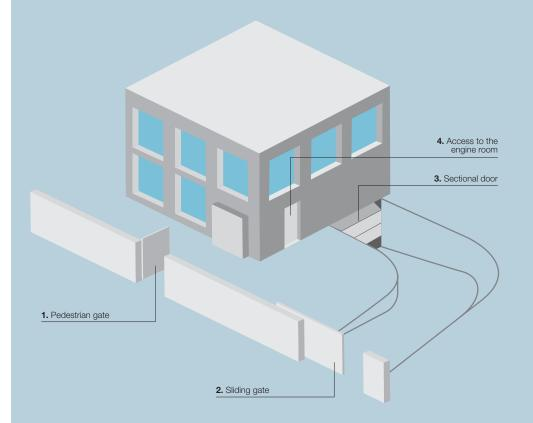


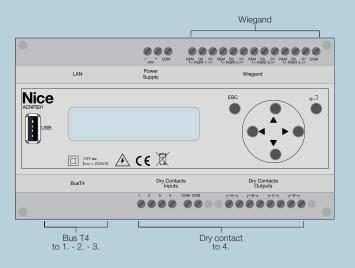
3. The administrator can configure the system architecture completely, by simply selecting inputs and outputs, combining devices and creating areas.

Nice Pass, residential example

Access and remote control management in blocks of flats, a typical situation with a number of automations and a considerable number of people with access to communal and private areas according to their profile.

Efficient management NicePass enables administrators of a block of flats or concierges to manage accesses easily and directly: They can easily grant or revoke access for one or more users and the associated control devices, or group them as residents, maintenance staff and guests according to their profile. Area or time restrictions can be created for each of the different group levels.





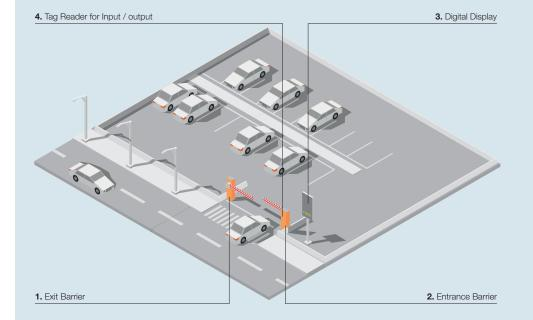
EXAMPLE OF USER MANAGEMENT

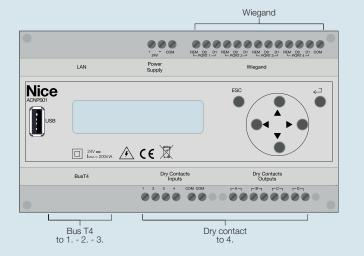
GROUP	USER	1. PEDESTRIAN Gate	2. SLIDING GATE	3. GARAGE DOOR	4. PLANT ROOM	
BAAINTENANOE	Gardeners	Weekdays 0	9:00 - 13:00	-		
MAINTENANCE OPERATIVES	Plumber	07:00 - 23:00	-		07:00 - 23:00	
OI LIIATIVES	Electrician	07:00 - 23:00	-		07:00 - 23:00	
	Flat 1	24/7				
RESIDENTS	Flat 2					
KESIDENIS	Flat 3					
	Flat 4		24	1/7		

Nice Pass, car park example

Management of the automations delimiting a car park and the devices controlling access to a private or company car park.

NicePass enables the administrator user to restrict access to a car park to enabled users only, according to the access criteria defined at user or group level. The date and time of each entrance or exit is recorded.





EXAMPLE OF USER MANAGEMENT

GROUP	USER	ACCESS TO CAR PARK		
	Morning shift	05:00 - 15:00		
EMPLOYEES	Afternoon shift	13:00 - 23:00		
	Night shift	21:00 - 07:00		
Security personnel	Surveillance	24/7		





Accessories

System of photocells, key-operated and digital selector switches, transponder readers and controlling entries

212. The range

214. Era Photocell S

216. Era Photocell M

218. Era Photocell L

220. Era Keypad

221. Era Keypad wireless

222. Era Key switch

223. Era Transponder reader

224. Era Post

Flashing lights

226. Era Light

227. Wallyght

Wireless accessory system

228. Nice Solemyo Air Net System

Photocells and safety devices

232. Nice&Safe

234. FT210

235. F210

Key-operated selector

236. Kio

236. Kiomini

Heating device

237.

Integrated software management

238. TTPCI

Nice Era photocells, selectors & proximity reader

The Nice generation of optical devices for automation safety, available with Nice BlueBUS technology for a simplified installation

Three different sizes of photocells synchronized to meet any need and complete the safety and comfort of every automation system, also in the tightest spaces, perfect for use with renovations to cover annoying existing set-ups.

> SLIM

With only 30 mm width, also in burglar-proof version, ideal for tight spaces.



> MEDIUM

In anti-intrusion, reflective, wireless and positionable versions, ideal for the most common systems.







> LARGE

Positionable, also in versions for recessed mounting with 9 mm projection, ideal for concealed installations.







> ERA KEYPAD

Extremely strong metal body, 27 millimetres depth and only 13 mm from the wall for the recessed mounting version.



DIGITAL SELECTOR WIRELESS (EDSWG)

Digital selector in burglar-resistant version 13 keys.



DIGITAL SELECTORS (EDS)

Digital selector in burglar-resistant version for outdoor and recessed installation.

> ERA KEY

Wafer thin, only 13 millimetres depth from the wall in the recessed versions.



KEY SELECTORS WITH EUROPEAN CYLINDER (EKSU)

Key selectors in version for outdoor or recessed mounting.



KEY SELECTORS WITH STANDARD CYL-INDER (EKS)

Key selectors in version for outdoor or recessed mounting.

> ERA TRANSPONDER READER

Transponder proximity reader for cards and badges with customized programming.



PROXIMITY READ-ERS (ETP)

Proximity readers for card and badge reading.



Transponder BADGE

Convenient transponder badge with a practical through hole to add the key chain on.

Era Photocell S

Fixed, synchronized photocells Slim, also with Nice BlueBUS technology

Safe: D type device according to specification EN12453 which allows to pick-up obstacles on the optical axis between transmitter (TX) and receiver (RX).

Using the fototest function it is possible to achieve class 2 safety fault according to specification EN 954-1.

Antiglare circuit which eliminates possible sunlight interference.

Practical: 8° angle of reception.

Resistant and vandal-proof: ABS body resistant to weather conditions, available also in burglar-resistant version with metal shell.

Nice BlueBUS technology: available with the Blue-BUS system, which allows an easy connection to the control unit of all devices with only two wires, by simply connecting them in parallel and selecting the jumpers for addressing according to the needed function. The system acquires automatically the devices connected to the BlueBus network.

Automatic synchronization between multiple photocell pairs in order to avoid other possible interferences between the devices.

IB interface: allows the connection of proximity readers with Nice BlueBUS technology to control units having terminals for traditional contacts.



Code	Description	Pc/Pack
EPS	Pair of outdoor photocells Slim	1
EPSA	Pair of outdoor photocells Slim, burglar-resistant metal body	1

PHOTOCELLS WITH NICE BLUEBUS TECHNOLOGY

Code	Description	Pc/Pack	
EPSB	Pair of outdoor photocells Slim, for connections via Nice BlueBUS network	1	
EPSAB	Pair of outdoor photocells Slim, for connections via Nice BlueBUS network, burglar-resistant metal body	1	
IB	Interface for photocell BlueBus connection to non prepared stations	1	

TECHNICAL SPECIFICATIONS

	Estimated range (m)	Power supply	Absorption (mA)	Protection level (IP)	Operating temperature (°C Min/Max)	Relay range	Dimensions (mm)	Weight (g)	
EPS	15	24 Vac/Vdc limits: 18-35	25 RX. 30 TX	4.4	20	max 500 mA and	30x27x106 h	120	
EPSA	15	Vdc, 15-28 Vac	20 na, 30 IA	44	-20 ÷ +50	-20 ÷ +50	48 V	31x28x108 h	440

TECHNICAL SPECIFICATIONS WITH NICE BLUEBUS TECHNOLOGY

	Estimated range (m)	Electric power supply output	(IP)	(°C Min/Max)	Dimensions (mm)	Weight (g)
EPSB	up to 15 for offset maximum TX-RX ± 5 (the	the devices can be connected only to "BlueBUS" networks from which it receives			30x27x106 h	120
EPSAB	device can signal an obstacle also in adverse weather conditions)	the power supply and transmits the output signals	44	-20 ÷ +50	31x28x108 h	440

	Power supply	Absorption with power pack 24 Vdc	Absorption with power pack 24 Vac	Output BlueBUS	Protection level (IP)	Operating temperature (°C Min/Max)	Dimensions (mm)	Weight (g)
IB	16 ÷ 35 Vdc 18 ÷ 28 Vac	50 mA (add approx. 50 mA for each photocell pair)	44 mA (add approx. 40 mA for each photocell pair)	with a load of max 9 BlueBUS units	30	-20 ÷ +50	86x58x22 h	72



ΙB



Barrier gate operator systems

For garage and industrial doors

Era Photocell M

Synchronized photocells Medium, fixed or positionable, also with Nice BlueBUS technology

Available in anti-intrusion, reflective and wireless versions.

Safe: D type device according to specification EN12453 which allows to pick-up obstacles on the optical axis between transmitter (TX) and receiver (RX).

Using the fototest function it is possible to achieve class 2 safety fault according to specification EN 954-1.

Antiglare circuit which eliminates possible sunlight interference.

Fast easy installation: the wireless technology (EPMOW) eliminates the need to wire the photocells to the control unit and provide routing and cable ducts. The devices interface with the control unit through an ultra-compact dedicated module (IBW) which can be housed directly in the motor or the control unit if separate. Up to 7 devices with Nice BlueBUS technology can be connected to the same IBW interface.

Thanks to the reflective technology (EPMOR), just the main photocell needs to be wired and not the reflective mirror, saving time.

Built in LED light in the EPMOR version: the optional ELMM LED light module can be installed in the EPMOR photocell to light the transit area, act as a flashing light or provide diagnostic information.

Universal system: EPMOR has a relay output for connection to any new or existing automation system.

Simplified maintenance: EPMOW photocells have a diagnostic LED which indicates possible anomalies and battery status, facilitating installation and maintenance.

Practical: 10° angle of reception. The positionable versions allow for the compensation of centering gaps up to 30°.

Resistant and vandal-proof: ABS body resistant to weather conditions, available also in burglar-resistant version with metal shell.

Nice BlueBUS technology: available with the BlueBUS system, which allows an easy connection to the control unit of all devices with only two wires, by simply connecting them in parallel and selecting the jumpers for addressing according to the needed function. The system acquires automatically the devices connected to the BlueBus network.

Automatic synchronization between multiple photocell pairs in order to avoid other possible interferences between the devices.













Code	Description	Pc/Pack
EPM	Pair of outdoor photocells	1
EPM0	Pair of outdoor photocells, 30° positionable	1

PHOTOCELLS WITH NICE BLUEBUS TECHNOLOGY

Code	Description	Pc/Pack	
EPMB	Pair of outdoor photocells, for connections via Nice BlueBUS network	1	
ЕРМОВ	Pair of outdoor photocells, 30° positionable, for connections via Nice BlueBUS	1	

WIRELESS PHOTOCELLS WITH BLUEBUS TECHNOLOGY

Code	Description	Pc/Pack
EPMOW	Pair of self-synchronised surface-mounted wireless photocells	1

PHOTOCELLS WITH REFLECTIVE TECHNOLOGY

Code	Description	Pc/Pack
EPMOR	Surface-mounted reflective photocell + reflective mirror	1

PHOTOCELLS - BURGLAR-RESISTANT METAL BODY

Code	Description	Pc/Pack
EPMA	Pair of outdoor photocells, burglar-resistant metal body	1

PHOTOCELLS - BURGLAR-RESISTANT METAL BODY WITH NICE BLUEBUS TECHNOLOGY

Code	Description	Pc/Pack
ЕРМАВ	Pair of outdoor photocells, for connections via Nice BlueBUS network, burglar-resistant metal body	1

PHOTOCELLS - POSITIONABLE BURGLAR-RESISTANT METAL BODY

Code	Description	Pc/Pack
EPMA0	Pair of outdoor photocells, 30° positionable	1

PHOTOCELLS - BURGLAR-RESISTANT POSITIONABLE METAL BODY WITH NICE BLUEBUS TECHNOLOGY

Code	Description	Pc/Pack
EPMAOB	Pair of outdoor photocells, 30° positionable, for connections via Nice BlueBUS network	1

TECHNICAL SPECIFICATIONS

	Estimated range (m)	Power supply	Absorption (mA)	Photocell adjustability	Protection level (IP)	Operating temperature (°C Min/Max)	Relay range	Dimensions (mm)	Weight (g)						
EPM		without jumper 24 Vac/		-				50x29x80 h	140						
ЕРМО	15 (30 with jumper +	ut) with 12 Vac/Vdc jumper 25 RA, 30 TA - 44 20 - 150			50x38x80 h	160									
EPMA	"10" cut)		-20 ÷ +50	max 500 mA and 48 V	50x31x80 h	480									
EPMA0		limits: 10-18 Vdc, 9-15 Vac		30° approx. on the all axes		 -							40 V	50x38x80 h	530
EPMOR	8 (maximum range in optimum conditions 15)	12-24 V	50	approx. 10° on all axes				50x40x105 h	83						

TECHNICAL SPECIFICATIONS WITH NICE BLUEBUS TECHNOLOGY

	Estimated range (m)	Electric power supply output	Photocell adjustability	Protection level (IP)	Operating temperature (°C Min/Max)	Dimensions (mm)	Weight (g)
EPMB		the devices can be connected	-			50x29x80 h	140
ЕРМОВ	up to 15 for offset maximum TX- RX ± 5 (the device can signal an		30° approx. on the all axes			50x38x80 h	160
EPMAB	oostacie also in adverse weather	supply and transmits the output	-	44	-20 ÷ +55	50x31x80 h	480
ЕРМАОВ	conditions)	signals	30° approx. on the all axes			50x38x80 h	530
EPMOW	20 (maximum range in optimum conditions 40)	3 V DC, with CR123 lithium battery	approx. 10° on the vertical axis			50x40x105 h	200

	Power supply pack 24		Output BlueBUS	(IP)	temperature (°C Min/Max)	Dimensions (mm)	Weight (g)	
IB	16 ÷ 35 Vdc 50 mA (add app 18 ÷ 28 Vac for each phot		with a load of max 9 BlueBUS units	30	-20 ÷ +50	86x58x22 h	72	
	Power supply	Output BlueBUS	Protection level (IP)	Operating to		imensions (mm)	Weight (g)	
IBW	by connection to the "BlueBUS" terminal of the automation control unit	one with a max. load of 20 BlueBUS units	30	-20 ÷	+70	18 x 33 x 40 h	25	
	Power supply	Absorbed power (W)	Protection level (IP)	Operating to		imensions (mm)	Weight (g)	
EL BABA	10.041/	4	45	- 00		40 · · 00 · · 05 b	00	

ACCESSORIES

Code	Description	Pc/Pack
IB	Interface for photocell BlueBus connection to non prepared stations	1
IBW	Interface through EPMOW and control units with Nice BlueBUS technology	1
ELMM	LED light module for EPMOR	1
P0E	Wall support for Era photocells	1







ELMM

POE



Era Photocell L

Synchronized photocells Large, fixed or positionable, also with Nice BlueBUS technology, both surface mounted and recessed

Easy and versatile: recessed versions EPLIO compatible with the most popular standards on the market to replace the old photocells or cover annoying existing setups without the need of extra adaptors.

Safe: D type device according to specification EN12453 which allows to pick-up obstacles on the optical axis between transmitter (TX) and receiver (RX).

Using the fototest function it is possible to achieve class 2 safety fault according to specification EN 954-1.

The models EPL, EPLO, EPLIO provide for 2 range levels.

Antiglare circuit which eliminates possible sunlight interference.

The positionable versions allow for the compensation of centering gaps up to 30°.

Discreet: polycarbonate body, extremely strong with minimal projection of 9 millimetres from the wall for the recessed mounting version.

Pratical: adapter bowl EKA03 to simplify useful preparations for recessed mounting.

Nice BlueBUS technology: all versions with the Blue-BUS system allow an easy connection to the control unit of all devices with only two wires, by simply connecting them in parallel and selecting the jumpers for addressing according to the needed function.

The system automatically acquires the devices connected to the BlueBus network and allows automatic synchronization with multiple photocells in order to avoid other possible interferences.

IB interface: allows the connection of photocells with Nice BlueBUS technology to control units having terminals for traditional contacts.



EPL EPLB



EPLO EPLOB



EPLIO EPLIOB

Code	Description	Pc/Pack
EPL	Pair of surface-mounted photocells Large	1

PHOTOCELLS WITH NICE BLUEBUS TECHNOLOGY

Code	Description	Pc/Pack	
EPLB	Pair of surface-mounted photocells Large, for connections via Nice BlueBUS	1	

POSITIONABLE PHOTOCELLS

Code	Description	Pc/Pack	
EPL0	Pair of surface-mounted photocells Large, 30° positionable	1	

POSITIONABLE PHOTOCELLS, WITH NICE BLUEBUS TECHNOLOGY

Code	Description	Pc/Pack	
EPLOB	Pair of surface-mounted photocells Large, 30° positionable, for connections via Nice BlueBUS	1	

POSITIONABLE PHOTOCELLS, FOR RECESSED MOUNTING

Code	Description	Pc/Pack
EPLI0	Pair of photocells Large for recessed mounting, 30° positionable	1

SWIVEL PHOTOCELLS, FOR RECESSED MOUNTING WITH NICE BLUEBUS TECHNOLOGY

Code	Description	Pc/Pack
EPLIOB	Pair of photocells Large for recessed mounting, 30° positionable, for connection via Nice BlueBUS	1

TECHNICAL SPECIFICATIONS

	Estimated range (m)	Power supply	Photocell adjustability	Absorption (mA)	Protection level (IP)	Operating temperature (°C Min/Max)	Relay range	Dimensions (mm)	Weight (g)
EPL EPL0	15 (30 with jumper +	without jumper 24 Vac/ Vdc limits: 18-35 Vdc, 15-28 Vac		05 DV 00 TV		00 50	max 500 mA and	70x30x70 h 70x38x70 h	160 180
EPLI0		with 12 Vac/Vdc jumper limits: 10-18 Vdc, 9-15 Vac	30° approx. on the all axes	25 RX, 30 TX	30 TX 44	44 -20 ÷ +50	48 V	70x66+9x70 h	185

TECHNICAL SPECIFICATIONS WITH NICE BLUEBUS TECHNOLOGY

	Estimated range (m)	Electric power supply output	Photocell adjustability	Protection level (IP)	Operating temperature (°C Min/Max)	Dimensions (mm)	Weight (g)
EPLB EPLOB	up to 15 for offset maximum TX- RX ± 5 (the device can signal an obstacle also in adverse weather	from which it receives the nower	- 30° approx. on the	44	-20 ÷ +50	70x30x70 h 70x38x70 h	140 160
EPLIOB ot	obstacle also in adverse weather conditions)	supply and transmits the output signals	all axes			70x66+9x70 h	185

	Power supply	Absorption with power pack 24 Vdc	Absorption with power pack 24 Vac	Output BlueBUS	Protection level (IP)	Operating temperature (°C Min/Max)	Dimensions (mm)	Weight (g)
IB	16 ÷ 35 Vdc 18 ÷ 28 Vac	50 mA (add approx. 50 mA for each photocell pair)	44 mA (add approx. 40 mA for each photocell pair)	with a load of max 9 BlueBUS units	30	-20 ÷ +50	86x58x22 h	72

ACCESSORIES

Code	Description	Pc/Pack	
IB	Interface for photocell BlueBus connection to non prepared stations	1	
EKA03	Bowl for recessed mounting (depth 66 mm) for installation of EKSI, EKSIEU. also compatible with EPLIO, EPLIOB, EDSI, EDSIB	50	
P0E	Wall support for Era photocells	1	





Era Keypad

12 key digital selector, also with Nice BlueBUS technology, available in the recessed mounting version



EDS EDSB



Wafer-thin: extremely strong metal body, 27 millimetres depth and only 13 mm from the wall for the recessed mounting version.

Safe: the combination is a 1 to 9 digit number, this allows the generation of 999,999,999 possible combinations!

Backlit keypad.

Easy programming:

- 2 programming modes: Easy or Professional;
- possibility to program the number of uses of a specific combination;
- 255 storable combinations expandable, on EDS and EDSI up to 510 combinations with a second additional memory BM1000.

With a O-Box interface you can manage easily any kind of programming of the BM1000 memory, in proximity of the system or also at a distance, directly from the office of the installer.

O-Box is interfaced with the PC, thus allowing an orderly storing of all installations.

Nice BlueBUS technology: vailable with BlueBUS system which allows an easy connection to the control unit of all devices with only two wires, by simply connecting them in parallel and other exclusive functions:

- 2 keys for the activation of two different commands chosen among 6 available ones (for example, step operation, close, open), depending on the control unit to which they are connected to;
- up to 4 control devices EDSB/EDSIB and ETPB which can be connected also with a mixed configuration;
- possibility of insertion of a block/unblock function.

Two different visual signalling depending on the state of automation:

- · red: when the automation is closed or is closing;
- green: during opening operation or in the case in which the "automation block" function is active.

DIGITAL SELECTORS

Code	Description	Pc/Pack	
EDS	Digital selector, 12 keys, to be combined with the MORX decoder	1	
EDSI	Digital selector, 12 keys, for recessed mounting, to be combined with the MORX decoder	1	
MORX	Decoder for 1 ETP or up to 4 EDS/EDSI connected in parallel, with 1 BM1000 memory for 255 combinations	1	

TECHNICAL SPECIFICATIONS

	Protection level (IP)	Dimensions (mm)	Weight (g)
EDS	44	70x27x70 h	200
EDSI	54	70x66+13x70 h	160

	Storage capacity	Range relè	Power supply	Maximum absorption	Protection level (IP)	Operating temperature (°C Min/Max)	Dimensions (mm)	Weight (g)
MORX	2 BM1000 for max. 510 combinations or 510 MOCARD, MOCARDP and HSB1	max. 500 mA and 48 Vac/Vdc	10 ÷ 35 Vdc, 12 ÷ 28 Vac	24 Vdc=70 mA 24 Vac=200 mA 12 Vdc=150 mA 12 Vac=300 mA with 1 ETP or up to 4 EDS/EDSI	30	-20 ÷ +70	98x42x25 h	65



MORX

DIGITAL SELECTORS WITH NICE BLUEBUS TECHNOLOGY

Code	Description	Pc/Pack
EDSB	12 key digital selectors with Nice BlueBUS technology burglar-resistant metal body	1
EDSIB	12 key digital selectors with Nice BlueBUS technology, for recessed mounting burglar-resistant metal body	1

TECHNICAL SPECIFICATIONS WITH NICE BLUEBUS TECHNOLOGY

	Power supply	Absorption	Protection level (IP)	Dimensions (mm)	Weight (g)
EDSB	- via BlueBUS	1 E DivoDLIC voite	44	70x27x70 h	200
EDSIB		1.5 BlueBUS units	54	70x66+13x70 h	160

AUXILIARY EQUIPMENT FOR RECESSED MOUNTING VERSIONS

Code	Description	Pc/Pack
EKA03	Bowl for recessed mounting (depth 66 mm) for installation of EKSI, EKSIEU. also compatible with EPLIO, EPLIOB, EDSI, EDSIB	50
EKA02	Finishing kit for EDSI, EDSIB, EKSI, EKSIEU installation	10

Era Keypad wireless

13 key digital selectors, with radio connection, 100% wireless



Digital radio selector with FloR 52 bit coding: is compatible with FloR with rolling code and generates 4.5 trillions of combinations, self-learning.

Complete: 3 transmission channels to control 3 automated systems or 3 different customized commands for the single automated system.

Convenient: no cabling needed and an estimated range of 25 m in free space and 15 m inside buildings. Backlit keypad in poor light conditions.

Acoustic feedback.

Safe: the combination is a 1 to 9 digit number, this allows the generation of 999,999,999 possible combinations!

Economic: extremely reduced consumption, transmission is activated at the pressure of a key and turns off automatically.

The ambient light sensor activates lighting of the keyboard only when this is necessary.

Thin: extremely strong metal body, only 27 millimetre depth.

DIGITAL WIRELESS SELECTOR

Code	Description	Pc/Pack	
EDSWG	Digital switch via radio compatible with Flor three-channel receivers, three passwords	1	

TECHNICAL SPECIFICATIONS

	Power supply	Battery life	Frequency	Radiated power	Radio coding	Operating temperature (°C Min/Max)	No. of digits combination	Estimated range (m)	Protection level (IP)	Dimensions (mm)	Weight (g)
EDSWG	6 Vdc with 2 lithium batteries type CR2430	estimated 2 years with 10 transmissions per day	433.92 MHz ± 100 KH	< 1 mW e.r.p.	rolling code 52 bit FloR	-10° ÷ +55°	from 0 to 8	25 in open space, 15 indoors	54	70x27x70 h	200

Era Key switch

Key selectors for outdoor and recessed installation with automatic return lock, European or standard cylinder



EKSEU





EKSIEU



EKS EKSI

Selectors in burglar-resistant version with metal shell.

Wafer thin: only 13 millimetres depth from the wall in the recessed versions (32 and 45 millimetres in the outdoor versions).

Electrical contacts and levers protected by plastic container.

Employable as direct motor command in applications with mains power source (230 Vac).

Flexible solution: recessed versions with bowl supplied, for new installations or existing setups with adaptor EKA02.

KEY SELECTORS

Code	Description	Pc/Pack
EKSEU	Key selector Era series, European cylinder, for outdoor installation	1
EKSIEU	Key selector Era series, European cylinder, for recessed mounting	1
EKS	Key selector Era series, for outdoor installation	1
EKSI	Key selector Era series, for recessed mounting	1

ACCESSORIES

Code	Description	Pc/Pack
CHS	Neutral key for EKS, EKSI	1
CHEU	Neutral key for EKSEU, EKSIEU	1
EKA03	Bowl for recessed mounting (depth 66 mm) for installation of EKSI, EKSIEU. also compatible with EPLIO, EPLIOB, EDSI, EDSIB	50
EKA02	Finishing kit for EDSI, EDSIB, EKSI, EKSIEU installation	10

TECHNICAL SPECIFICATIONS

	Contact range	Protection level (IP)	Dimensions (mm)	Weight (g)
EKSEU			70x43x70 h	490
EKSIEU	10 (2) A - 250 Vac	44	70x66+13x70 h	530
EKS		44	70x32x70 h	360
EKSI			70x66+13x70 h	450

Era Transponder reader

Transponder proximity reader for cards and badges, bimodal transmitters Flor-m, also with Nice BlueBUS technology







MOCARD MOCARDP

HSB1

Easy programming:

- 2 programming modes: Easy or Professional;
- allows you to determine which cards/badges are enabled on the system;
- possibility of programming the number of uses available to a specific card or badge;
- 255 storable cards/badges expandable, on ETP, up to 510 cards/badges with a second additional memory BM1000:
- 2 modes (static and dynamic) to activate two different commands (ETP version).

With a O-Box interface you can manage easily any kind of programming of the BM1000 memory, in proximity of the system or also at a distance, directly from the office of the installer.

 $\mbox{O-Box}$ is interfaced with the PC, thus allowing an orderly storing of all installations.

Nice BlueBUS technology: available with BlueBUS (ETPB) system which allows an easy connection to the control unit of all devices with only two wires, by simply connecting them in parallel and other exclusive functions:

- 2 modes (static and dynamic) for the activation of two different commands chosen among 6 available ones (for example, step operation, close, open), depending on the control unit to which they are connected to;
- possibility of insertion of a block/unblock function;
- up to 4 control devices EDSB/EDSIB and ETPB which can be connected via BlueBUS, also with a mixed configuration.

Transponder badge HSB1 Practical in use, can be added to the key chain so as to be always available.

PROXIMITY READER

Code	Description	Pc/Pack
ETP	Proximity reader for transponder cards MOCARD and MOCARDP to be combined with the MORX decoder	1
MORX	Decoder for 1 ETP or up to 4 EDS/EDSI connected in parallel, with 1 BM1000 memory for 255 combinations	1
BM1000	Additional memory for additional 255 combinations	5

PROXIMITY READER WITH NICE BLUEBUS TECHNOLOGY

Code	Description	Pc/Pack
ETPB	Proximity reader for transponder cards with Nice BlueBUS technology	1

ACCESSORIES

Code	Description	Pc/Pack	
MOCARD	Transponder card programmable via O-Box	10	
MOCARDP	Transponder card programmable via O-Box, with sequential coding for multiple entry	10	
HSB1	Transponder badge newly programmable via O-Box, with sequential coding for multiple entry	10	

TECHNICAL SPECIFICATIONS

	Description Acquisition distance (cm)			(۱۱۱ز	Protection	i level (IP)	Difficusions (iii	111)	weight (g)	
ETP	MOCARD, MOCARDP and HSB1 3 ÷ 6				5	4	70x26x70 h		265	
	Storage capacity	Range relè	Power supply		iximum sorption	Protection level (IP)	Operating temperature (°C Min/Max)	Dimensions (mm)		Weight (g)
MORX	2 BM1000 for max. 510 M0CARD and M0CARDP or combination	max. 500 mA and 48 Vac/Vdc	10 ÷ 35 Vdc 12 ÷ 28 Vac	24 Va 12 Vd 12 Va (with	dc=70 mA c=200 mA c=150 mA c=300 mA 1 MOM or	30	-20 ÷ +55	98x	42x25 h	65



MORX

TECHNICAL SPECIFICATIONS WITH NICE BLUEBUS TECHNOLOGY

		Power supply	Absorption	Acquisition distance (cm)	Protection level (IP)	Dimensions (mm)	Weight (g)
E	ЕТРВ	via BlueBUS	2 BlueBUS units	up to 4	54	70x26x70 h	270

Era Post

Outdoor aluminium posts for photocells, selectors and proximity readers, with height 500 mm and 1000 mm





Modern design: New post line for the installation of medium and large sized photocells.

Easy to install: simplified installation for the setting in absolute freedom of one's own safety area.

Code	EPM/EPMB	EPMO/EPMOB	EPMOR	EPMOW	EPL/EPLB	EPLO/EPL0B	PHW**	EDS/EDSB	EDW	ETP/ETPB	EKS	EKSEU
PPH1	•	•			•	•	•					
PPH2	•	•			•	•		•*	•*	•*	•*	•*
PPH3	•	•										
PPH4	•	•										
PPK								•	•	•	•	•

The installation requires the EKA01 plug adaptor.
 The installation of the solar photocell requires the PHWA1 plug adaptor.

Code	Description	Pc/Pack	
PPH1	Aluminium column with protected housing for 1 photocell, medium and large size, 500 mm h	2	
PPH2	Aluminium column with protected housing for 1 photocell, medium and large size, 1000 mm h	2	
PPH3	Aluminium post with protected housing for 1 photocell Medium, 500 mm h	2	
PPH4	Aluminium post with protected housing for 1 photocell Medium, 1000 mm h	2	
PPK	Aluminium post with housing for 1 selector 1100 mm h	2	
EKA01	Plug for mounting of EKS, EKSEU, EDS, EDSB, EDSWG, ETP, ETPB, on PPH2 post	1	



Era Light Flashing LED signal light



Universal: The flashing light is available in two versions: 90-240 Vac and 12-36 Vdc.

Thanks to the wide range of power supplies, ELAC is compatible with different electrical standards and can also be installed in areas at risk of voltage surges.

Practical: body particularly shock resistant, designed for fixing in various positions.

Energy saving: Thanks to the LED technology, ELAC and ELDC consume about 80% less than traditional flashing lights.

All versions have a built-in 433.92 MHz antenna.

Protection class IP44.

TECHNICAL SPECIFICATIONS

Code	Description	Pc/Pack
ELAC	Neutral, LED light, 90-240 Vac, for compatible control units	1
ELDC	Neutral, LED light, 12-36 Vdc, for compatible control units	1

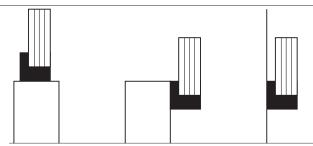
Code	ELAC	ELDC					
TECHNICAL SPECIFICATIONS							
Power supply	90-240 Vac, 50/60 Hz	12-36 Vdc					
Maximum absorption* (mA)	36	230					
Maximum power* (W)	5	5,6					
Bulb	white	LED					
Internal flashing light	Yes						
PERFORMANCE DATA	·						
Max. operating cycle	33% (5s ton, 10s toff)	50% (5s ton, 5s toff)					
DIMENSIONAL AND GENERAL DATA							
Protection level (IP)	44						
Working temp. (°C Min/Max)	-20 ÷ +50						
Dimensions (mm)	132x72	132x72x155					

^{*} Consumption measured with LED always on.

TABLE OF FLASHING LIGHT/CONTROL UNIT COMPATIBILITY

Code	MC200	DPR0500	MC800	A924	MC824H	MG424L	WALKY	нуке	ROAD	ROBUS	RUN	NAKED SLIDING 400/SLIGHT	TUB	SPY	SPIN / SPINBUS	TEN	NOOS	S/W/L BAR	WIDE
ELAC	•	•	•										•						
ELDC				•	•	•	•	•	•	•	•	•		•	•	•	•	•	•

VERSATILE: CAN BE MOUNTED ON A SURFACE, COLUMN OR WALL



Wallyght Multi-function LED indicator



The only version with 12/24 Vac/Vdc power supply and flashing light function, courtesy light function or dusk sensor function.

A new idea for improved safety: when connected to compatible control units, Wallyght can act as a normal flashing light, or provide ambient lighting like a fixed courtesy light.

When connected to a 12/24 Vac/Vdc output, Wallyght can remain permanently lit, and also be activated at dusk to then turn off at dawn thanks to the integrated dusk sensor.

Optimal efficiency, extra long life: the two 1 W-LEDs guarantee a lifetime of 70.000 hours (continuous use).

Horizontal, wall or ceiling mounting: combined with the possibility of orienting the light beam and compact dimensions of the IP44 box, use of Wallyght is even more flexible.

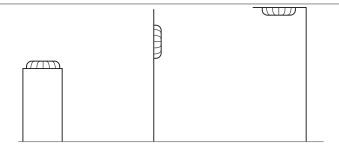
TECHNICAL SPECIFICATIONS

Code	Description	Pc/Pack
WLT	Multi-function LED indicator.	1

TABLE OF FLASHING LIGHT/CONTROL UNIT COMPATIBILITY

Code	A924	MC824H	MC424L	WALKY	нуке	ROAD	ROBUS	RUN	NAKED SLIDING 400/SLIGHT	SPY	SPIN / SPINBUS	TEN	NOOS	S/W/L BAR	WIDE
WLT	•	•	•	•	•	•	•	•	•	•	•	•	•	•	•


RECOMMENDED INSTALLATION MODE



PATH INDICATORS ON ENTRANCE PATHWAYS



COURTESY LIGHT



Nice Solemyo Air Net System

Automation safety devices becomes wireless control systems!

Photocells, sensitive edge and flashing lightings all acquire a new function: power is supplied by means of an integral miniature solar panel.

The solar panel powers rechargeable batteries to ensure independent operation of the automation system in any conditions.



Era Light Solemyo Flashing light

Sensitive edge transmitter



Era TCW Solemyo Era Phot



Era Photocell Solemyo Photocell



Era Post Solemyo Solemyo Era Photocell Post



Solemyo

Solar power system for automation systems



Solemyo is the solar power system to automate gates, garage doors and road barriers, even those located far from the electrical mains.

Solemyo is available both in kit version and single products.

Installable anywhere: without the need for connections or excavations, even in the most remote locations or those difficult to access with the power mains.

Increased savings and respect for the environment: thanks to solar energy, free and clean: an ecological and intelligent choice with short term benefits.

Low consumption with no risk of blackouts: the extended duration of the energy reserve, combined with the low consumption of the automations, guarantee operation also in prolonged overcast conditions.

Less consumption, more autonomous operation!

Perfect operation ensured even at night time or in prolonged overcast conditions, quaranteeing comfort and safety.

Ease of use: the SYA1 auxiliary power supply unit enables rapid battery charging via a 230 Vac power mains, as an alternative to the photovoltaic module.

Battery charge status Led indicators.

Installation advice: if two or more parallel-connected solar panels have to be installed, purchase individually the items that make up the Solemyo system to increase the system's charging capacity or use just one SYA1 transformer to charge several PSY24 battery boxes.

The kit contains:

SYP: photovoltaic panel for 24 V supply.

PSY24: 24 V battery box with control circuit and carry handles. It stores the electrical energy produced by the SYP panel, with continuous and permanent supply throughout the day.

Cables and connectors necessary for the connection.

TECHNICAL SPECIFICATIONS

Code	Description	Pack/Pallet
SYKCE	Solar power kit comprising SYP photovoltaic panel and PSY24 battery box with charging control circuit	21
SYP	Photovoltaic panel for 24 V supply with maximum power 15 W	
SYP30	Photovoltaic panel for 24 V supply with maximum power 30 W	
PSY24	24 V battery box with control circuit and carry handles	




The SYP30 photovoltaic panel

Sold individually, is ideal in all the situations with low exposure to the sun or automations with high intensity of use.

Code	PSY24	SYP30	SYP	SYA1
Power supply (Vac 50/60 Hz)		-		110 ÷ 240
Rated voltage (V)		24		-
Maximum current (A)	10		=	
Peak power (Wp)	-	30	15	-
Maximum power (W)		-		60
Rated battery capacity (Ah)	20		-	
Protection level (IP)	44		=	
Working temp. (°C Min/Max)	-20 ÷ +50*	-40 -	+85	0 ÷ +40
Complete recharging time (hours)	~ 15**		=	
Dimensions (mm)	235x170x258 h	450x25x550 h	390x28x415 h	132x58x30 h
Weight (kg)	14	3,5	1,9	0,345

^{* 0 ÷ 40} if recharged from the power mains with SYA1 power supply unit

INSTALLATION DIAGRAM



Flexible: Solemyo adapts perfectly to all types of installation.

ACCESSORIES



Power supply unit for charging the battery PSY24 from the supply mains.

Pc./Pack 1

^{**} Using the power supply unit via the mains.

Nice Solemyo Air Net System



So many benefits!

Quick installation: no need to lay wiring to connect the accessories to the control unit, drilling holes or laying raceways: just position them as appropriate and let the control unit identify them.

Devices interface with the control unit by means of a special, very compact interface module that can be fitted directly inside the motor, or the control unit, if separate.

Better appearance, flexible positioning of devices over time: it is very easy to add (or remove) devices, with no need to search for a mains connection point or a contact for series connection.

Extremely reliable transmission: the radio system allows two-way communication - each device does not just respond to the control unit's instructions but sends a feedback signal, confirming that it is present and operational, and it also signals the occurrence of events such as the passage of an object between the two photocells.

Operating frequency: 868 MHz, less liable to interference.

Two separate channels are used, for a 100% guarantee of the system's operation and safety even in case of sudden interference.

Intelligent system: it detects whether any interference is from another Nice wireless automation unit. In this case, the "new" automation system just installed selects two communication channels different from those used by the existing system, keeping the two systems' channels separate.

Each device has LEDs in the bottom indicating the signal quality and troublefree operation of the system, which can be checked immediately in the event of malfunction or at first start-up.

A LED flashes when the device is receiving enough solar power to allow recharging.

Solemyo Era Photocell

Pair of PHW two-way wireless photocells, bidirectional, with power supply by photovoltaic cells.

Easy to install: the receiver photocell has a special LED that indicates the degree of alignment with the transmitter photocell, very useful during initial installation.

Solemyo Era Light

Wireless LLW flashing light, with extremely high-efficiency: LEDs lower consumption and virtually unlimited lifetime (no more blown lamps needing frequent changing).

Light output adapts to ambient conditions to ensure good visibility even in direct sunlight and to save energy during the hours of darkness.

Can be used as flashing signal or courtesy light.

COMPATIBILITY/INTERFACE TABLE

Code	Description	Pc/Pack
PHW	Pair of wireless photocells with built-in photovoltaic panel	1
PPH1	PHW photocell post, h. 50 cm	2
PHWA1	Pair of adapters for PHW on PPH1 posts	1
LLW	Wireless flashing light with built-in photovoltaic panel	1
IBW	Interface between PHW/LLW and control units with BlueBUS system	1

Code	PHW	LLW	TCW1	TCW2
Control units with BlueBUS system (*)	With IBW	With IBW	With IBW (**)	With IBW (**)
Control units without Blue- BUS system	Not possible	Not possible	With IRW	With IRW

^{*} There may be any limitations on the number of devices managed.

^{**} Not managed in automation for swing gates (MC824H; Walky; Hopp, Hyke) and in some automations for garage doors (SN6020*; SN6021*; SPIN2*; SPIN20*; SPIN21*; SPOK).

Era TCW

Sensitive edge sensors



Even safer automation thanks to the Nice Solemyo Air Net System's new sensitive edge sensors.

No connection, totally wireless, powered by the sun.

Energy saving: thanks to the solar power cell built into the TCW2, with rechargeable batteries.

Version with battery-only operation is also available in case of installations with low exposure to sunlight.

Maximum safety: thanks to the "wireless" system for detection and communication between sensitive edge, interface and control unit, allowing swift action when an obstacle is detected.

Fast easy installation: maximum flexibility in installing the devices. Possibility of connection to 8.2 KOhm resistive sensitive edges.

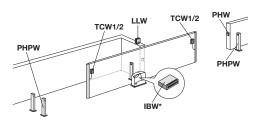
State-of-the-art technology: IBW interfaces, for Nice BlueBUS-compatible control units, and IRW, interfaces, for control units without BlueBUS connection, allow radio communication with TCW sensors.

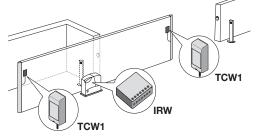
Suitable for any architectural context

Compact size: 99x49x33.

INSTALLATION DIAGRAM

* IBW or IRW depending on the motor (only IBW accepts also PHW and ITW)





TCW + IBW

The IBW is connected to the control unit's BlueBUS terminal and communicates with the TCW by radio. Compatible also with PHW wireless photocell and LLW wireless flashing light.

TCW + IRW

IRW is connected to safety input (Stop and Photo) of control unit and communicates via radio with TCW.

TECHNICAL SPECIFICATIONS

Code	Description	Pc/Pack	
TCW1	Battery-powered wireless transmitter for sensitive edges. Suitable for internal use or sparsely sunny areas	1	
TCW2	Photovoltaic panel and rechargeable battery-powered wireless transmitter for sensitive edges. Suitable for external use or sunny areas	1	
IBW	BlueBUS wireless interface for sensitive edges with wireless transmitter for BlueBUS system control units	1	
IRW	Relay wireless interface for sensitive edges with wireless transmitter for control units with classical connections (Stop and Photo)	1	

Code	TCW2	TCW1	
Technology used	Radio data reception and transmission, with	choice of 2 frequencies in the 868 MHz band	
Power supply	Photovoltaic cell with electricity stored in a rechargeable AAA NiMH battery	2 alkaline batteries	
Battery life	estimated 4-5 years *	estimated 2-3 years, with 1200 mAh alkaline batteries	
Maximum number of operations per day	15 operations lasting no more than 1 minute (1 cycle = opening + closing)		
Sensitive edge (RS) input range	typically	8.2 KOhm	
Radio operating range (max)	20 m	(40 m)	
Failsafe category	2 (under EN 945-1 standard) depending on	"Fototest" input and output connection type	
Housing protection rating	IP	44	
Operating temperature	-20 ÷ +55°C		
Dimensions (mm)	99x4	9x33	
Weight (g)	130 145		

^{*} The estimated values refer to edge activity of about 15 manoeuvres per day, with a complete manoeuvre time of 60 seconds (900 seconds per day).

For swing g

For sliding gates

Barrier gate

For garage and industrial doors

and accessories

Compatibility table and alphabetical index

Nice&Safe

8.2 KOhm resistive sensitive edges

Maximum safety and control of the automation.

Safer: if there are any faults in the system like, for example, the product itself has broken down, the edges will communicate this to the control unit.

The TCE interface board enables users to connect sensitive edges (with 8.2 KOhm resistance) to those control units which are not equipped with a special input.

The length can be personalised: the components supplied in the kits enable installers to build sensitive edges of the correct dimension.

Practical: they adapt to any kind of situation and can be installed quickly.

Reliable: the new Class3 technology means that the control unit, the sensitive edges are connected to, can understand if the device is functioning correctly, or if it is out of use.

8.2 KOhm analogical-type input.

RESISTIVE SENSITIVE EDGES AND ACCESSORIES

Code	Description	Pc/Pack
TCB65	Sensitive edge in 10 m rolls	1
тск	Kit putting together 8 sensitive edges complete with: - Terminal caps (TCT65) - Connectors, complete with cable L=250 cm (TCS250) - Connectors 8.2 KOhm (TCER) - Tin of glue (TCC) - Tin of primer (TCP)	16 8 8 1 1
TCF	Scissors for cutting safety sensitive edges	1
TCA65	Aluminium profile L=200 cm	5
TCE	Control interface for sensitive edge	1

ELECTRICAL CONNECTION DEVICES FOR SAFETY SENSITIVE EDGES ON MOVEABLE LEAFS

Code	Description	Pc/Pack
DBM5	Complete kit for gates up to 5 m	1
DBM7,5	Complete kit for gates up to 7.5 m	1
DBM10	Complete kit for gates up to 10 m	1

INSTRUMENTS AND SOFTWARE FOR FORCE IMPACT MEASUREMENT

Code	Description	Pc/Pack	
NSFB	BlueForce Smart instrument for measuring the impact force compliant with EN12445, wit Bluetooth/USB interface and Software included, complete with carry case	th	
NSFS	BlueForce Smart instrument for measuring the impact force compliant with EN12445, with USB interface and software included complete with carry case		
NSEL	Straight extension for measurements from 30 to 50 cm, applicable on NSFB and NSFS		
NSEA	Angular extension for measurements from 1.25 to 2.50 m, applicable on NSEL		





TCK



TCF



TCA65



TCE





DDME DDM75 DDM1

DBM5 - DBM7,5 - DBM10

TCB65

Mechanical sensitive edges, more safety and easy installation.

CMA is the pre-assembled, high mechanical edge consisting in aluminium profiles of 1.5 - 1.7 - 2 - 2.5 m in length; ideal for assembly on sliding or swing gates.

CMBK is the kit for installing a low mechanical edge: for edges max. 4 m (CMBK4) and for edges max. 6 m (CMBK6), ideal for garage doors in general, up-and-over and sectional doors.

CB is a protective rubber pad. Fitted to the CMBK4/CMBK6 kit, it forms the low mechanical edge.

Inductive magnetic detector loop.

The inductive magnetic detector loop system is used to detect vehicles and control vehicle transit in the presence of automated gates and garage doors and road barrier and car park management systems.

Two versions are available, to control one or two magnetic loops.

Even more intuitive programming and use thanks to the simple DIP switch function control.

The user can set the parameters directly on the device. For example, the detection sensitivity of the loop detectors can be adjusted to 4 different levels to meet different installation requirements.

The loop detector can vary the detection signal from continuous to pulsed and the LP22 two loop detector can establish the direction of the vehicle moving over the magnetic loops.

The LEDs on the detectors provide continuous diagnostics

At regular intervals, the detector can calibrate the parameters essential to correct operation of the system.

MECHANICAL SENSITIVE EDGES

Code	Description	Pc/Pack
	High mechanical edge with aluminium profiles in sections measuring 1.5 - 1.7 - 2 - 2.5 m in mm 36x75 h:	
CMA 1,5MT	Length 1.5 m	1
CMA 1,7MT	Length 1.7 m	1
CMA 2MT	Length 2 m	1
CMA 2,5MT	Length 2.5 m	1
СВ	Protective rubber pad for low rolled mechanical edge and aluminium profiles in sections meas- uring 2 m; dimensions in mm 23x44 h	40
СМВК4	Kit for installing a low mechanical edge, with aluminium profiles measuring 4 m (to use together with CB)	1
СМВК6	Kit for installing a low mechanical edge, with aluminium profiles measuring 6 m (to use together with CB)	1

PASSIVE SENSITIVE EDGES

Code	Description	Pc/Pack
TCBS60	Passive sensitive edge in 10 m rolls	1

Code	Description	Pc/Pack
LP21	Single-channel metal mass detector 24 V power supply	1
LP22	Two-channel metal mass detector 24 V power supply	1



CMA



CB,



TCBS60





LP22

22



FT210

Pair of optical devices for sensitive edges



Optical device, with wireless transmitter to secure on moveable leaf, horizontally adjustable through 210° and 30° vertically, for an automation according to Standards.

Consideration towards personal safety and product quality.

The safety level of the main edge, required by the EN12453 standard, can be achieved for any "type of use" and any "type of activation" by integrating a FT210/FT210B device to an 8.2 KOhm TCB65 type resistive sensitive edge

The FT210/FT210B device, integrated with a "resistive" sensitive edge (8.2 KOhm), is safe against individual faults (category 3 according to the EN 954-1 standard) or can be used with automated systems with self-diagnosis at the start of every manoeuvre (category 2 according to the EN 954-1 standard).



Additional models

Versions with relay output (FT210) with Nice Blue

Versions with relay output (FT210), with Nice BlueBUS technology (FT210B), available with 2 Ah (FTA2) and 7 Ah (FTA1) battery Kit, for intensive use.

Cutting-edge technology

The anti-collision circuit avoids interference with other out-of-sink receivers.

The FT210/FT210B optical devices are equipped with a special sensor capable of recognizing when the gate is motionless, which remains in a low consumption mode and activates only when the gate is in motion.

Range adjustable on 2 levels; alignment with proportional LED for easy and safe installation.

Suitable for any architectural environment and easy to install.

Compact size: Reduced dimensions: 46x128x45; electrical connections can also be made from the lower section of the box.

Resilient and safe Polycarbonate casing; FA1 vandal-proof metal shell (optional); low transmitter battery indicator.

TECHNICAL SPECIFICATIONS

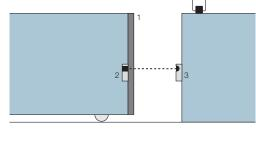
Code	Description	Pc/Pack
FT210	Pair of optical devices for sensitive edges fastened on moving door, can be swivelled through 210° with relay output. Battery kit (FTA1/FTA2) compulsory	1
FT210B	Pair of optical devices for sensitive edges fastened on moving door, can be swivelled through 210° with BlueBUS technology. Battery kit (FTA1/FTA2) compulsory	1

	Estimated range (m)	Power supply	Absorption	Protection level (IP)	Working temp. (°C Min/Max)	Relay range	Dimensions (mm)	Weight (g)
FT210	10 (residential), 15	RX: 12-24 Vac/Vdc limits: 18-35 Vdc, 10-28 Vac TX: 3.6 V lithium battery	RX: 120 mA - 12 V, 70 mA - 24 V TX: 20 uA gate not moving, 450 uA gate operating	44	-20 ÷ +55	max 500 mA and 48 V	46x45x128 h	300
FT210B	- (industrial)	RX: the device can only be connected to "BlueBUS" networks	1 BlueBUS unit TX: 20 uA gate not moving, 450 uA gate operating			-		280

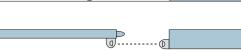
ACCESSORIES

Code	Description	Pc/Pack
FA1	Vandal-proof metal shell	2
FA2	Bracket for fixing to PPH2 and PPH1 columns	5
FTA1	7 Ah battery kit for FT210/FT210B transmitters, for intensive use	1
FTA2	2 Ah battery kit for FT210/FT210B transmitters	1
PPH2	Aluminium post for 2 photocells, 1000 mm high	2
PPH1	Aluminium post for 1 photocell, 500 mm high	2

GATES



- 1. TCB65, resistive sensitive edges
- 2. Tx FT210 power supply with battery
- 3. Rx FT210



F210

Synchronised photocells adjustable



Synchronised photocells horizontally adjustable through 210° and 30° vertically.

Simply perfect installations.

The 210° solution

The beam of the Nice F210 and F210B photocells has a horizontal scope of 210°, thereby increasing the safety level of the system and simplifying installation: the gate or garage door to be automated quite often slide flush with the wall making it very difficult to position the photocell.

Numerous models and countless advantages

The new photocells are available with relay output (F210) or with the Nice BlueBUS technology (F210B).

With the BlueBUS technology, all devices can be easily connected to the control unit with just two wires.



Sensors with the BlueBUS technology can be connected to incompatible control units by means of an IB interface.

The system acquires automatically the devices connected to the BlueBus network.

Suitable for any architectural environment and easy to install.

Compact size: Reduced dimensions: 46x128x45; electrical connections can also be made from the lower section of the box.

Resilient and safe Polycarbonate casing; FA1 vandal-proof metal shell (optional).

Cutting-edge technology The problem of interference between the sensors and the automatic synchronisation between several pairs of photocells is solved by the anti-blinding circuit.

High range adjustable on 2 levels; synchronising circuit; alignment with proportional Led for easy and safe installation.

TECHNICAL SPECIFICATIONS

Code	Description	Pc/Pack
F210	Pair of synchronised photocells adjustable through 210°, with relay output	1
F210B	Pair of synchronised photocells adjustable through 210°, with the Nice BlueBUS technology	1

	Estimated range (m)	Power supply	Absorption	Protection level (IP)	Working temp. (°C Min/Max)	Relay range	Dimensions (mm)	Weight (g)
F210	10 (30 with jumper cut)	without jumper 24 Vac/ Vdc limits: 18-35 Vdc, 15-28 Vac with 12 Vac/Vdc jumper limits: 10-18 Vdc, 9-15 Vac	25 mA RX, 30 mA TX	44	-20 ÷ +55	max 500 mA and 48 V	46x45x128 h	230
F210B		the device can only be connected to "BlueBUS" networks	1 BlueBUS unit			-		

ACCESSORIES

Code	Description	Pc/Pack	
IB	Interface for connecting BlueBUS F210B photocells up to control units which have not been manufactured for this purpose	1	
FA4	Vendel agent makel shall	0	
FA1	Vandal-proof metal shell	2	
FA2	Bracket for fixing to PPH2 and PPH1 columns	5	
PPH2	Aluminium post for 2 photocells, 1000 mm high	2	
PPH1	Aluminium post for 1 photocell, 500 mm high	2	

TECHNICAL SPECIFICATIONS

	Power supply	Absorption with power pack 24 Vdc	Absorption with power pack 24 Vac	Output BlueBUS	Protection level (IP)	Operating temperature (°C Min/Max)	Dimensions (mm)	Weight (g)
IB	16 ÷ 35 Vdc 18 ÷ 28 Vac	50 mA (add approx. 50 mA for each photocell pair)	44 mA (add approx. 40 mA for each photocell pair)	with a load of max 9 BlueBUS units	30	-20 ÷ +55	86x58x22 h	72





Kio

Key-operated selector switch for low voltage contacts

With release mechanism for metal cable, ideal for automating sectional doors, rolling doors and folding doors.

User-friendly: Kio is both a key-operated selector switch and a release device. Its design makes it very convenient and effortless to use, and easy to install anywhere thanks to its very narrow outline.

Long-lasting: made from cast aluminium, epoxy-power coated.

Easy: LED allows you to locate the selector switch even in total darkness.

More safety: coded key. Release device activated directly by opening the door or by the winding device.

The very first product to incorporate the key-operated control and release motor functions.



Code	Description	Pc/Pack
KI0	Key-operated selector switch for low voltage contacts, with release mechanism for metal cord	1
KA1	6 m cable release kit for KIO	1



Kiomini

Aluminium key switch

With control button and release mechanism for metal cable.

Practical: Kiomini is both a lever for the release mechanism for metal cord and a control mechanism for the direct or through a control unit activation of a single phase motor.

Resistant: a vandal-proof die-cast aluminium casing. The access to the sector is possible by a thick door with closing key.

Convenient: thanks to its small dimensions, it is easy and compact to install.



Code	Description	Pc/Pack
KIOMINI	Aluminium key switch with control and release mechanism	1
KA1	6 m cable release kit for KIO	1





KIO KA1



KA1

Heating device

PW1 heating element for gearmotors:

it maintains a suitable temperature for the automation system to operate correctly, even under the most severe of weather conditions.

Resistor: able to reach temperatures of almost 100°C in standard ambient conditions.

Effective: each element has a consumption of 20 W and is extremely efficient thanks to the silicone sheath that covers the resistance and increases the diffusion of heat

Indipendent: the device is directly fed by a 230/120 Vac power supply through the TW1 thermostat, and because it doesn't burden the transformer of the product itself, the performance characteristics of the gear motor remain the same.

TW1, regulation thermostat for PW1:

when the detected temperature drops below the set threshold, the thermostat activates the heating element PW1 thereby slowly increasing the internal temperature of the product itself; the heating action is maintained until the detected surrounding temperature stabilizes at the set levels

Easy to programme: the intervention threshold can be regulated between 0°C and -20°C.

Safe: with key to verify functioning and LED to verify the status of the outputs.






TW1

Code	Description	Pc/Pack
PW1	Heating element for gearmotors	1
TW1	Regulation thermostat with trimmer	1

TTPCI

BusT4 - PC interface



The TTPCI electronic device allows Nice products to be interfaced with other automation systems and controlled by PC.

TTPCI interfaces with the Nice products by BusT4 via the standard communication channel (serial/ethernet), enabling customers to control the automations directly via PC.

Device and automation management The presence of four opto-isolated inputs and four relay outputs allows input signals and electrical loads to be managed, making it possible to create a simple access control system. Mounting inside an electrical panel with DIN rail for anchoring.

Management by PC The device can be connected to a PC with terminal emulator to programme and manage the automations using commands with a specific syntax.

TECHNICAL SPECIFICATIONS

Code	Description	Certificates	Pc/Pack	
TTPCI	BusT4 – PC interface	EC	1	

Code	TTPCI
ELECTRICAL DATA	
Power supply (Vac/Hz)	90 / 230 Vac — 50/60Hz
Consumption	4W MAX – 2W Stand by
CONNECTION INTERFACE	
BUS T4	BUS T4, RS232, Ethernet
A least test	Low voltage: 24 Vdc – 2 A
4 inputs*	High voltage: 250 Vac – 2 A
A - 1-1-*	Low voltage: 12 Vdc / 30 Vdc
4 outputs*	High voltage: 12 Vac / 250 Vac
CHARACTERISTICS	
Protection level (IP)	20
Operating temperature	0 °C ÷ +40°C
Space occupied on DIN rail	6 units
Dimensions (mm)	106x64x87,5 h

^{*} In respect of safety standards, mixed configurations are not allowed.

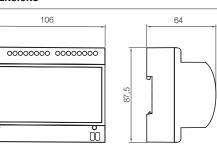
APPLICATION EXAMPLE

PC TTPCI BUST4

Photocells Relay/Light

Barrier

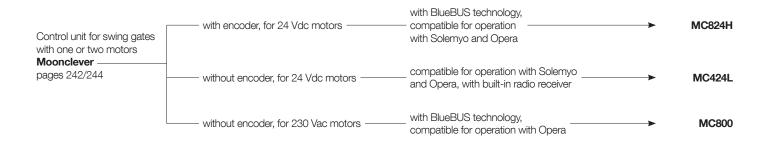
DIMENSIONS







Selection guide

















TECHNICAL SPECIFICATIONS

Code	Description	Pc/Pack
MC824H	Control unit for one or two 24 V non-reversible motors with encoder, with Nice BlueBUS technology and provision for Opera and Solemyo	1
MC824L	Control unit for one or two Oltre 1824 motors without encoder, with Nice BlueBUS technology and provision for Opera and Solemyo	1
MC824HR	Control unit for one or two 24 V reversible motors with encoder, with Nice BlueBUS technology	1

Code	MC824H, MC824L, MC824HR
Power supply (Vac 50/60 Hz)	230 ± 10%
Battery power (Vdc)	21 ÷ 28
Maximum motor power (VA; A)	360 (W); 15
Maximum accessories power 24 V (A)	0,2
Maximum flashing light power (V; W)	12; 21
Maximum gate open indicator power CA (V; W)	12; 2
Maximum electric lock power (Vac; VA)	12; 15
Working time "TL" (s)	-
Pause time "TP" (s)	1 ÷ 250
Delay 1st motor in opening TRA (s)	Programmable
Delay 2nd motor in closing TRC (s)	Programmable
Courtesy light time TCOR (s)	0: 250
Pre-flashing time TPRE (s)	0: 10
Force adjustment (%)	-
Anti-crushing device (sensitivity)	min ÷ max
Case dimensions (mm)	230x125x300 h

COMMON ACCESSORIES

Interface for connecting

the O-View program-



IT4WIFI

Smart Wi-fi interface to manage gates and garage doors by smart-phone (*).

Pc./Pack 1



MCA1 Spare control unit for

MC824H.

Pc./Pack 1

40

IBT4N

ming unit.

Pc./Pack 1

PS32424 V battery with integrated battery charger.

Pc./Pack 1

MCA3 Spare control unit, for MC824HR **.

Pc./Pack 1



MCA4 Spare control unit, for MC824L.

Pc./Pack 1

Moonclever

Control units for motors for 24 Vdc swing gates, with magnetic encoder



Programming guide LEDs

Removable terminals marked with connection codes

With Nice BlueBUS technology, compatible with the Solemyo solar power kit (MC824H, MC824L) and Opera system for automation management, programming and diagnostics, including remotely.

Compatible with the Opera system whose multifunction O-View display (mountable in the box) enables the system to be personalised, modifying the opening and closing positions, staggered closing of the leafs and decelerations, diversifying the parameters such as force, speed and obstacle sensitivity for each motor.

Microprocessor logic: Moonclever control units combine the advantages of the Opera system with the advanced functions of the Nice systems (gradual start and deceleration, automatic memorising of both limit switch positions and pedestrian pass door function).

Safe and reliable: thanks to obstacle detection with dual technology and monitoring of motor absorption and speed via the encoder, throughout door/gate travel, with provision for connection of latest generation resistive sensitive edges.

Smart: on start-up, indicator to confirm correct power supply and efficient operation of the control unit; automatic fault diagnostics and signalling via the flashing light and confirmation LEDs.

Savings, respect for the environment, and autonomy: when connected to the buffer battery or Solemyo kit (MC824H, MC824L), consumption on standby is reduced to just 0.1 W.

Installation couldn't be simpler: thanks to the system BlueBUS, enabling connection of the control unit, motors and accessories by means of just two wires.

No black out: operation in the event of a power failure by means of optional batteries (PS324) with compartment in control unit.

Radio receiver: designed to take SM plug-in receivers.

Discover the complete range of **BiDirectional products** on page 176.

Discover all the benefits of the **Yubii** system on page 170.

^{*} Not compatible with the Solemyo kit and PS324

^{**} Not compatible with the Solemyo kit.

Moonclever

Control unit for 24 Vdc gear motors for swing gates, without encoder





Compatible with the solar power kit Solemyo.

Compatible with the Opera system whose multifunction O-View display (mountable in the box) enables the system to be personalised, modifying the opening and closing positions, staggered closing of the leafs and decelerations, diversifying the parameters such as force, speed and obstacle sensitivity for each motor.

Safe and reliable: thanks to obstacle detection throughout travel and provision for the connection of latest generation resistive sensitive edges.

Intelligent: automatic fault diagnostics and signals via flashing light and confirmation leds.

Easy and complete manual programming, thanks to the three keys and eight LEDs.

Savings, respect for the environment, and autonomy: when connected to the buffer battery or Solemyo kit, consumption on standby is reduced to just 0.1 W.

No black out: continues to work even during power failures using optional (PS124) batteries that fit inside the control unit.

Built-in radio receiver: the built-in radio card is also compatible with Nice Flo and Smilo systems. Possibility of memorising up to 100 transmitters.

The control unit is designed to take SM plug-in receivers.

Discover the complete range of **BiDirectional products** on page 176.

Discover all the benefits of the **Yubii** system on page 170.

Code Description Pc/Pack MC424L Control unit for one or two 24 V motors without encoder, with built-in radio receiver and provision for Solemyo and Opera systems 1

Code	MC424L
Power supply (Vac 50/60 Hz)	230 ± 10%
Battery power (Vdc)	21 ÷ 28
Maximum motor power (VA; A)	75; 3
Maximum accessories power 24 V (A)	0,2 +0,1
Maximum flashing light power (V; W)	24; 25
Maximum gate open indicator power CA (V; W)	24; 5
Maximum electric lock power (Vac; VA)	12; 15
Working time "TL" (s)	-
Pause time "TP" (s)	5 ÷ 180
Delay 1st motor in opening TRA (s)	0 ÷ 50% TL
Delay 2nd motor in closing TRC (s)	-
Courtesy light time TCOR (s)	-
Pre-flashing time TPRE (s)	3
Force adjustment (%)	-
Anti-crushing device (sensitivity)	1 ÷ 8
Case dimensions (mm)	230x125x300 h

COMMON ACCESSORIES



IT4WIFI
Smart Wi-fi interface
to manage gates and
garage doors by smartphone (*).

Pc./Pack 1



IBT4NInterface for connecting the O-View programming unit.

Pc./Pack 1



MCA2 Spare control unit for MC424L.

Pc./Pack 1



PS12424 V battery with integrated battery charger.

Pc./Pack 1

^{*} Not compatible with the Solemyo kit and PS124

TECHNICAL SPECIFICATIONS

Code	Description	Pc/Pack	
MC800	Control unit for one or two 230V motors with Nice BlueBUS technology and provision for the Opera system	1	

Code	MC800
Power supply (Vac 50/60 Hz)	120/230
Max. motor power and current (W; A)	900; 5
Maximum accessories power 24 V (A)	0,2
Maximum flashing light power (V; W)	120/230; 21
Maximum gate open indicator power CA (V; W)	24; 4
Maximum electric lock power (Vac; VA)	12; 15
Working time "TL" (s)	-
Pause time "TP" (s)	5 - 180
Delay 1st motor in opening TRA (s)	Programmable
Delay 2nd motor in closing TRC (s)	Programmable
Courtesy light time TCOR (s)	0: 250
Pre-flashing time TPRE (s)	0: 10
Force adjustment (%)	-
Case dimensions (mm)	230x120x300 h

Case dimensions (mm)



COMMON ACCESSORIES

IBT4NInterface for connecting the O-View program-

ming unit.
Pc./Pack 1



Smart Wi-fi interface to manage gates and garage doors by smart-phone (*).

Pc./Pack 1



MCA5
Spare control unit for MC800.

Pc./Pack 1

MC800

Control unit for motors for 230 V swing gates



With Nice BlueBUS technology, compatible with the Opera system for automation management, programming and diagnostics, including remotely.

Compatible with the Opera system whose multifunction O-View display enables the system to be personalised, modifying the opening and closing positions, staggered closing of the leafs and decelerations, diversifying the parameters such as force, speed and obstacle sensitivity for each motor.

Universal power supply: 120/230 Vac 50/60 Hz.

Microprocessor logic: the MC800 control unit combines the advantages of the Opera system with the advanced functions of the Nice systems (gradual start and deceleration, automatic memorising of both limit switch positions and pedestrian pass door function).



with connection codes

Intelligent: on start-up, indicator to confirm correct power supply and efficient operation of the control unit; automatic fault diagnostics and signalling via the flashing light and confirmation LEDs.

Installation couldn't be simpler: thanks to the system BlueBUS, enabling connection of the control unit and accessories by means of just two wires.

Radio receiver: designed to take SM plug-in receivers.

Discover the complete range of **BiDirectional products** on page 176.

Discover all the benefits of the **Yubii** system on page 170

230V

Control unit for rolling doors



Simplified programming via O-View thanks to compatibility with the Opera system, the automation system can be managed, programmed and controlled even at a distance, with considerable savings in time.

Built-in radio card: compatible with Nice FloR and Smilo systems.

Input programmable as step-by-step or open.

Photo or close input.

Input to connect 8.2 KOhm resistive sensitive edge.

Semi-automatic and automatic operation.

Semi-automatic and automatic operation.

Phototest or rolling door status output.

Possibility of remote connection.

TECHNICAL SPECIFICATIONS

Code	Description	Pc/Pack
MC200	For a 230 Vac motor for rolling doors, with semi-automatic and automatic closure, flashing light output and built-in receiver compatible with FIoR and Smilo transmitters	1

Code	MC200	
Power supply (Vac 50/60 Hz)	120 / 230 ± 10%	
Battery power (Vdc)	-	
Maximum motor power (VA; A)	450 (120V) - 900 (230V); 5	
Max. current 24 V services and phototest (A)	0,055	
Maximum flashing light power (V; W)	120 - 230; 40	
Maximum gate open indicator power CA (V; W)	24V - 1W	
Working time "TL" (s)	5 ÷ 120	
Pause time "TP" (s)	1 ÷ 120	
Case dimensions (mm)	128x112x43 h	

COMMON ACCESSORIES



IT4WIFI

Smart Wi-fi interface to manage gates and garage doors by smartphone.

Pc./Pack 1



IBT4N

Interface for connecting the O-View programming unit.

Pc./Pack 1

BiDi



OPERA



30V

TECHNICAL SPECIFICATIONS

Code Description

DPR0500 Control unit for 230 Vac, 2.2 kW single phase motor, or 400 Vac, 2.2 kW three phase motor

Code DPR0500 **ELECTRICAL DATA** Power supply (Vac 50/60 Hz)* 1~230 / 3~400 Max motor power (kW) 2,2 24 Logic unit power supply (Vdc) < 5 VA Power in standby Pre limit input Programmable External control inputs Wired inputs, all programmable Optical, 8.2 kΩ resistive and 8.2 kΩ pneumatic Sensitive edges Extra output 2 free programmable and potential free contacts (by means of NDA040 module) DC output 24 Vdc 1° Stop input Normally closed contacts **DIMENSIONAL AND GENERAL DATA** 55 Protection level (IP) Working temp. (°C Min/Max) $-20 \div +50$ 210x125x310 h Dimensions (mm) Weight (kg)

COMMON ACCESSORIES

IT4WIFI

phone.

Pc./Pack 1

Smart Wi-fi interface

to manage gates and

garage doors by smart-





IBT4NInterface for connecting the O-View programming unit.

Pc./Pack 1



NDA040For optional potential free outputs.

Pc./Pack 1

D-Pro 500

Control units for motors with mechanical and electronic limit switch



Both automatic and deadman operation.

uitable for all types of motors, single phase without integrated inverter and three-phase, with 2.2 kW maximum power.

Easy programming and 2 diagnostics LEDs.

High performance: with possibility of adding a dedicated module for optional potential free outputs.

Compatible with all types of sensitive edges, including wireless.

Easy to programme: thanks to the O-View programmer with multifunction display for connection through the IBT4N interface (both optional).

Safe: protected by a plastic shell, to avoid any risk of electrical shock.

Radio receiver: dedicated slot for inserting Nice plugin receivers. **Intelligent:** the service warning for maintenance can be programmed according to the number of manoeuvres required.

Discover the complete range of **BiDirectional products** on page 176.

Discover all the benefits of the **Yubii** system on page 170

D-Pro 924

Control unit for motors for sectional doors, 24 V, with encoder or electromechanical limit switch, suitable for Sumo



Compatible with the solar power kit Solemyo.

Compatible with the Opera system; thanks to the multifunction O-View display (mountable in the box), this enables the system to be personalised, modifying the opening and closing positions and decelerations and diversifying the parameters such as force, speed and obstacle sensitivity for each motor.

Practical and safe: new box with 3 built-in buttons in the cover to control the automation. Ample internal space for wiring and accessories. Protective inner cover to guarantee maximum installation safety and prevent accidental damage to the electronics.

User-friendly: the new programming procedure with button and DIP switch and practical removable connectors further simplifies installation.

Compatible with the IBT4N interface: The dedicated slot enables connection of Bus T4 compatible accessories and programming interfaces.



Complete: the inputs and outputs programmable with O-View, new relay outputs and compatibility with all the sensitive edges most popular on the market (resistive and optical) make it ideal for all needs.

Safe and reliable: thanks to obstacle detection throughout door/gate travel, with provision for connection of latest generation resistive sensitive edges.

Savings, respect for the environment, and autonomy: when connected to the buffer battery or Solemyo kit, consumption in standby is reduced to just 0.1 W.

Intelligent: automatic fault diagnostics and signals via flashing light and confirmation leds.

No black out: continues to work even during power failures using optional (PS124) batteries that fit inside the control unit

Discover the complete range of BiDirectional products on page 176.

Discover all the benefits of the Yubii system on page

Code Description Pc/Pack DPR0924 Control unit for 24V motor (suitable for Sumo), with provision for Solemyo and Opera

Code	DPR0924	
Power supply (Vac 50/60 Hz)	230 ± 10%	
Battery power (Vdc)	21 ÷ 28	
Maximum motor power (VA; A)	360 (W); 15	
Maximum accessories power 24 V (A)	0,2	
Maximum flashing light power (V; W)	12; 21	
Pause time "TP" (s)	1 : 250	
Working time "TL" (s) / Pause time "TP" (s)	- / 1 ÷ 1023	
Courtesy light time TCOR (s)	0 : 250	
Pre-flashing time TPRE (s)	0:60	
Anti-crushing device (sensitivity)	min ÷ max	
Case dimensions (mm)	210x125x310 h	

COMMON ACCESSORIES



IT4WIFI

Smart Wi-fi interface to manage gates and garage doors by smartphone (*).

Pc./Pack 1



IBT4N Interface for connecting the O-View programming unit.

Pc./Pack 1



DPCU1 Spare control unit, for DPRO924.

Pc./Pack 1



PS224 24 Vdc buffer batter.

Pc./Pack 1

* Not compatible with the Solemyo kit and PS124

Control unit functions

PROGRAMMABLE FUNCTIONS	MC200	DPR0500	MC800	DPR0924	R0X600	MC824H/MC824L/MC824HR/HK7024	MC424L	WALKY	HOZ124 ROAD	ROBUS 400	ROBUS 600/1000/NAKED/SLIGHT/ROBUS HS	RUN/RUN HS	SPY550	SP165U/SP16UU/SP165UHS SDINICH	SPINNI ISKT	SPINIS	TN2030L/TENKIT	SOON/TN2010L	M-BAR/L-BAR	S-BAR	WIDE
Manual operation		•	•	•	•	•			•	•	•	•	•		•	•		•	•	•	•
Semi-automatic operation	•	•	•	•	•	•	•	•		•	•	•	•	. (•	•	•	•	•	•
Automatic operation	•	•	•	•	•	•	•	•		•	•	•	•			•	•	•	•	•	•
Automatic operation + always close		•	•	•	•	•	П	•	•	•	•	•	•		•	•		•	•	•	•
Condominium operation	•	•	•	•	•	•	•	•	• •	•	•	•	•			•	•	•	•	•	•
Pre-flashing		•	•	•	•	•	•		•	•	•	•	•		•	•		•	•	•	•
Close again 5 s after Photo		•	•	•	•	•	•	•	•	•	•	•	•		•	•		•	•	•	•
Photo during opening, too		•		•	•					•	•	•	•		•	•		•	•	•	•
Gradual departure				•	•	•	•	•	• •	٠			•			•	•	•	•	•	•
Gradual stop				•	•	•	•	•	• •	•			•		•	•	•	•	•	•	•
Flashing even during the Pause																					•
Courtesy light "on" Flashing light			•	•							•	•	•	•	•	•		•	•	•	
Impulsive courtesy light				•																	
Gate open light (CA) with proportional flashing	•		•		•		•	•		•	•	•	•	•	•	•		•	•	•	
Cancel stop during the Step-by Step cycle		•	•	•		•		•	•	•	•	•	•	•	•	•		•	•	•	
Photocell safety when each movement starts			•	•	•	•		•	• •	•	•	•	•	•	•	•	•	•	•	•	
Automatic realignment when power supply returns			L																		
Positioning function			•	•	•	•	•	•	• •	•	•	•	•	• •	• •	•	•	•	•	•	•
Hammering			•			5						_									
Maintaining the pressure on oil-pressure motors			•						_	ш		_				Ш					
Activation of the Phototest	•		_	•	•		•		•	_		4		_ (•		•				
Skip STOP during opening		•	•		_	•	_	•	•	•	•	•	•		•	•		•	•	•	_
Skip STOP during closing		•	•		_	•	_	•	• •	•	•	•	•	•	•	•	•	•	•	•	
CLOSE becomes PEDESTRIAN OPEN			•			•	_		_	_	•	•					_	_			_
Photocells (PHOTO and/or PHOTO1) during opening too	_		H	_	H	•	•	•	•	Н	•	•	•	•	•	•	-	•	•	•	•
Partial remote controlled inversion with PHOTO photocell			H	_	L		_				•	•	•	•	•	•		•	•	•	_
Complete remote controlled inversion with PHOTO photocell	•	•	•	•	•	•	•	•	• •	•	•	•	•	_	•	•	•	•	•	•	•
Exclude limit switch Standard Step-by-Step function: Open-Close-Open			•	•		•		•		_						_		_		•	
Mode 2 Step-by-Step function: Open-Close-Open Mode 2 Step-by-Step function: Open-Pause-Close-Open			·	•	H	-		•		•	•					-		-	•	-	
Mode 3 Step-by-Step function: Open-Pause-Close-Open Mode 3 Step-by-Step function: Open-Stop-Close-Open			H		*5			•	•		•					•			•	•	
Temporary pause (photocell)	Ħ		H	Ť	J	Ť			_	-					-	-	Ė				
Gate open light (CA) becomes "one way" traffic lights			H				-	ł		Ť								Ť	_		•
data apan ngin (arij baaannaa ana way dama ngina																					

PROGRAMMABLE FUNCTIONS

Step-by-Step function Open-Stop-Close-Stop

Radio card incorporated in the control unit

Two way traffic lights

Extension of work time
Pause time with presence detector

1st motor delay during opening
Gate Open light with limit switch

Brake

Stand-by

OUTPUTS/INPUTS	TTX4/TTXB4	TIZN	TT2Z	SMOTT	2 Z	TT1	MC200	DPR0500	MC800	DPR0924	R0X600	MC824H/MC824L/MC824HR/HK7024	MC424L	WALKY	ROAD	ROBUS 400	ROBUS 600/1000/NAKED/SLIGHT/ROBUS HS	NION	STANDA	SI 1330 SEXEED/SEXEEDIS		SPINNI	CBINDLIC	TNOO3OL JENKIT	SOON	TN2010L	M-BAR/L-BAR	S-BAR	WIDE
Motor 1 output							•	•	•	•	•	•	•	•	•	•					•	•	•	•	•	•	•	•	•
Motor 2 output				Ī		П			•			•	•	•					Ť				Ť	•	П	•		Ī	
Flashing light output			П	Т			•	N	•	•	•	•	•	•	•	•	•			•	•	•	•	•	•	•	•	•	•
24 V motor power supply										•		•	•	•	•	•	•	,					•		•	•	•	•	•
230 Vac motor power supply				•		Т	•	•	•		•					•	•	,	Т	T	Т	Т	Т	T	Т				
400 Vac motor power supply								•										Ī				T	T	T					
Wide range power supply (120V>230V)			П			П	•		•		•			П		П		Т	Т	Т	Т	Т	Т	Т	П				
Electric lock output						П			•	•		•	•	•	1	3	*3 *:	3 *	3 *:	3 *:	3	*3	3 *:	3 •	*3	*3	*3	*3	
Suction output						Т		N	4/5	*5		*3		*3	,	3	*3 *:	3 *	3 *:	3 *:	3	*:	3 *:	3	*3	*3	*3	*3	
Phototest output						Т				•	•		*4		•	П		T	Т		•	,	Т	•	П		П		
Gate open output light					Т	Т		N	•	*5	*5	•	•	*3		•			*	3 *:	3	*3	3 *:	3	*3	*3	*3	*3	•
Step-by-step input							*4	5	•	•	•	•	•	•	•	•	•			•	•	•	•	•	•	•	•	•	•
Open input							*4	•	•	•	*4	•	В	*5		•	•	,	•	•	,	•	•	,	•	•	•	•	•
Close input						П		•	•	•	*4	•	В	*5		•	•	, ,	*	5 *	5	*5	5 *	5	•	•	•	•	•
Partial open input						П		5	*5	*5		4/5	В	*5	1	5	*5 *	5 *	5 *	5 *	5	*5	5 *	5	*5	*5	*5	*5	
Stop input							•	•	•	•	•	•	*4	•	•	•	•	,	•	•	•	•	•	•	•	•	•	•	*4
Optical sensor input								•		•												•			•	•	•	•	
Resistive edge input							•	•	•	•	•	•	*4	•	•	•	•	,	•	•	•	•	•	•	•	•	•	•	*4
BlueBUS input									•			•		•		•	•		•	•	,	•	•	,	•	•	•	•	
PHOTO photocell input							•	•	*5	•	•	*5	•	*5	• 3	5	*5 *	5 *	5	*	5	*5	5 *	5 •	*5	*5	*5	*5	•
PHOTO 1 photocell during closing input									*5			*5	•	*5	1	5	*5 *	5 *	5 *	5 *	5				*5	*5	*5	*5	
PHOTO 2 photocell during opening input								5	*5	•		*5	В	*5	1	5	*5 *	5 *	5 *	5 *	5				*5	*5	*5	*5	•
Limit switch input during opening (for 1 motor) FCA 1								•	•		•				•	•	•		•					•			•		•
Limit switch input during closing (for 1 motor) FCC 1								•	•		•				•	•	•		•					•			•		•
Limit switch input during opening (for 2 motors) FCA 2									•																				
Limit switch input during closing (for 2 motors) FCC 2									•																				
Auxiliary input																•	•	•											
Courtesy light output								N	•	*5	*5	4/5		*3	1	3	*3 *:	3 *	3 *	5 *	5	*3	3 *:	3 •	*3	*3	*3	*3	•
Maintenance indicator light									*5	*5	*5	4/5		*3	1	3	*3 *:	3 *	3			*5	3 *:	3	*3	*3	*3	*3	
Single-phase load				•														Т											
Traffic lights								N	*5	*5		*5										*3	3 *:	3	*3	*3	•	*3	•

ADJUSTMENTS

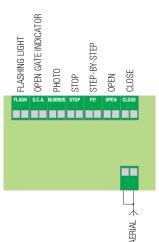
Work time		•			•									•	•								
Pause time	•	•	•	• •	•	•	•	•	•	•	•	•	•	•	•	•	•	•	•	•	•	•	•
Opening delay time				•		*2	•																
Closing delay time				•		*2	•												П				
Electronic adjustment force				*5					•	•	•	•	•	•	• (•	•	•	•	•	•	•	
Positioning force				•															П				
Electromechanical adjustment force			П	•																			
Mechanical adjustment force																			П				
Current sensitivity				•		•	•	•	•	•	•	•	•	•	•	•	•	•	•	•	•	•	•
Speed				•		•	•	•	•	•	•	•	•	•	• (•	•	•	•	•	•	•	•
OPTIONAL ACCESSORIES																							
RADIO card with Nice plug-in														•	•		П		П				
RADIO card with SM plug-in			•	• •		•	•	•		•	•	•	•	•	•	•	•		•	•	•	•	•
Slot card for battery recharger															•		•						
PER expansion card																			П				
PIU expansion card																							
AR electronic adjustment card																							
													_	_									
Pedestrian leaf																							
Pedestrian leaf Man present														•	•								
														•	•								

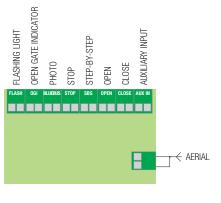
- F with the AR accessory connected R with the PER accessory connected
- A with the AP accessory connected
- N with the NDA040 accessory
- P with the PIU accessory connected
- **B** only an input can be programmed

- *1 addition of the 2nd motor authorised
- *2 not referred to a unit of time but to a distance
- *3 programmable output
- *4 just one programmable input/output
- *5 programmable with O-View

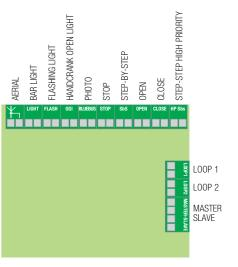
Connections

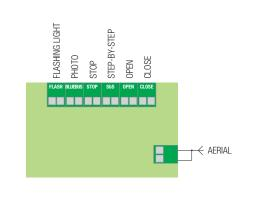
WALKY **HOPP 7124** ROBUS 400/600/1000 **ROAD** FLASHING LIGHT PHOTO TEST PHOTO GND STOP STEP-BY-STEP 24 V OPEN GATE INDICATOR (₹) ⊕ MOTOR FLASHING LIGHT AUXILIARY INPUT STEP-BY-STEP ⊠ MOTOR FLASHING LIGHT ELECTRIC LOCK STEP-BY-STEP FLASHING LIGHT STEP-BY-STEP PH0T0 CLOSE OPEN BLUEBUS PH0T0 STOP STOP 8 7 6 5 4 3 2 1 → AERIAL **RUN/RUN HS** SLIGHT/NAKED SLIDING 400/ROBUS HS



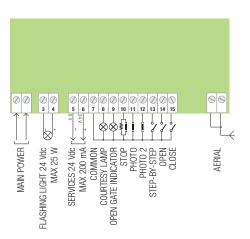


L-BAR/M-BAR S-BAR

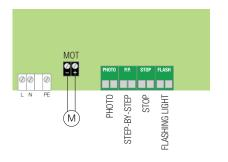


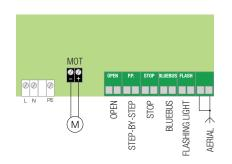


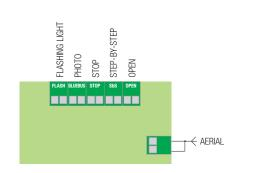
WIDE

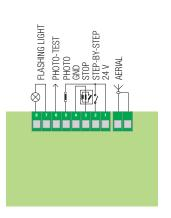


SPYBOX SPYBOXB/SPYBOXHS SPINBUS/SPINBUSKIT SPINKIT

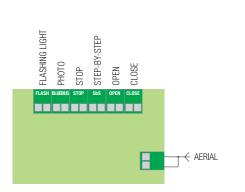


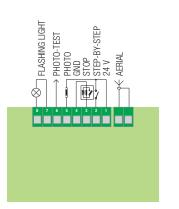


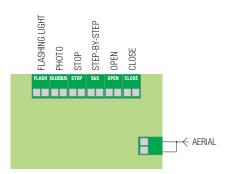




TN2010L TN2030L/TENKIT SOON







-Lamp

MAIN POWER Z

TTX4 TTXB4 TT2N TT2L 0000000 000000 000000 000000 MAIN POWER MAIN POWER MAIN POWER TT2D TT2Z Connections for Dry-contact outputs Connections for 3-wire mechanical motor outputs Connections for 2 independent switch outputs 000000

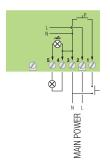
MAIN POWER

Main Power 2

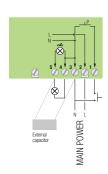
MAIN POWER

TTDMS

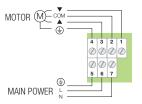
Connections for dimmerable lights



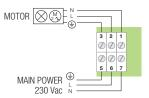
Connections for halogen or incandescent lights



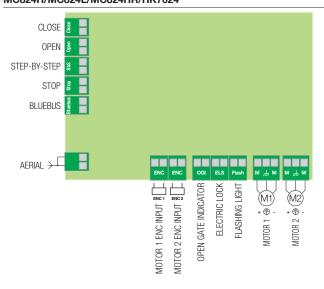
TT1N



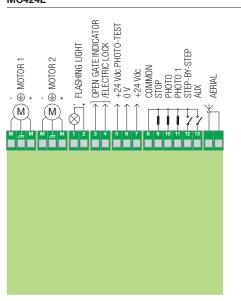
TT1L

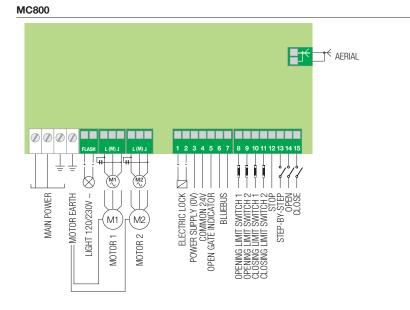


MC824H/MC824L/MC824HR/HK7024

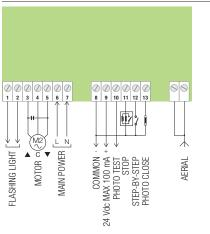


MC424L

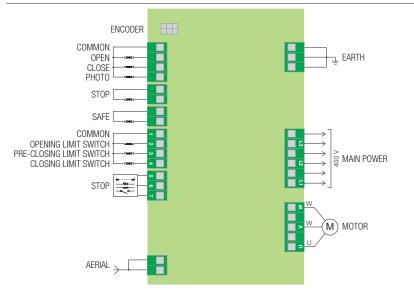




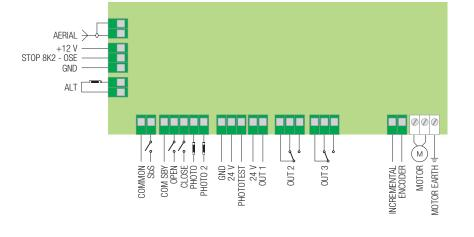




DPRO500



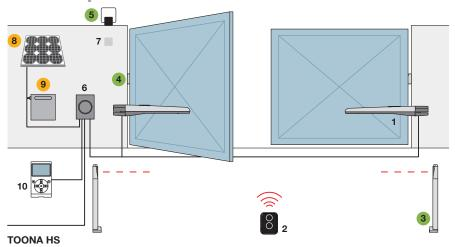
DPRO924



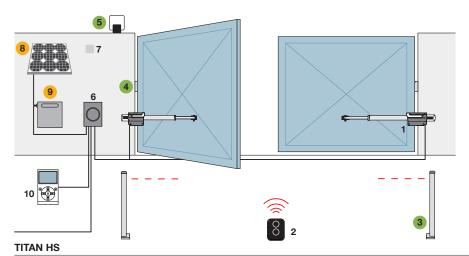
Nice

Installation diagrams

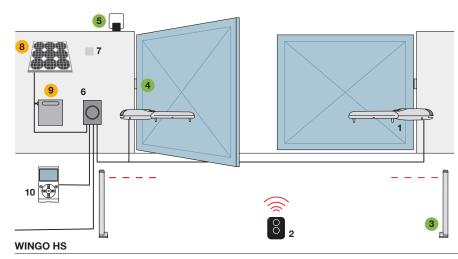
For Hi-Speed motors



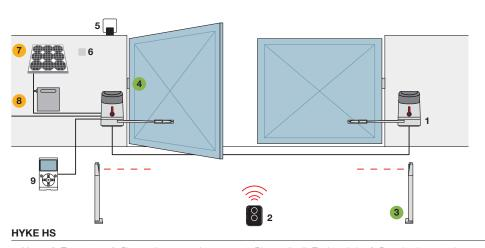
- Motor 2. Transmitter 3. Photocells mounted on posts 4. Photocells 5. Flashing light 6. Control unit 7. Digital or key switch 8. SYP solar panel 9. PSY24 battery box 10. O-View multifunction display
 Accessories also available for the Solemyo Air Net System wireless version
 Solemyo solar power accessories

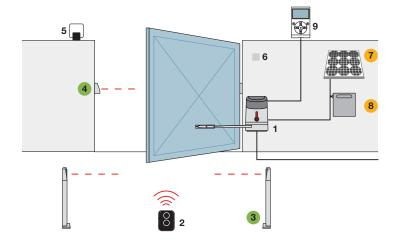


- Motor 2. Transmitter 3. Photocells mounted on posts 4. Photocells 5. Flashing light 6. Control unit 7. Digital or key switch 8. SYP solar panel 9. PSY24 battery box 10. O-View multifunction display
 Accessories also available for the Solemyo Air Net System wireless version
- Solemyo solar power accessories

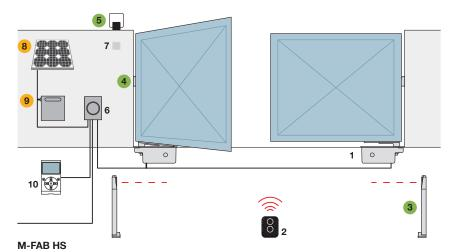


- Motor 2. Transmitter 3. Photocells mounted on posts 4. Photocells 5. Flashing light 6. Control unit 7. Digital or key switch 8. SYP solar panel 9. PSY24 battery box 10. O-View multifunction display
 Accessories also available for the Solemyo Air Net System wireless version
- Solemyo solar power accessories

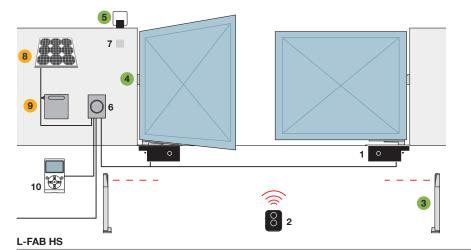




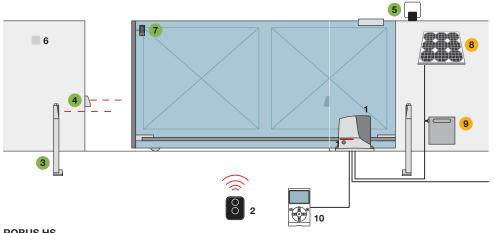
- Motor 2. Transmitter 3. Photocells mounted on posts 4. Photocells 5. Flashing light 6. Digital or key switch
 SYP solar panel 8. PSY24 battery box 9. O-View multifunction display (only for PP7124)
 Accessories also available for the Solemyo Air Net System wireless version
 Solemyo solar power accessories

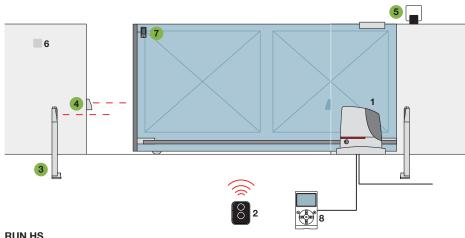


- Motor 2. Transmitter 3. Photocells mounted on posts 4. Photocells 5. Flashing light 6. Control unit 7. Digital or key switch 8. SYP solar panel 9. PSY24 battery box 10. O-View multifunction display
 Accessories also available for the Solemyo Air Net System wireless version
 Solemyo solar power accessories



- Motor 2. Transmitter 3. Photocells mounted on posts 4. Photocells 5. Flashing light 6. Control unit 7. Digital or key switch 8. SYP solar panel 9. PSY24 battery box 10. O-View multifunction display
 Accessories also available for the Solemyo Air Net System wireless version
- Solemyo solar power accessories



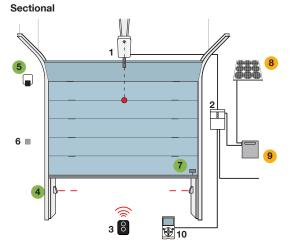


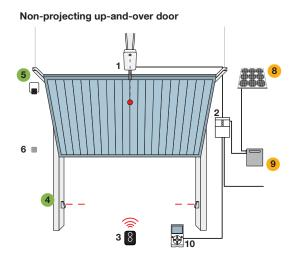
ROBUS HS

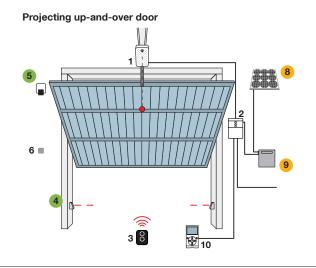
- Motor 2. Transmitter 3. Photocells mounted on posts 4. Photocells 5. Flashing light 6. Key switch 7. Sensitive edges sensor 8. SYP solar panel 9. PSY24 battery box 10. O-View multifunction display
 Accessories also available for the Solemyo Air Net System wireless version
 Solemyo solar power accessories

RUN HS

- 1. Motor 2. Transmitter 3. Photocells mounted on posts 4. Photocells 5. Flashing light 6. Key switch 7. Sensitive edges sensor 8. O-View multifunction display
- Accessories also available for the **Solemyo Air Net System** wireless version



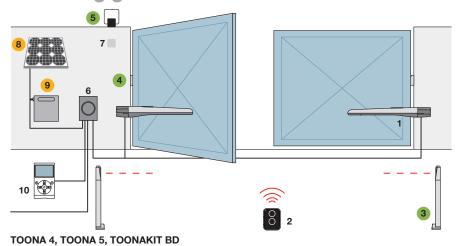




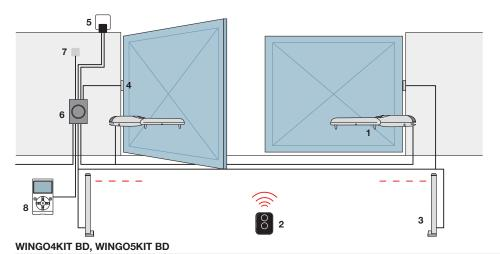
SPYKIT 650 HS BD

- 1. Motor 2. Control unit 3. Transmitter 4. Photocells 5. Flashing light
- 6. Digital or key switches 7. Sensitive edges sensor 8. SYP solar panel 9. PSY24 battery box 10. O-View multifunction display
 Accessories also available for the Solemyo Air Net System wireless version
- Solemyo solar power accessories

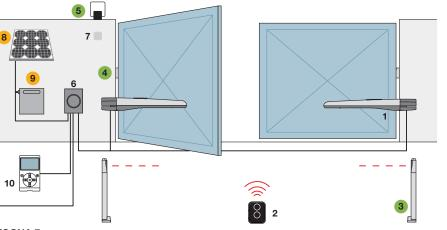
For swing gates



- Motor 2. Transmitter 3. Photocells mounted on posts 4. Photocells 5. Flashing light 6. Control unit 7. Digital or key switch 8. SYP solar panel 9. PSY24 battery box 10. O-View multifunction display
 Accessories also available for the Solemyo Air Net System wireless version
 Solemyo solar power accessories

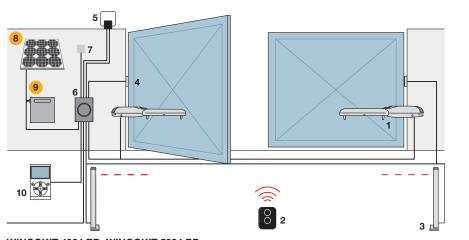


1. Motor 2. Transmitter 3. Photocells mounted on posts 4. Photocells 5. Flashing light 6. Control unit 7. Digital or key switch 8. O-View multifunction display



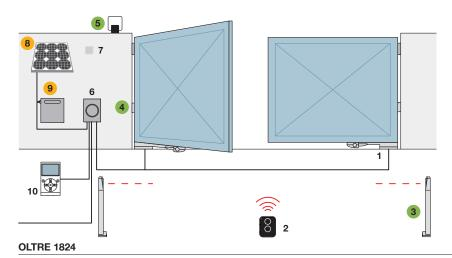
TOONA 7

- Motor 2. Transmitter 3. Photocells mounted on posts 4. Photocells 5. Flashing light 6. Control unit 7. Digital or key switch 8. SYP solar panel 9. PSY24 battery box 10. O-View multifunction display
 Accessories also available for the Solemyo Air Net System wireless version
- Solemyo solar power accessories

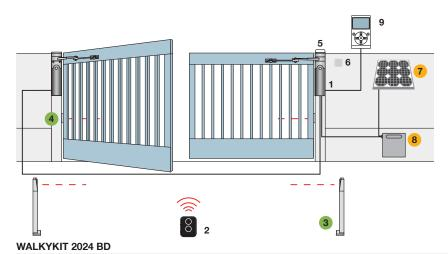


WINGOKIT 4024 BD. WINGOKIT 5024 BD

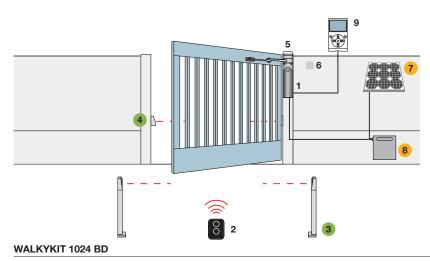
- Motor 2. Transmitter 3. Photocells mounted on posts 4. Photocells 5. Flashing light 6. Control unit 7. Digital or key switch 8. SYP solar panel 9. PSY24 battery box 10. O-View multifunction display
 Solemyo solar power accessories



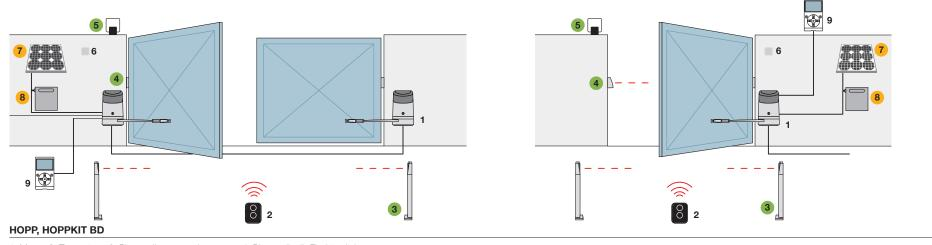
- Motor 2. Transmitter 3. Photocells mounted on posts 4. Photocells 5. Flashing light 6. Control unit 7. Digital or key switch 8. SYP solar panel 9. PSY24 battery box 10. O-View multifunction display
 Accessories also available for the Solemyo Air Net System wireless version
 Solemyo solar power accessories



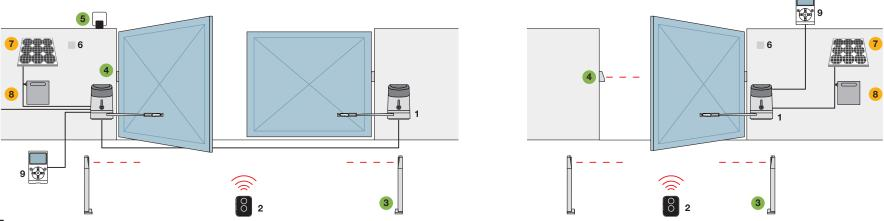
- Motor 2. Transmitter 3. Photocells mounted on posts 4. Photocells 5. Flashing light 6. Digital or key switch 7. SYP solar panel 8. PSY24 battery box 9. O-View multifunction display
 Accessories also available for the Solemyo Air Net System wireless version
 Solemyo solar power accessories



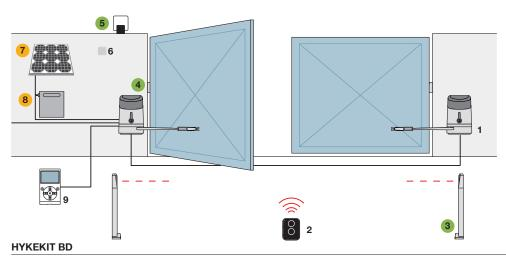
- Motor 2. Transmitter 3. Photocells mounted on posts 4. Photocells 5. Flashing light 6. Digital or key switch 7. SYP solar panel 8. PSY24 battery box 9. O-View multifunction display
 Accessories also available for the Solemyo Air Net System wireless version
 Solemyo solar power accessories



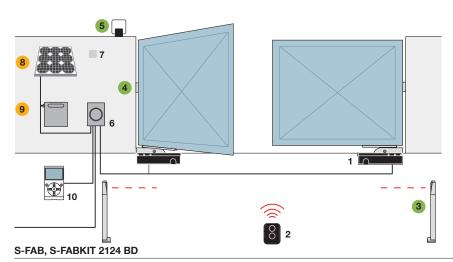
- Motor 2. Transmitter 3. Photocells mounted on posts 4. Photocells 5. Flashing light
 Digital or key switch 7. SYP solar panel 8. PSY24 battery box 9. O-View multifunction display (only for PP7124)
 Accessories also available for the Solemyo Air Net System wireless version
 Solemyo solar power accessories



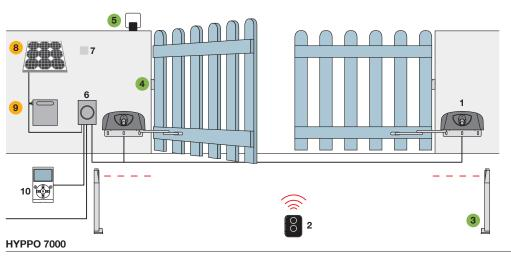
- HYKE
- Motor 2. Transmitter 3. Photocells mounted on posts 4. Photocells 5. Flashing light
 Digital or key switch 7. SYP solar panel 8. PSY24 battery box 9. O-View multifunction display (only for PP7124)
 Accessories also available for the Solemyo Air Net System wireless version
 Solemyo solar power accessories



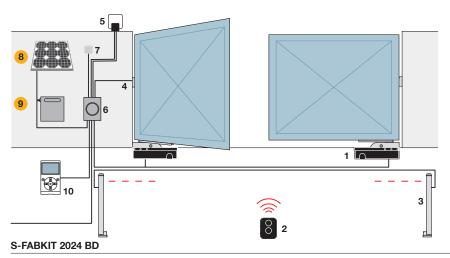
- 1. Motor 2. Transmitter 3. Photocells mounted on posts 4. Photocells 5. Flashing light 6. Digital or key switch 7. SYP solar Notor 2. A Friotocells Thorntee of posts 4. Friotocells 3. Fr



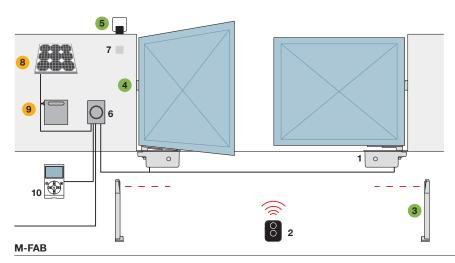
- Motor 2. Transmitter 3. Photocells mounted on posts 4. Photocells 5. Flashing light 6. Control unit 7. Digital or key switch 8. SYP solar panel 9. PSY24 battery box 10. O-View multifunction display
 Accessories also available for the Solemyo Air Net System wireless version
- Solemyo solar power accessories



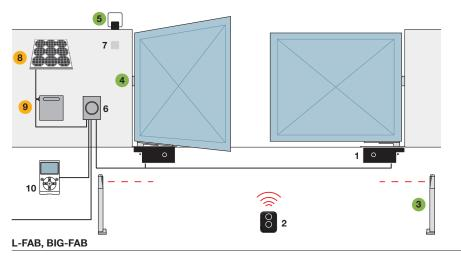
- Motor 2. Transmitter 3. Photocells mounted on posts 4. Photocells 5. Flashing light 6. Control unit 7. Digital or key switch 8. SYP solar panel 9. PSY24 battery box 10. O-View multifunction display
 Accessories also available for the Solemyo Air Net System wireless version
- Solemyo solar power accessories



- Motor 2. Transmitter 3. Photocells mounted on posts 4. Photocells 5. Flashing light 6. Control unit 7. Digital or key switch 8. SYP solar panel 9. PSY24 battery box 10. O-View multifunction display
 Solemyo solar power accessories

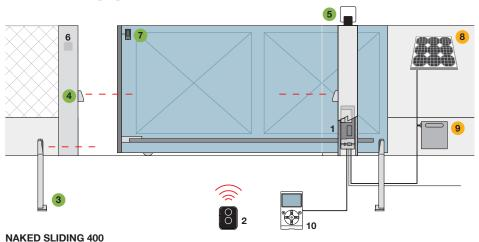


- Motor 2. Transmitter 3. Photocells mounted on posts 4. Photocells 5. Flashing light 6. Control unit 7. Digital or key switch 8. SYP solar panel 9. PSY24 battery box 10. O-View multifunction display
 Accessories also available for the Solemyo Air Net System wireless version
 Solemyo solar power accessories

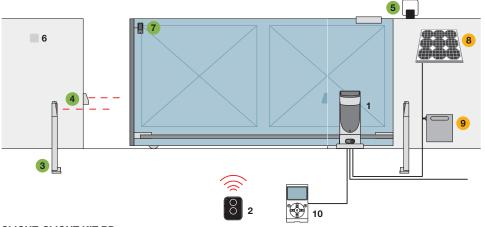


- Motor 2. Transmitter 3. Photocells mounted on posts 4. Photocells 5. Flashing light 6. Control unit 7. Digital or key switch 8. SYP solar panel 9. PSY24 battery box 10. O-View multifunction display
 Accessories also available for the Solemyo Air Net System wireless version
 Solemyo solar power accessories

For sliding gates

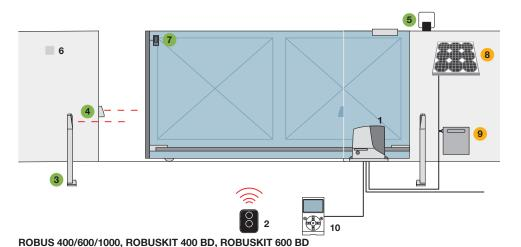


Motor 2. Transmitter 3. Photocells mounted on posts 4. Photocells 5. Flashing light 6. Key switch 7. Sensitive edges sensor 8. SYP solar panel 9. PSY24 battery box 10. O-View multifunction display Accessories also available for the Solemyo Air Net System wireless version Solemyo solar power accessories

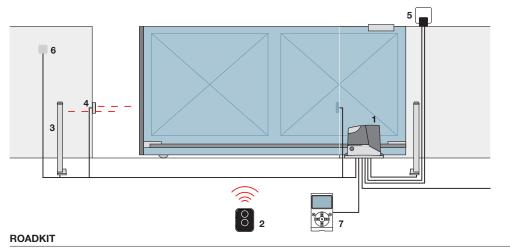


SLIGHT, SLIGHT KIT BD

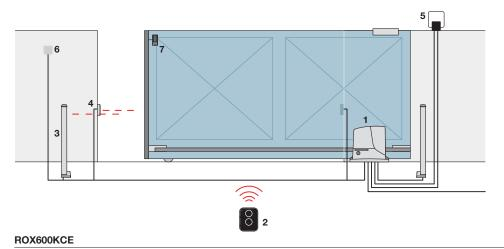
- Motor 2. Transmitter 3. Photocells mounted on posts 4. Photocells 5. Flashing light 6. Key switch 7. Sensitive edges sensor 8. SYP solar panel 9. PSY24 battery box 10. O-View multifunction display
 Accessories also available for the Solemyo Air Net System wireless version
- Solemyo solar power accessories



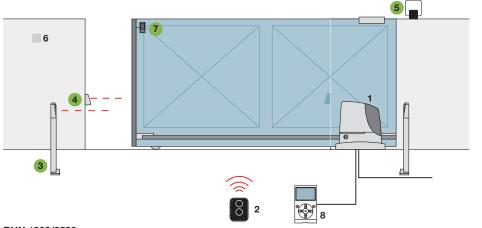
Motor 2. Transmitter 3. Photocells mounted on posts 4. Photocells 5. Flashing light 6. Key switch 7. Sensitive edges sensor 8. SYP solar panel 9. PSY24 battery box 10. O-View multifunction display
 Accessories also available for the Solemyo Air Net System wireless version
 Solemyo solar power accessories



1. Motor 2. Transmitter 3. Photocells mounted on posts 4. Photocells 5. Flashing light 6. Key switch 7. O-View multifunction display

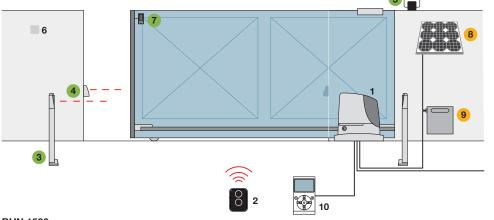


1. Motor 2. Transmitter 3. Photocells mounted on posts 4. Photocells 5. Flashing light 6. Key switch 7. Sensitive edges



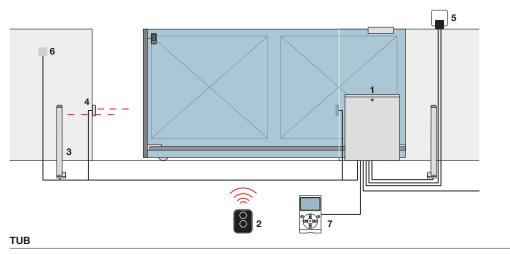
RUN 1800/2500

- Motor 2. Transmitter 3. Photocells mounted on posts 4. Photocells 5. Flashing light 6. Key switch 7. Sensitive edges sensor 8. O-View multifunction display
 Accessories also available for the Solemyo Air Net System wireless version



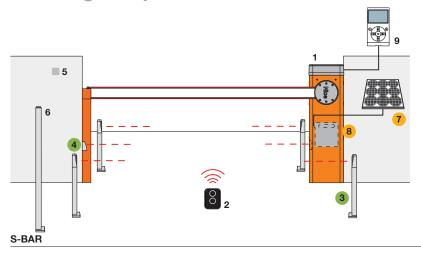
RUN 1500

- Motor 2. Transmitter 3. Photocells mounted on posts 4. Photocells 5. Flashing light 6. Key switch 7. Sensitive edges sensor 8. SYP solar panel 9. PSY24 battery box 10. O-View multifunction display
 Accessories also available for the Solemyo Air Net System wireless version
- Solemyo solar power accessories

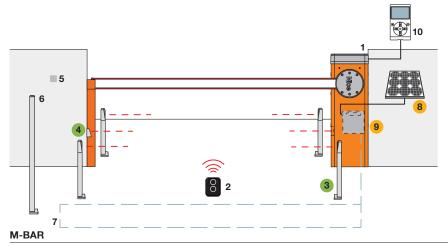


1. Motor 2. Transmitter 3. Photocells mounted on posts 4. Photocells 5. Flashing light 6. Key switch 7. O-View multifunction display

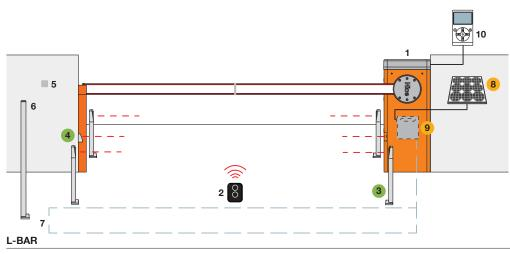
Barrier gate operators



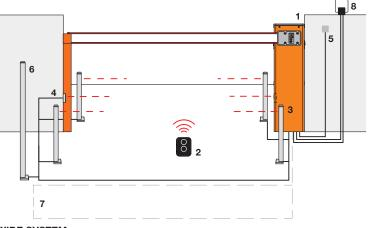
- Motor 2. Transmitter 3. Photocells mounted on posts 4. Photocells 5. Digital or key switches 6. Key-operated selector or digital on post 7. SYP solar panel 8. PSY24 battery box 9. O-View multifunction display
 Accessories also available for the Solemyo Air Net System wireless version
 Solemyo solar power accessories



- Motor 2. Transmitter 3. Photocells mounted on posts 4. Photocells 5. Digital or key switches 6. Key-operated selector or digital on post 7. Loop detector 8. SYP solar panel 9. PSY24 battery box 10. O-View multifunction display
 Accessories also available for the Solemyo Air Net System wireless version
 Solemyo solar power accessories



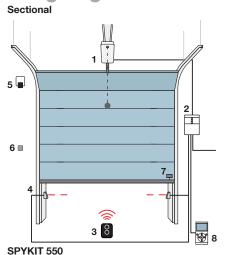
- Motor 2. Transmitter 3. Photocells mounted on posts 4. Photocells 5. Digital or key switches 6. Key-operated selector or digital on post 7. Loop detector 8. SYP solar panel 9. PSY24 battery box 10. O-View multifunction display
 Accessories also available for the Solemyo Air Net System wireless version
- Solemyo solar power accessories



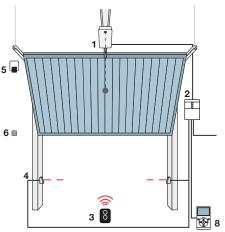
WIDE SYSTEM

1. Motor 2. Transmitter 3. Photocells mounted on posts 4. Photocells 5. Digital or key switches 6. Key-operated selector or digital on post 7. Loop detector 8. Flashing light

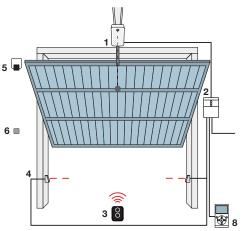
For garage and industrial doors



Non-projecting up-and-over door

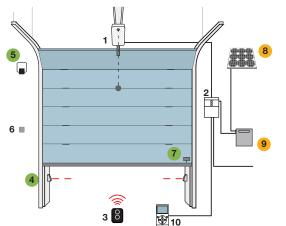


Projecting up-and-over door

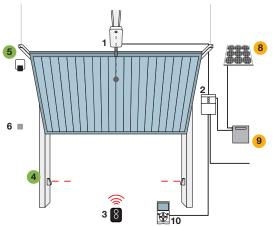


- Motor 2. Control unit 3. Transmitter 4. Photocells 5. Flashing light 6. Digital or key switches
 Sensitive edges sensor 8. O-View multifunction display

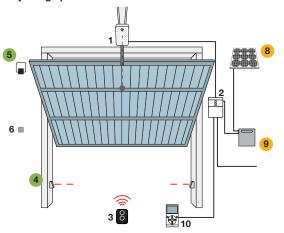
Sectional



Non-projecting up-and-over door



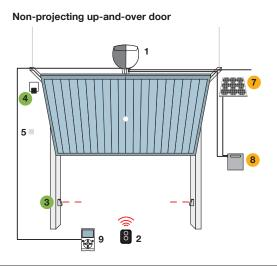
Projecting up-and-over door

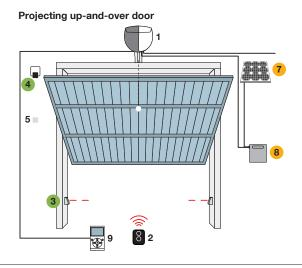


- Motor 2. Control unit 3. Transmitter 4. Photocells 5. Flashing light
 Digital or key switches 7. Sensitive edges sensor 8. SYP solar panel 9. PSY24 battery box 10. O-View multifunction display
 Accessories also available for the Solemyo Air Net System wireless version
 Solemyo solar power accessories

SPYKIT 650/800 BD

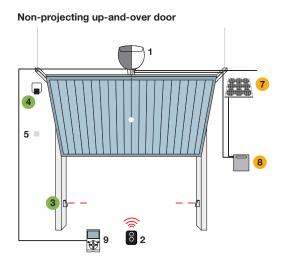
Sectional 14 5 **2 SPINBUS**

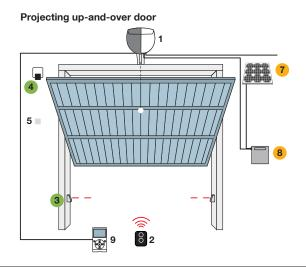




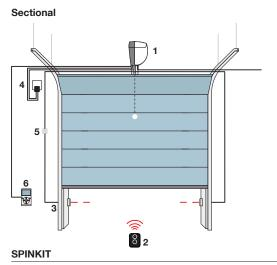
- Motor 2. Transmitter 3. Photocells 4. Flashing light 5. Digital or key switches
 Sensitive edges sensor 7. SYP solar panel 8. PSY24 battery box 9. O-View multifunction display
 Accessories also available for the Solemyo Air Net System wireless version
 Solemyo solar power accessories

Sectional 4 5 SPINBUSKIT 20/22/23 BD

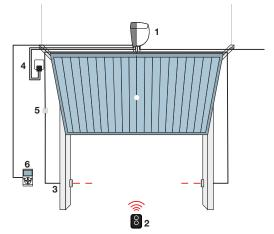




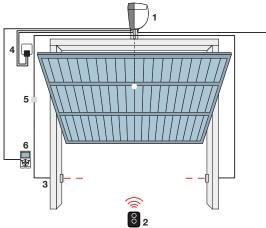
- Motor 2. Transmitter 3. Photocells 4. Flashing light 5. Digital or key switches
 Sensitive edges sensor 7. SYP solar panel 8. PSY24 battery box 9. O-View multifunction display
 Accessories also available for the Solemyo Air Net System wireless version
 Solemyo solar power accessories



Non-projecting up-and-over door

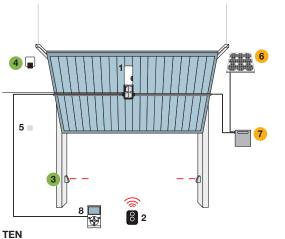


Projecting up-and-over door

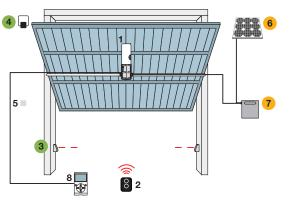


1. Motor 2. Transmitter 3. Photocells 4. Flashing light 5. Digital or key switches 6. O-View multifunction display

Non-projecting up-and-over door

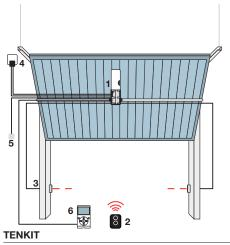


Projecting up-and-over door

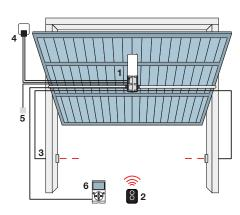


- Motor 2. Transmitter 3. Photocells 4. Flashing light 5. Digital or key switches
 SYP solar panel 7. PSY24 battery box 8. O-View multifunction display
 Accessories also available for the Solemyo Air Net System wireless version
 Solemyo solar power accessories

Non-projecting up-and-over door



Projecting up-and-over door

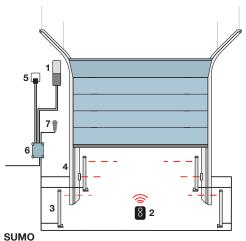


1. Motor 2. Transmitter 3. Photocells 4. Flashing light 5. Digital or key switches 6. O-View multifunction display

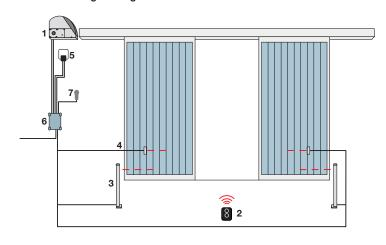
Sectional 5 6 SOON

Motor 2. Transmitter 3. Photocells mounted on posts 4. Photocells 5. Flashing light 6. Digital or key switches 7. Sensitive edges sensor 8. SYP solar panel 9. PSY24 battery box 10. O-View multifunction display
 Accessories also available for the Solemyo Air Net System wireless version Solemyo solar power accessories

Sectional

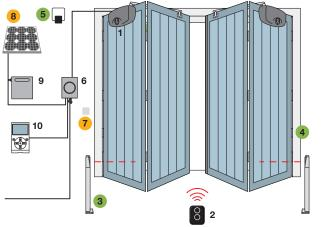


Two-wings sliding doors



1. Motor 2. Transmitter 3. Photocells mounted on posts 4. Photocells 5. Flashing light 6. Control unit 7. Digital or key switches

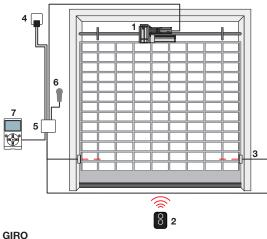
Folding 2-leaf doors



HYPPO 7100

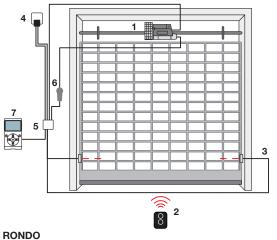
- Motor 2. Transmitter 3. Photocells mounted on posts 4. Photocells
 Flashing light 6. Control unit 7. Digital or key switches 8. SYP solar panel
 PSY24 battery box (only for HY7124) 10. O-View multifunction display
 Accessories also available for the Solemyo Air Net System wireless version
 Solemyo solar power accessories

Balanced rolling doors



1. Motor 2. Transmitter 3. Photocells 4. Flashing light 5. Control unit 6. Digital or key switches 7. O-View multifunction display

Balanced rolling doors



1. Motor 2. Transmitter 3. Photocells 4. Flashing light 5. Control unit 6. Digital or key switches 7. O-View multifunction display

Nice

Compatibility guide for automation systems

Systems for swing gates

Motor	Mooncleve	er control unit	Spare code	Receiver	Transmitter	Photocells	Flashing light
WG4024, WG5024, WG2024, WG3524 SFAB2024 TOO3024, TOO4524	MC424L	Bidi Yubii <mark>Solemyo</mark> Opera 24V	MCA2			EPS, EPM, EPL, F210, FT210, EPMOR, MOF, BF, FK, FE, FI	ELDC, EL24, ML24, ML24T, LUCY24
TO4024, TO5024, TO7024, TO5024I HY7024, HY7124 SFAB2124 TO6024HS, TO5024HS MFAB3024HS, MFAB3024 WG3524HS LFAB4024, LFAB4024HS BFAB5024 TTN3724HS, TTN6024HS	MC824H	Bidi <mark>Yubii </mark> SOLEMYO OPERA 24V	MCA1	OXI, OXIBD, OXILR	ERA INTI, ERA ONE, ERA ONE BD, ERA ONE LR, ERA FLOR, NICEWAY, FLOR-S, FLOR-M, FLO, ONE, SMILO, VERY VR, VERY VE	EPSB, EPMB, EPLB, F210B, EPMOW,	ELDC, WLT, ELB, MLB, MLBT
TO5624I TTN3724RHS, TTN6024RHS	MC824HR	Bidi Yubii OPERA BLUEBUS 24V	мса3			MOFB	
OLTRE1824	MC824L	SOLEMYO OPERA BLUEBUS 24V	MCA4				
TO4005, TO4006, TO4015, TO4605, TO5015, TO5016, TO5605, HY7100, HY7005, WG4000, WG5000, MFAB3000, MFAB3000L, LFAB4000, TOO3000, TOO4500	MC800	Bidi Yubii OPERA BLUEBUS 230V	MCA5				ELAC, EL, ML, MLT, LUCY

Motor with articulated arm	Built-in cor	ntrol unit / Spare code	Receiver	Transmitter	Photocells	Flashing light
PP7024	POA1	24V		EP FK	EPS, EPM, EPL, EPMOR, MOF, BF, FK, FE, FI	ELDC, EL24, ML24, ML24T, LUCY24
WL1024C	WLA1	Bidi Yubii SOLEMYO OPERA BLUEBUS 24V	OXI, OXIBD, OXILR	ERA INTI, ERA ONE, ERA ONE BD, ERA ONE LR, ERA FLOR, NICEWAY,		
HO7124, PP7124	POA3	Bidi Yubii SOLEMYO OPERA BLUEBUS 24V	, ,	FLOR-S, FLOR-M, FLO, ONE, SMILO, VERY VR, VERY VE	EPSB, EPMB, EPLB,	ELDC, WLT, ELB,
HK7024	HKA2	Bidi Yubii SOLEMYO OPERA BLUEBUS 24V		SWILO, VERT VR, VERT VE	F210B, EPMOW, MOFB	MLB, MLBT
HK7024HS	HKA2	Bidi Yubii SOLEMYO OPERA BLUEBUS 24V				

Code included in the Gate&Door catalogue 2019-2020

Code not included in the catalogue

Systems for sliding gates

Motor	Built-in co	ntrol unit / Spare code	Receiver	Transmitter	Photocells	Flashing light
RO300	ROA34	230V	OXI, OXIBD, OXILR	ERA INTI, ERA ONE, ERA ONE BD, ERA ONE LR, ERA FLOR, NICEWAY, FLOR-S, FLOR-M, FLO, ONE, SMILO, VERY VR, VERY VE		ELAC, ML, MLT, LUCY, LL
RO1000, RO1020	ROA3	230V		EDA INTL EDA ONE EDA ELOD		LOO I, LL
RO1010	ROA4	230V	FLOXIR, FLOXI2R*	ERA INTI, ERA ONE, ERA FLOR, NICEWAY, FLOR-S, FLOR-M, ONE,		
RO1124	ROA2	24V		VERY VR	EDG EDM EDI	ELDC, EL24, ML24, ML24T
RO500, RO1070, TH1500	ROA37	230V	Built-in*	ERA INTI, ERA ONE, ERA FLOR, NICEWAY, FLOR-S, FLOR-M, FLO, ONE, SMILO, ERGO, PLANO, VERY VR	EPS, EPM, EPL, F210, FT210, MOF, BF, FK, FE, FI	ELAC, ML, MLT,
TH1551	THA5	230V	FLOXIR, FLOXI2R*	ERA INTI, ERA ONE, ERA FLOR, NICEWAY, FLOR-S, FLOR-M, ONE, VERY VR		LUCY, LL
TH2251	THA6	230V	FLOXIR, FLOXI2R*			
ROX600	ROA40	230V OPERA	Built-in*	ERA INTI, ERA ONE, ERA FLOR,		ELAC
RD400	RBA4	24V	Built-in*	NICEWAY, FLOR-S, FLOR-M, FLO, ONE, SMILO, VERY VR, VERY VE		ELDC
RB350	RBA2	BLUEBUS 24V				
NKSL400	NKA3	Bidi Yubii SOLEMYO OPERA BLUEBUS 24V				
SLH400	111010	0.111				
RB400						
RB600	RBA3	Bidi Yubii SOLEMYO OPERA BLUEBUS 24V				
RB1000 RUN1500					EPSB, EPMB, EPLB, F210B, FT210B, EPMOW, MOFB	ELDC, ELB, WLT, MLB, MLBT
RUN1800			-	ERA INTI, ERA ONE, ERA ONE BD,		
RUN2500	RUA1	Bidi Yubii OPERA BLUEBUS 230V	OXI, OXIBD, OXILR	ERA ONE LR, ERA FLOR, NICEWAY, FLOR-S, FLOR-M, FLO, ONE,		
RUN2500I	RUA2 + RUA3	Bidi Yubii OPERA BLUEBUS 230V	-	SMILO, VERY VR, VERY VE		
RB250HS, RB500HS	RBA3/HS	Bidi Yubii SOLEMYO OPERA BLUEBUS 24V				
RUN400HS, RUN1200HS	RUA6	Bidi Yubii OPERA BLUEBUS 24V				
TUB4000	DPRO500	Bidi Yubii OPERA 400V	_		EPS, EPM, EPL, F210, FT210,EPMOR, MOF, BF, FK, FE, FI	ELAC, EL, ML, MLT,
TUB3500	MINDY A50	0	FLOXIR, FLOXI2R*	ERA INTI, ERA ONE, ERA FLOR, NICEWAY, FLOR-S, FLOR-M, ONE, VERY VR	EPS, EPM, EPL, F210, FT210, MOF,	LUCY
			FLOXI	FLO, VERY VE	BF, FK, FE, FI	

 $^{^{\}ast}$ Radio receiver incompatible with Opera system

Nice

Systems for garage doors and rolling doors

	Motor	Built-in cont	rol unit / Spare code	Receiver	Transmitter	Photocells	Flashing light
	SP6000	SPA40	24V	OXI, OXIBD, OXILR	ERA INTI, ERA ONE, ERA ONE BD, ERA ONE LR, ERA FLOR, NICEWAY, FLOR-S, FLOR-M, FLO, ONE, SMILO, VERY VR, VERY VE		
	SP6065	SPA20	24V	FLOXI2R*, FLOXIR	ERA INTI, ERA ONE, ERA FLOR, NICEWAY, FLOR-S, FLOR-M, ONE, VERY VR		
				FLOXI	FLO, VERY VE		ELDC, EL24, ML24,
	SP6100	SPA30	24V	FLOXI2R*, FLOXIR	ERA INTI, ERA ONE, ERA FLOR, NICEWAY, FLOR-S, FLOR-M, ONE, VERY VR	EPS, EPM, EPL, F210, FT210, EPMOR,	ML24T
				FLOXI	FLO, VERY VE	MOF, BF, FK, FE, FI	
	CR2124	ROA2	24V	FLOXI2R*, FLOXIR	ERA INTI, ERA ONE, ERA FLOR, NICEWAY, FLOR-S, FLOR-M, ONE, VERY VR		
				FLOXI	FLO, VERY VE		
ပွ	SN6011	SNA1	SOLEMYO OPERA 24V	Built-in*	ERA INTI, ERA ONE, ERA FLOR, NICEWAY, FLOR-S, FLOR-M, FLO, ONE, SMILO, VERY VR, VERY VE		
doors	SN6021	SNA20	Bidi Yubii Solemyo Opera Bluebus 24V				FLDO WIT FLD
		SNA3	Bidi Yubii SOLEMYO OPERA BLUEBUS 24V			EPSB, EPMB, EPLB, F210B, FT210B,	ELDC, WLT, ELB, MLB, MLBT, LUCYB
Sectional	SN6041, SPIN40	SNA4	Bidi Yubii SOLEMYO OPERA BLUEBUS 24V	OXI, OXIBD, OXILR	ERA INTI, ERA ONE, ERA ONE BD, ERA ONE LR, ERA FLOR, NICEWAY, FLOR-S, FLOR-M, FLO, ONE,	EPMOW, MOFB	
Se	SO2000	SOA2	Bidi Yubii SOLEMYO OPERA BLUEBUS 24V		SMILO, VERY VR, VERY VE		
	SU2000, SU2000V, SU2000VV, SU2010	DPRO924	Bidi Yubii SOLEMYO OPERA BLUEBUS 24V	-		EPS, EPM, EPL,	ELDC, EL24, ML24, ML24T
	SHEL75KCE, SHEL50KCE, SHEL60KCE	OGA0	24V	Built-in*	ERA INTI, ERA ONE, ERA FLOR, NICEWAY, FLOR-S, FLOR-M, FLO, ONE, SMILO, VERY VR, VERY VE	F210, FT210, EPMOR, MOF, BF, FK, FE, FI	-
	SPY650BDKCE, SPY800BDKCE	SPYBOX B	Bidi Yubii SOLEMYO OPERA BLUEBUS 24V	OXI, OXIBD, OXILR + Built-in*	ERA INTI, ERA ONE, ERA ONE BD, ERA ONE LR, ERA FLOR, NICEWAY, FLOR-S, FLOR-M, FLO, ONE, SMILO, VERY VR, VERY VE	EPSB, EPMB, EPLB, F210B, FT210B, EPMOW, MOFB	ELDC, WLT, ELB, MLB, MLBT, LUCYB
	SPY650HSBDKCE	SPYBOXHS	Bidi Yubii SOLEMYO OPERA BLUEBUS 24V	OXI, OXIBD, OXILR + Built-in*	ERA INTI, ERA ONE, ERA ONE BD, ERA ONE LR, ERA FLOR, NICEWAY, FLOR-S, FLOR-M, FLO, ONE, SMILO, VERY VR, VERY VE	EPSB, EPMB, EPLB, F210B, FT210B, EPMOW, MOFB	ELDC, WLT, ELB, MLB, MLBT, LUCYB
	SPY550KCE	SPYBOX	OPERA 24V	Built-in*	ERA INTI, ERA ONE, ERA FLOR, NICEWAY, FLOR-S, FLOR-M, ONE, VERY VR	EPS, EPM, EPL, F210, FT210, EPMOR, MOF, BF, FK	ELDC, WLT, EL24, ML24, ML24T, LUCY24
doors	OT21, OT21FC	OTA1	24V	FLOXI2R*, FLOXIR	ERA INTI, ERA ONE, ERA FLOR, NICEWAY, FLOR-S, FLOR-M, ONE, VERY VR	EPS, EPM, EPL, F210, FT210, EPMOR,	ELAC, EL, ML, MLT, LUCY
ô				FLOXI	FLO, VERY VE	MOF, BF, FK	2001
Up-and-over	TN2010L, TN2010	TNA2	Bidi Yubii SOLEMYO OPERA BLUEBUS 24V	OXI, OXIBD, OXILR	ERA INTI, ERA ONE, ERA ONE BD, ERA ONE LR, ERA FLOR, NICEWAY, FLOR-S, FLOR-M, FLO, ONE, SMILO, VERY VR, VERY VE	EPSB, EPMB, EPLB- F210B, FT210B, EPMOW, MOFB	ELDC, WLT, ELB,
Up-a	TN2030L, TN2030, TNLKCE, TNKCE	TNA1	SOLEMYO OPERA 24V	Built-in*	ERA INTI, ERA ONE, ERA FLOR, NICEWAY, FLOR-S, FLOR-M, FLO, ONE, SMILO, VERY VR, VERY VE	EPS, EPM, EPL, F210, FT210, EPMOR, MOF, BF, FK, FE, FI	MLB, MLBT
Rolling	GR170, GR170E01, GR170R, GR170RE01, GR340E01	MC200	OPERA 230V	- Built-in*	ERA INTI, ERA ONE, ERA FLOR, NICEWAY, FLOR-S,	EPS, EPM, EPL, F210, FT210, EPMOR,	ELAC, EL, ML, MLT,
Roll	RN2010, RN2020, RN2030, RN2040	NICZUU	OPERA 24V	Dullt-III	FLOR-M, FLO, ONE, SMILO, VERY VR, VERY VE	MOF, BF, FK, FE, FI	LUCY

^{*} Radio receiver incompatible with Opera system

Barrier gate operator systems

Motor	Built-in co	ntrol unit / Spare code	Receiver	Transmitter	Photocells	Flashing light
WIL	WA20	24V			EPS, EPM, EPL,	
WIDE	WIA20	24V			F210, FT210,EPMOR	ELDC, EL24, ML24, ML24T
SIGNO (all models)	SIA20	24V	OXI, OXIBD,	ERA INTI, ERA ONE, ERA ONE BD, ERA ONE LR,	MOF, BF, FK, FE, FI	
XBAR	XBA2	24V	OXILR	ERA FLOR, NICEWAY, FLOR-S, FLOR-M, FLO, ONE, SMILO, VERY VR, VERY VE	EPSB, EPMB,	
S4BAR	XBA20	Bidi Yubii SOLEMYO OPERA BLUEBUS 24V		ONE, OMIEO, VEHT VII, VEHT VE	EPLB- F210B,	ELDC, WLT, ELB,
MBAR	BCU1	Bidi Yubii SOLEMYO OPERA BLUEBUS 24V			FT210B,EPMOW, MOFB	MLB, MLBT
L9BAR	ВСОТ	BIUI TUUII SULEMIU UFENA BLUEBUS 244			WOLD	

WIL barriers produced before 2008 have MOLEX radio plug

Systems for gates and garage doors with Mindy control units

Control unit	Spare code	Motor	Receiver	Transmitter	Photocells	Flashing light
A01	139-B.8001	GR170, GR340, RN2030, RN2040,		ERA INTI, ERA ONE, ERA FLOR, NICEWAY,		
A02	200-A.8001	RN2010, RN2020	Built-in*	FLOR-S, FLOR-M,FLO, ONE, SMILO, ERGO, PLANO, VERY VR, VERY VE		ELAC, EL, ML, MLT, LUCY
A0, A1, A1B	-	OT20, RO1030				
АЗ,	A3BA + A3GO	TO4005, TO4006, TO4015, TO4605,				
A3F,	A3FBA + A3GO	TO5015, TO5016, TO5605, HY7100,	FLOXI2R*, FLOXIR	ERA INTI, ERA ONE, ERA FLOR, NICEWAY,		
A6,	SPSB059DE	HY7005, WG4000, WG5000,	FLOXIZA", FLOXIA	FLOR-S, FLOR-M, ONE, VERY VR		
A6F,	SPSB059DEF	MFAB3000, MFAB3000L, LFAB4000,			EDO EDM EDI	
A700F	SPSB059DF	TOO3000, TOO4500				
A400	102-A.8001	WG4000			EPS, EPM, EPL, F210, FT210,	ELAC, EL, ML, MLT, LUCY
A100F	129-A.8001	OT20, RO1030			FPMOR MOE BE	LOCI
A60	SPSB138D	TO4005, TO4006, TO4015, TO4605, TO5015, TO5016, TO5605, HY7100, HY7005, WG4000, WG5000, MFAB3000, MFAB3000L, LFAB4000, TOO3000, TOO4500	OXI, OXIBD, OXILR, SMXI*, SMXIS*	LR, SMXI*, ERA FLOR, NICEWAY, FLOR-S, FLOR-M, FLO,	FK, FE, FI	
A500	096-B.8001					
A824 24V	SP081-B	MB4024, MB5024, HY7024, HY7124, MFAB3024	FLOXI2R*, FLOXIR	ERA INTI, ERA ONE, ERA FLOR, NICEWAY, FLOR-S, FLOR-M, FLO, ONE, VERY VR,		ELDC, EL24, ML24,
A824T 24V		TO4024, TO5024, TO7024	I LOXIZIT, I LOXIII	VERY VE		ML24T, LUCY24
A924 24V	SB105B	SU2000, SU2000V, SU2000VV, SU2010	1			

^{*} Radio receiver incompatible with Opera system

Alphabetical index

Code	Product line	Page
ABF	Tuned directional aerial, for mounting on bracket	188
ACNPS01	DIN module for NicePass access control	206
ALA1	Battery charger power supply unit	196
BCU1	Spare control unit for M-Bar and L-Bar	121
BFAB5024	Big-Fab, Motor for swing gates, underground installation, with leaves up to 5 m, with mechanical limit switch on closing	87
BFABBOX	Fab accessory, Foundation box with cataphoresis paint finish	87
BFABBOXI	Fab accessory, Stainless steel foundation box	87
BM1000	Additional memory card (255 codes memory)	223
BMA1	L-Fab and Big-Fab accessory, Accessory for opening up to 360°	31
BMA2	L-Fab and Big-Fab accessory, Adapters for the installation of two motors	85
ВМА3	Lever-type key unlock system	31
CABLA01	Cable for connecting 0-Box to the computer	196
CABLA02	Optical reader for programming transmitters Bio and FloR	196
CABLA03	Cable for cloning transmitters in the series Very	196
CABLA04	Cable for cloning transmitters in the series FloR	196
CABLA05	Cable for programming tubular motors, equipped with port TTBUS	196
CABLA06	Cable for programming receivers universal in the series SMX and OX	190
CABLA07	Cable for cloning transmitters in the series Ergo and Plano	196
CABLA09	Cable for cloning transmitters in the series Era-Flor	196
СВ	Mechanical sensitive edges - protective rubber pad	233
CHEU	Neutral key for EKSEU, EKSIEU	222
CHS	Neutral key for EKS, EKSI	222
СМ-В	Mechanical sensitive edges, length 1.5 m	105
CMA 1,5MT	Mechanical sensitive edges, length 1.7 m	233

Code	Product line	Page
CMA 1,7MT	Mechanical sensitive edges, length 2 m	233
CMA 2,5MT	Pawl with two metal release keys	233
CMA 2MT	Mechanical sensitive edges, length 2.5 m	233
CMBK4	Kit for installing a low mechanical edge, with aluminium profiles measuring 4 m (to use together with CB)	233
СМВК6	Kit for installing a low mechanical edge, with aluminium profiles measuring 6 m (to use together with CB)	233
CORE	Nice Wi-Fi-Radio Gateway	172
CRA1	Mechanical accessory, shaft with 18-tooth pinion	159
CRA2	Mechanical accessory, joint for chain	159
CRA3	Mechanical accessory, 1/2" chain, 1 m pack, plus joint for chain	159
CRA4	Mechanical accessory, 1/2" chain, 5 m pack, plus joint for chain	159
CRA5	Mechanical accessory, tensioner drive with brackets	159
CRA6	Mechanical accessory, 36-tooth pinion	159
CRA7	Mechanical accessory, 18-tooth pinion	159
CRA8	Mechanical accessory, wall-fixing bracket	159
CRA9	Mechanical accessory, adapter for shafts	157
DBM10	Complete kit for electrical connection of sensitive edges, for gates up to 10 m	232
DBM5	Complete kit for electrical connection of sensitive edges, for gates up to 5 m	232
DBM7,5	Complete kit for electrical connection of sensitive edges, for gates up to 7.5 m	232
DPCU1	Spare control unit for DPR0924	247
DPR0500	Control unit for 230 Vac, 2.2 kW single phase motor, or 400 Vac, 2.2 kW three phase motor	246
DPR0924	Control unit for 24V motor (suitable for Sumo), with provision for Solemyo and Opera	247
EDS	Era Keypad, digital selector 12 keys to be combined with the MORX decoder	220
EDSB	Era Keypad, 12 key digital selectors with nice BlueBUS technology, burglar-resistant metal body	220
EDSI	Era Keypad, 12 key digital selectors with nice BlueBUS technology, for recessed mounting burglar-resistant metal body	220

Alphabetical index

Code	Product line	Page
FTA1	7 Ah battery kit for FT210/FT210B transmitters, for intensive use	234
FTA2	2 Ah battery kit for FT210/FT210B transmitters	234
GR170	Giro, Irreversible gear motor, with brake and release device, lifting force up to 170 kg	165
GR170E01	Giro, Irreversible gear motor, with brake and release device, lifting force up to 170 kg, power supply cable included	165
GR170R	Giro, Reversible gear motor, without brake, lifting force up to 170 kg	165
GR170RE01	Giro, Reversible gear motor, without brake, lifting force up to 170 kg, power supply cable included	165
GR340E01	Giro, Irreversible gear motor, bi-motor with brake and release device, lifting force up to 340 kg, power supply cable included	165
GRA01	Giro accessory, second motor for GR170 complete with accessories for simultaneous release	165
GRA02	Giro accessory, adapter for 48 mm diameter shafts	165
GRA03	Giro accessory, adapter for 240 mm diameter pinion	165
HK7024	Hyke, Motor for swing gates up to 3.5 m, with articulated arm and control unit	71
HK7024HS	Hyke HS, Hi-Speed motor for swing gates up to 3 m, with magnetic encoder, complete with articulated arm and control unit	27
HK7224	Hyke, Motor for swing gates up to 3.5 m, with articulated arm	71
HK7224HS	Hyke HS, Hi-Speed motor for swing gates up to 3 m, with articulated arm, without built-in control unit	27
HKA2	Hyke HS accessory, Spare control unit for HK7024HS	27
H07124	Hopp, Motor for swing gates up to 2.4 m, with articulated arm and control unit	67
H07224	Hopp, Motor for swing gates up to 2.4 m, with articulated arm, without control unit	67
НОРРВДКСЕ	Hopp, Kit for swing gates with a leaf length of up to 2.4 m, surface mounted, bidirectional. Contains: 1 x H07124 + H07224, 2 x 0N3EBD, 1 x 0XIBD, 1 x EPMB, 1 x ELDC	69
HSB1	Trasponder badge for proximity reader	223
HY7005	Hyppo, Motor for swing gates up to 3 m, articulated shear-proof arm, with limit switch on opening and closing	75
HY7024	Hyppo, Motor for swing gates up to 3 m, with magnetic encoder, with shear-proof articulated arm	75
HY7100	Hyppo, Motor for folding 2-leaf doors, 230 Vac, with telescopic arm and limit switch on opening and closing	161
HY7124	Hyppo, Motor for folding 2-leaf doors, with telescopic arm and limit switch on opening and closing, with magnetic encoder	161
HYA11	Hyppo, Unlock from inside with a 6 m cord	161

Code	Product line	Page
HYA12	Hyppo, Longer articulated arm	75
HYKEBDKCE	Hyke, Kit for swing gates with a leaf length of up to 3.5 m, with articulated arm, surface mounted, bidirectional. Contains: 1 x HK7024 + HK7224, 2 x ON3EBD, 1 x OXIBD, 1 x EPMB, 1 x ELDC, 1 x TS	73
IB	Interface for connecting BlueBUS photocells up to control units which have not been manufactured for this purpose	215
IBT4N	Interface for connecting the O-View programming unit	21
IBW	Interface between PHW/LLW and control units with BlueBUS system	217
INB	Communication interface between Bticino Bus (SCS) and Nice Bus (TTBus and BusT4)	195
INTI1	Era Inti transmitters,1 channel, 433.92 MHz, black	180
INTI1B	Era Inti transmitters,1 channel, 433.92 MHz, blue	180
INTI1G	Era Inti transmitters,1 channel, 433.92 MHz, green	180
INTI1L	Era Inti transmitters,1 channel, 433.92 MHz, liliac	180
INTI1R	Era Inti transmitters,1 channel, 433.92 MHz, red	180
INTI1Y	Era Inti transmitters,1 channel, 433.92 MHz, yellow	180
INTI2	Era Inti transmitters, 2 channels, 433.92 MHz, black	180
INTI2B	Era Inti transmitters, 2 channels, 433.92 MHz, blue	180
INTI2G	Era Inti transmitters, 2 channels, 433.92 MHz, green	180
INTI2L	Era Inti transmitters, 2 channels, 433.92 MHz, Iiliac	180
INTI2R	Era Inti transmitters, 2 channels, 433.92 MHz, red	180
INTI2Y	Era Inti transmitters, 2 channels, 433.92 MHz, yellow	180
INTIKIT	Era Inti, Kit composed by three 2-channel transmitters Era Inti (red, green, blue) and one receiver OX2	180
IRW	Wireless relay interface for sensitive edges	231
IT4WIFI	Kit containing: 1 Wi-Fi interface, 1 RJ-11 phone cable, 1 IBT4N adapter	174
KA1	6 m cable release kit for KIO	236
KI1	Outside release kit with metal pull-cord and lock and key	37
KIO	Key-operated selector switch for low voltage contacts with release mechanism for metal cord	27

software included

Alphabetical index

Code	Product line	Page
NSFS	BlueForce SMART instrument for measuring the impact force compliant with EN12445, with USB interface and software included	232
0B0X2	Connection interface complete with software "O-Box Software Suite", with USB connection cable supplied	189
0B0X2B	Connection interface complete with software "O-Box Software Suite", with USB connection cable and integrated Bluetooth module	189
OLTRE1824	Oltre, invisible motor for swing gates weighing up to 100 kg and with a leaf length of up to 1.8 m, with release lever	61
ON1CE	Era One transmitter, 1 channel, 433.92 MHz, with sequential code for multiple insertion	182
ON1E	Era One transmitter, 1 channel, 433.92 MHz	182
ON1EFM	Era One transmitter, 1 channel, 868.46 MHz	182
ON2CE	Era One transmitter, 2 channels, 433.92 MHz, with sequential code for multiple insertion	182
ON2E	Era One transmitter, 2 channels, 433.92 MHz	182
ON2EFM	Era One transmitter, 2 channels, 868.46 MHz	182
ON3EBD	Era One BD transmitter, 3 channels, bidirectional, 433.92 MHz	176
ON3ELR	Era One LR transmitter, 3 channels, bidirectional, with LoRa® technology, 433.92 MHz	177
ON4CE	Era One transmitter, 4 channels, 433.92 MHz, with sequential code for multiple insertion	182
ON4E	Era One transmitter, 4 channels, 433.92 MHz	182
ON4EFM	Era One transmitter, 4 channels, 868.46 MHz	182
ON9E	Era One transmitter, 9 channels, 433.92 MHz	182
ON9EFM	Era One transmitter, 9 channels, 868.46 MHz	182
ONELRKIT	KIT with LoRa® technology. Contains: 2 x ON3ELR, 1 x OXILR, 1 x OX2UBP	177
OTA11	Mechanical accessory, Kit for external unlocking with a metal cord	153
OTA12	Mechanical accessory, Kit for external unlocking with key ratchet	153
OTA2	Mechanical accessory, Motor support bracket (1250 mm long)	153
OTA3	Mechanical accessory, Motor support bracket (2000 mm long)	153
OTA9	Mechanical accessory, Motor support bracket (520 mm long)	153
OVA1	O-View Accessory, Clamp for fitting connectors RJ14	194

Code	Product line	Page
0VA2	0-View Accessory, Connectors RJ14, type 6/4, for flat 4-wire cable	194
OVA3	0-View Accessory, RJ14 splitters, type 6/4, for cascade connection	194
OVA4	0-View Accessory, Flat 4-wire cable for connection of devices	194
OVBT	O-View, Bluetooth module for O-View and software for PC, PDA or Smartphone	194
OVBTGSM	0-View, GSM module and software for PC, PDA or Smartphone	194
OVIEW	Unit for control, programming and diagnostics of devices equipped with BUS T4 connection	194
0X2	Prewired receiver 433.92 MHz, 2 channels, without built-in transmitter	188
0X2FM	Prewired receiver 868.46 MHz, 2 channels, without built-in transmitter	188
0X2T	Prewired receiver 433.92 MHz, 2 channels, with built-in transmitter	188
0X2TFM	Prewired receiver 868.46 MHz, 2 channels, with built-in transmitter	188
0X4T	Universal receiver 433.92 MHz, 4 channels, with built-in transmitter	188
OXI	Receiver with connector, 433.92 MHz, 4 channels, without built-in transmitter	188
OXIBD	Radio receiver with connector, 433.92 MHz, 4 channels, with built-in transmitter	176
OXIFM	Receiver with connector, 868.46 MHz, 4 channels, without built-in transmitter	188
OXILR	Radio receiver with connector, bidirectional, with LoRa® technology, 433.92 MHz, 4 channels, with built-in transmitter	177
OXIT	Receiver with connector, 868.46 MHz, 4 channels, with built-in transmitter	188
OXITFM	Prewired receiver 868.46 MHz, 4 channels, with built-in transmitter	188
PHW	Pair of wireless photocells with built-in photovoltaic panel	230
PHWA1	Pair of adapters for PHW on PPH1 posts	230
PLA10	Mechanical accessory, Vertical 12 V electric lock	21
PLA11	Mechanical accessory, Horizontal 12 V electric lock	21
PLA13	Mechanical accessory, Mechanical travel stops for closing and opening manoeuvres	45
PLA14	Mechanical accessory, Screw-adjustable rear bracket	23
PLA15	Mechanical accessory, Screw-adjustable front bracket	23

Alphabetical index

Product line	Page
Run, Motor for sliding gates up to 2500 kg, with control unit and electromechanical limit switch	111
Run, Motor for sliding gates up to 2500 kg, with control unit, inverter and electromechanical limit switch	111
Run, Motor for sliding gates up to 2500 kg, with control unit and inductive limit switch	111
Run HS, Hi-Speed motor for sliding gates up to 400 kg, with control unit and electromechanical limit switch	35
Bar system for bars up to 4 m, with steel case with protective cataphoresis treatment and paint finish	119
Bar system for bars up to 4 m, with stainless steel case	119
S-FAB, Motor for swing gates with leaves up to 2.3 m, underground installation	77
S-FAB, Kit for swing gates with a leaf length of up to 2.3 m, underground installation, bidirectional. Contains: 2 x SFAB2024, 2 x SFABB0X, 2 x 0N3BD, 1 x MC424L, 1 x 0XIBD, 1 x EPM, 1 x ELDC, 1 x TS	79
S-FAB, Motor for swing gates with leaves up to 2.3 m with encoder, underground installation	77
S-FAB, Kit for swing gates with a leaf length of up to 2.3 m, underground installation, BlueBUS, comp. with Opera, bidirectional. Contains: 2 x SFAB2124, 2 x SFABB0X, 2 x 0N3BD, 1 x MC824H, 1 x 0XIBD, 1 x EPMB, 1 x ELDC, 1 x TS	81
Fab accessory, Externally foundation box, with cataphoresis paint finish	77
S4BAR and WIDE accessory, Anchorage base with clamps	119
WIDE accessory, Anchorage base with clamps	133
Slight, Irreversible motor for sliding gates up to 400 kg with built-in control unit and absolute encoder	95
Slight Kit, Kit for sliding gates up to 400 kg with control unit and absolute encoder, built-in LED light, bidirectional. Contains: 1 x SLH400, 2 x ON3EBD, 1 x OXIBD, 1 x EPMB, 1 x ELDC, 1 x TS	97
Universal pre-wired receiver, up to 4 channels, with memory containing 256 codes - Flo coding	188
Spinbus, Motor for sectional doors and up-and-over garage doors, with built-in control unit, 800 N	147
Spinbus, Motor for sectional doors and up-and-over garage doors, with built-in control unit, 1000 N	147
Spinbus accessory, Spare control unit for SPIN10KCE and SPIN11KCE	151
Spinbus accessory, Quick-connect brackets for ceiling mounting	145
Spinbus accessory, Spare control unit for SPIN23KCE	149
Spinbus accessory, Spare control unit for SPIN30/SN6031	145
Spinbus accessory, Preassembled 3 m guide	147
	Run, Motor for sliding gates up to 2500 kg, with control unit and electromechanical limit switch Run, Motor for sliding gates up to 2500 kg, with control unit, inverter and electromechanical limit switch Run Motor for sliding gates up to 2500 kg, with control unit and inductive limit switch Run HS, Hi-Speed motor for sliding gates up to 400 kg, with control unit and electromechanical limit switch Bar system for bars up to 4 m, with stainless steel case S-FAB, Motor for swing gates with leaves up to 2.3 m, underground installation S-FAB, Kit for swing gates with a leaf length of up to 2.3 m, underground installation, bidirectional. Contains: 2 x SFAB2024, 2 x SFAB20X, 2 x ON3BD, 1 x MC424L, 1 x CXIBD, 1 x EPM, 1 x ELDC, 1 x TS S-FAB, Motor for swing gates with leaves up to 2.3 m with encoder, underground installation S-FAB, Kit for swing gates with a leaf length of up to 2.3 m, underground installation, BlueBUS, comp. with Opera, bidirectional. Contains: 2 x SFAB2124, 2 x SFAB20X, 2 x ON3BD, 1 x MC824H, 1 x OXIBD, 1 x EPMB, 1 x ELDC, 1 x TS Fab accessory, Externally foundation box, with cataphoresis paint finish S4BAR and WIDE accessory, Anchorage base with clamps WIDE accessory, Anchorage base with clamps Slight, Irreversible motor for sliding gates up to 400 kg with boilt-in control unit and absolute encoder Slight Kit, Kit for sliding gates up to 400 kg with control unit and absolute encoder, built-in LED light, bidirectional. Contains: 1 x SLH400, 2 x ON3EBD, 1 x OXIBD, 1 x EPMB, 1 x ELDC, 1 x TS Universal pre-wired receiver, up to 4 channels, with memory containing 256 codes - Flo coding Spinbus, Motor for sectional doors and up-and-over garage doors, with built-in control unit, 800 N Spinbus, Motor for sectional doors and up-and-over garage doors, with built-in control unit, 1000 N Spinbus accessory, Spare control unit for SPIN10KCE and SPIN11KCE Spinbus accessory, Spare control unit for SPIN23KCE

Code	Product line	Page
SNA30C	Spinbus accessory, Pre-mounted 3 m chain track	147
SNA31	Spinbus accessory, 1 m extension for guide SNA30	147
SNA31C	Spinbus accessory, 1 m extension for guide SNA30C	147
SNA4	Spinbus accessory, Spare control unit for SPIN40/SN6041	145
S02000	Soon, Motor for sectional door up to 5 m, with absolute encoder	157
SOA2	Soon accessory, Spare control unit SO2000	157
SPA11	Kit with additional ceiling fixing bracket for Spyrail	37
SPA2	Spinbus accessory, Kit for unlocking from the outside with cable	37
SPA5	Spinbus accessory, Oscillating arm sliding on bearings with optimised structure for projecting up-and-over doors	37
SPA6	Spinbus accessory, Large 585 mm long connecting arm	37
SPA7	Spinbus accessory, Kit of two additional fixing brackets	145
SPIN10KCE	Spinkit, For sectional doors up to $8.8~\text{m}^2$ and up-and-over doors up to $9.8~\text{m}^2$. Contains: 1 x SN6011, 1 x FL02RE, guide in three 1-metre long sections	151
SPIN11KCE	Spinkit, For sectional doors up to $8.8~\text{m}^2$ and up-and-over doors up to $9.8~\text{m}^2$. Contains: 1 x SN6011, 1 x FL02RE, pre-mounted 3 m guide	151
SPIN20BDKCE	Spinbuskit, For sectional doors up to 10.5 m^2 and up-and-over doors up to 11.8 m^2 , bidirectional. Compatible with Solemyo and Opera. Contains: $1 \times \text{SN6021}$, $1 \times \text{ON3EBD}$, guide in three 1-metre long sections	149
SPIN22BDKCE	Spinbuskit, For sectional doors up to 10.5 m^2 and up-and-over doors up to 11.8 m^2 , bidirectional. Compatible with Solemyo and Opera. Contains: $1 \times \text{SN6021}$, $1 \times \text{ON3EBD}$, guide in one 3 -metre section + one 1 -metre section	149
SPIN23BDKCE	Spinbuskit, For sectional doors up to 10.5 m^2 and up-and-over doors up to 11.8 m^2 , bidirectional. Compatible with Solemyo and Opera. Contains: $1 \times \text{SN6021}$, $1 \times \text{SN6021}$, $1 \times \text{SN6021}$, and $1 \times \text{SN6021}$, are solved as $1 \times \text{SN6021}$.	149
SPIN30	Spinbus, For sectional doors up to 12.5 m² and up-and-over doors up to 11.8 m², 800 N	145
SPIN40	Spinbus, For sectional doors up to 12.5 m² and up-and-over doors up to 11.8 m², 1000 N	145
SPY550KCE	Spykit 550, For sectional doors up to 9 $\rm m^2$ and up-and-over doors up to 10.5 $\rm m^2$, 550 N. Contains: 1 x SPY550, 1 x SPYB0X, 1 x FL02RE	141
SPY650BDKCE	Spykit 650, For sectional doors up to 10.5 m² and up-and-over doors up to 11.5 m², 650 N, bidirectional. Contains: 1 x SPY650, 1 x SPYB0XHS, 1 x OXIBD, 1 x ON3EBD	143
SPY650HSBDKCE	Spykit 650 HS BD, For sectional doors up to 10.5 m ² and up-and-over doors up to 11.5 m ² , 650 N, bidirectional. Contains: 1 x SPY650HS, 1 x SPYBOXHS, 1 x OXIBD, 1 x ON3EBD	37
SPY800BDKCE	Spykit 800, For sectional doors up to 12.5 m² and up-and-over doors up to 14 m², 800 N, bidirectional. Contains: 1 x SPY800, 1 x SPYB0XHS, 1 x OXIBD, 1 x ON3EBD	143
SPYLIGHT	LED light module accessory for SPYRAIL	37
SPYRAIL081	Spy accessory, 0.8 m extension with assembly accessories (to add to the SPYRAIL321 or SPYRAIL162 rails)	37

SYP

TCE

TCF

TCK

Alphabetical index

Code	Product line	Page
TT2D	Control unit for installations for 230 Vac lighting systems, with receiver and switching module	203
TT2L	Control unit for installations for 230 Vac lighting systems, with receiver	203
TT2N	Miniaturized control unit for a 230 Vac motor, with radio receiver	201
TT2Z	Radio receiver and control unit for dry contact controlled motors, four-wire motors and lights	202
TTDMS	Recessed control unit with built-in radio receiver for electrical loads up to 250 W, on/off and dimmer functions	204
TTN3724HS	Titan HS, non-reversible Hi-Speed motor, 24 Vdc, with magnetic encoder, for swing gates with leafs of up to 3.7 m or 450 kg	25
TTN3724RHS	Titan HS, reversible Hi-Speed motor, 24 Vdc, with magnetic encoder, for swing gates with leafs of up to 3.7 m or 450 kg	25
TTN6024HS	Titan HS, non-reversible Hi-Speed motor, 24 Vdc, with magnetic encoder, for swing gates with leaves of up to 6 m or 450 kg	25
TTN6024RHS	Titan HS, reversible Hi-Speed motor, 24 Vdc, with magnetic encoder, for swing gates with leaves of up to 6 m or 450 kg	25
TTPCI	BusT4 – PC interface	238
TTX4	Recessed transmitter, 4 channels, with mains power	200
TTXB4	Recessed transmitter, 4 channels, with long battery life power	200
TUB4000	Irreversible gear motor for sliding gates weighing up to 4000 kg, electromechanical limit switch, 400 Vac, with built-in D-PRO 500 control unit	112
TW1	Regulation thermostat with trimmer	237
WA10	Bars accessory, Red adhesive reflector strips	119
WA11	Bars accessory, Adjustable stand for bars	119
WA12	Bars accessory, Mobile stand for bars	123
WA13	Bars accessory, Aluminium rack (2 m) for WA1, WA21, WA22	123
WALKY1024BDKCE	Walky, Kit for swing gates with a leaf length of up to 1.8 m, bidirectional. Contains: 1 x WL1024C, 2 x ON3EBD, 1 x OXIBD, 1 x TS	63
WALKY2024BDKCE	Walky, Kit for swing gates with a leaf length of up to 1.8 m, bidirectional. Contains: 1 x WL1024C + 1 x WL1024, 2 x ON3EBD, 1 x OXIBD, 1 x EPMB, 1 x WLT, 1 x TS	65
WAX	Ondo, Table holder for Nice Way, white plastic + Ice Blue rubber	187
WCF	Go, Mini cover for NiceWay, fern green	187
WCG	Go, Mini cover for NiceWay, graphite	187
WCI	Go, Mini cover for NiceWay, Ice Blue	187

Code	Product line	Page
wco	Go, Mini cover for NiceWay, orange	187
WG3524HS	Wingo HS, Hi-Speed motor for swing gates with leaves up to 3 m, with magnetic encoder, mechanical stop on opening and closing	23
WIA10	Wide accessory, Pivot joint	132
WIA11	Wide accessory, Joint for bar for Wide M	132
WIA20	Wide accessory, Spare control unit	131
WIDEL	Wide, Electromechanical road barrier system for bars up to 7 m, with painted galvanised steel case	131
WIDELI	Wide, Electromechanical road barrier system for bars up to 7 m, with stainless steel case	131
WIDEM	Wide, Electromechanical road barrier system for bars up to 4 m, with painted galvanised steel case	131
WIDEMI	Wide, Electromechanical road barrier system for bars up to 4 m, with stainless steel case	131
WIDES	Wide, Electromechanical road barrier system for bars up to 4 m, with painted galvanised steel case	131
WIDESI	Wide, Electromechanical road barrier system for bars up to 4 m, with stainless steel case	131
WINGO4024BDKCE	Wingo, Kit for swing gates with a leaf length of up to 2 m, 24 Vdc, surface mounted, bidirectional. Contains: 1 x WG4024, 2 x ON3EBD, 1 x MC424L, 1 x OXIBD, 1 x EPM, 1 x ELDC, 1 x TS	55
WINGO4BDKCE	Kit for automating swing gates with a leaf length of up to 2 m, surface mounted, bidirectional. Contains: 1 x WG4000, 2 x ON3EBD, 1 x MC800, 1 x OXIBD, 1 x EPM, 1 x ELAC, 1 x TS	53
WING05024BDKCE	Wingo, Kit for swing gates with a leaf length of up to 3.5 m, 24 Vdc, surface mounted, bidirectional. Contains: 1 x WG5024, 2 x ON3EBD, 1 x MC424L, 1 x OXIBD, 1 x EPM, 1 x ELDC, 1 x TS	59
WING05BDKCE	Wingo, Kit for swing gates with a leaf length of up to 3.5 m, surface mounted, with MC800, bidirectional. Contains: 1 x WG5000, 2 x ON3EBD, 1 x MC800, 1 x OXIBD, 1 x EPM, 1 x ELAC, 1 x TS	57
WLA1	Walky accessory, Spare control unit for WL1024C	63
WLT	Wallyght, Multi-function Led indicator	227
WM001C	Niceway, Single channel module to control 1 automation system	185
WM001G	Niceway, Module to control 1 Open-Stop-Close automation system	185
WM002G	Niceway, Module to control 2 Open-Stop-Close automation systems	185
WM003C	Niceway, Three channel module to control 3 automation systems	185
WM003C1G	Niceway, Module to control 3 Step-by-Step and 1 Open-Stop-Close automation systems	185
WM003G	Niceway, Module to control 3 Open-Stop-Close automation systems	185
WM004G	Niceway, Module to control 4 Open-Stop-Close automation systems and sun sensor activation command	185

Code	Product line	Page
WM006G	Niceway, Module to control 6 Open-Stop-Close automation systems	185
WM009C	Niceway, Nine channel module to control 9 Step-by-Step automation systems	185
WM080G	Niceway, Module to control 80 Open-Stop-Close automation systems and sun sensor activation command	185
WM240C	Niceway, Module to control 240 Step-by-Step automation systems	185
WRA	Opla, Rectangular wall plate, aluminium	186
WRB	Opla, Rectangular wall plate, black	186
WRG	Opla, Rectangular wall plate, graphite	186
WRS	Opla, Rectangular wall plate, seawater	186
WRT	Opla, Rectangular wall plate, neutral transparent	186
WRW	Opla, Rectangular wall plate, white	186
WSA	Opla, Squared wall plate, aluminium	186
WSB	Opla, Squared wall plate, black	186
WSG	Opla, Squared wall plate, graphite	186
WSS	Opla, Squared wall plate, seawater	186
WST	Opla, Squared wall plate, neutral transparent	186
WSW	Opla, Squared wall plate, white	186
www	Ondo, Magnetic wall support for Ondo	187
XBA10	Bars accessory, Pivoting connection for bars up to 4 m	122
XBA11	Joint for bars XBA15 and XBA14 (from 1950 mm to 2400 mm)	122
XBA13	Bars accessory, Rubber impact protection strip	119
XBA14	Bars accessory, White paint-finished aluminium bar 69x92x4150 mm	123
XBA15	Bars accessory, White paint-finished aluminium bar 69x92x3150 mm	122
XBA16	Bars accessory, Anchorage base with clamps	122
XBA17	Bars accessory, Anchorage base with clamps	126

Code	Product line	Page
XBA18	Bars accessory, Indicator lights for click fixture on upper or lower side of bar. Lenght 8 m	123
XBA19	Bars accessory, White paint-finished aluminium bar 45x58x4000 mm	119
XBA20	Spare control unit for S4BAR	119
XBA4	Bars accessory, Indicator lights for click fixture on upper or lower side of bar	119
XBA5	Bars accessory, White paint-finished aluminium bar 69x92x5150 mm	123
XBA6	Bars accessory, Indicator lights for click fixture on upper or lower side of bar. Length 6 m	123
XBA7	Bars accessory, Integrable flashing light	119
XBA8	Bars accessory, Integrable traffic light	122
XBA9	Bars accessory, Expansion joint	123



We make even the smallest of gestures extraordinary.

Nice, a world without barriers.

Automation and control systems for gates, garage doors, blinds, awnings and rolling shutters and alarm systems for all types of space, from private homes to large public buildings.

www.niceforyou.com

Nice SpA Oderzo, TV, Italy





Nice cares for the environment. Using natural paper it avoids excessive use of raw materials and forest exploitation. Waste is reduced, energy is saved and climate quality is improved.